

U.S Pollution Analysis

Carbon Monoxide(CO)

Ozone(O3)

Sulphur Dioxide(SO2)

Nitrogen Dioxide(NO2)

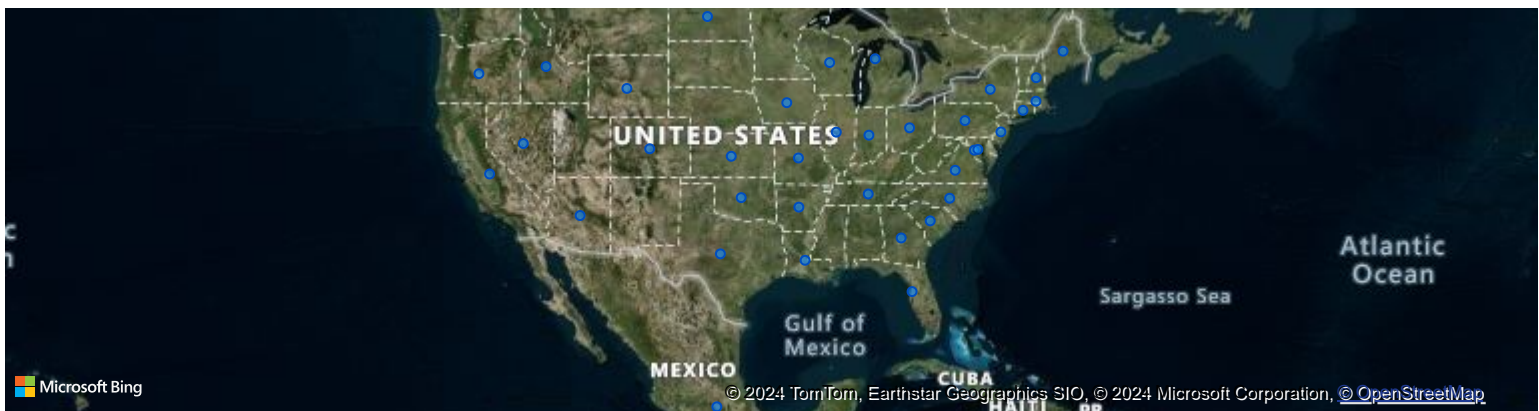
City

- ☐ Select all
- ☐ Alexandria
- ☐ Altoona
- ☐ Annandale
- ☐ Arden-Arcade
- ☐ Athens
- ☐ Baton Rouge
- ☐ Beaver Falls
- ☐ Beltsville
- ☐ Benicia
- ☐ Berkeley
- ☐ Bethel Island
- ☐ Boston
- ☐ Bristol
- ☐ Burbank

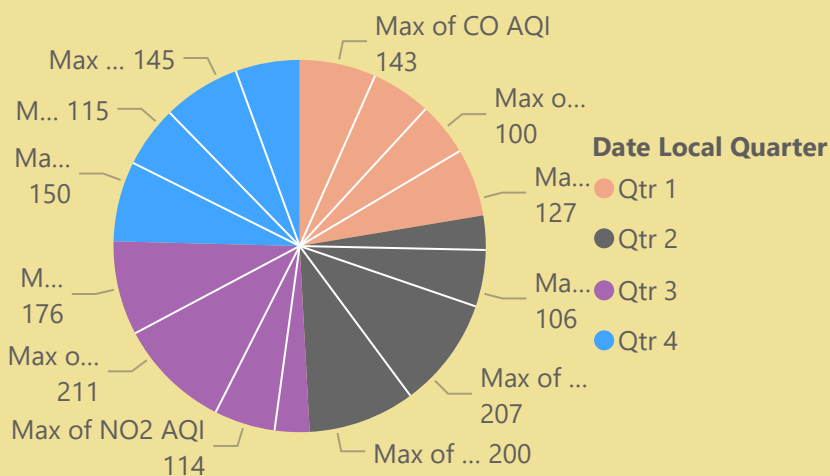
County Code County

133	York
209	Wyandotte
129	Westmoreland
163	Wayne
31	Washoe
125	Washington
41	Uinta
143	Tulsa
25	Suffolk
103	Suffolk
101	Steuben
510	St. Louis City
95	Solano
163	Scott
87	Santa Cruz
85	Santa Clara
83	Santa Barbara

State



Quarter-wise bifurcation of pollutants



County

All

State

All

01-01-2006

31-12-2010

1st maximum hou...

23

1st maximum val...

16.50

City with highest...

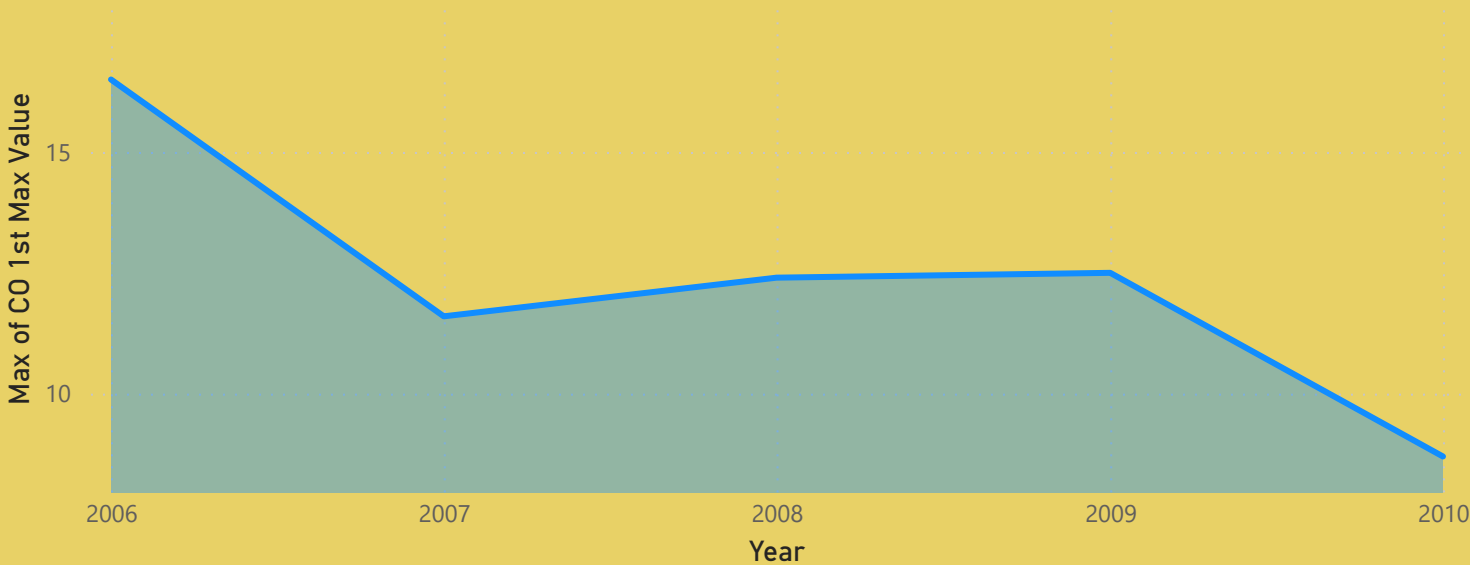
Mexicali

Parts per
million
CO units

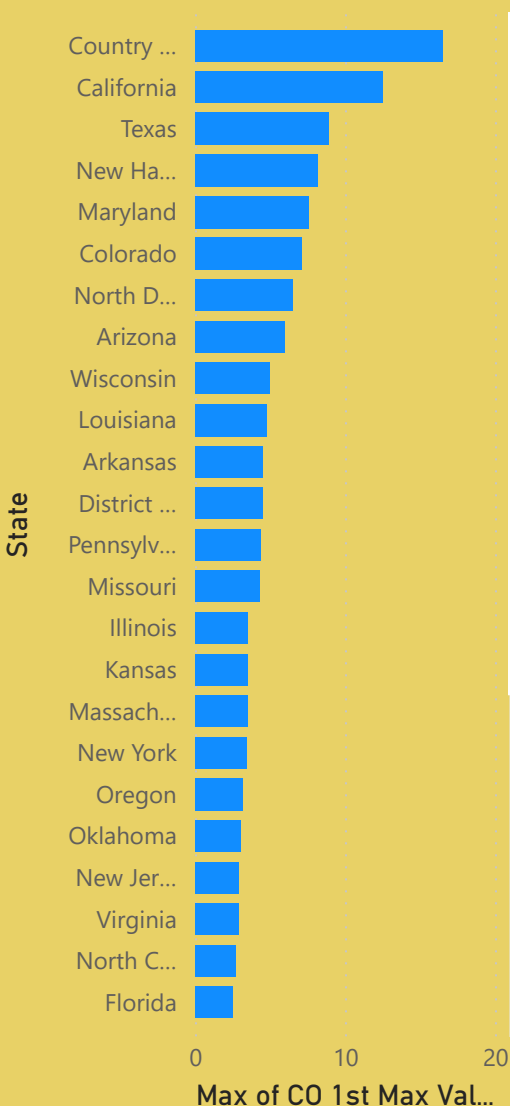
Top state with max CO

State	Max of CO AQI
Country Of Mexico	150
Total	150

Max of CO 1st Max Value by Year



Max of CO 1st Max Value by State



State Code	CO AQI
4	0
5	0
6	0
8	0
9	0
11	0
12	0
13	0
16	0
17	0
18	0
19	0
20	0
22	0
23	0

Total

01-01-2006 31-12-2010



First Max hour...

23

Max value of O3

0.14

First City

Mexicali

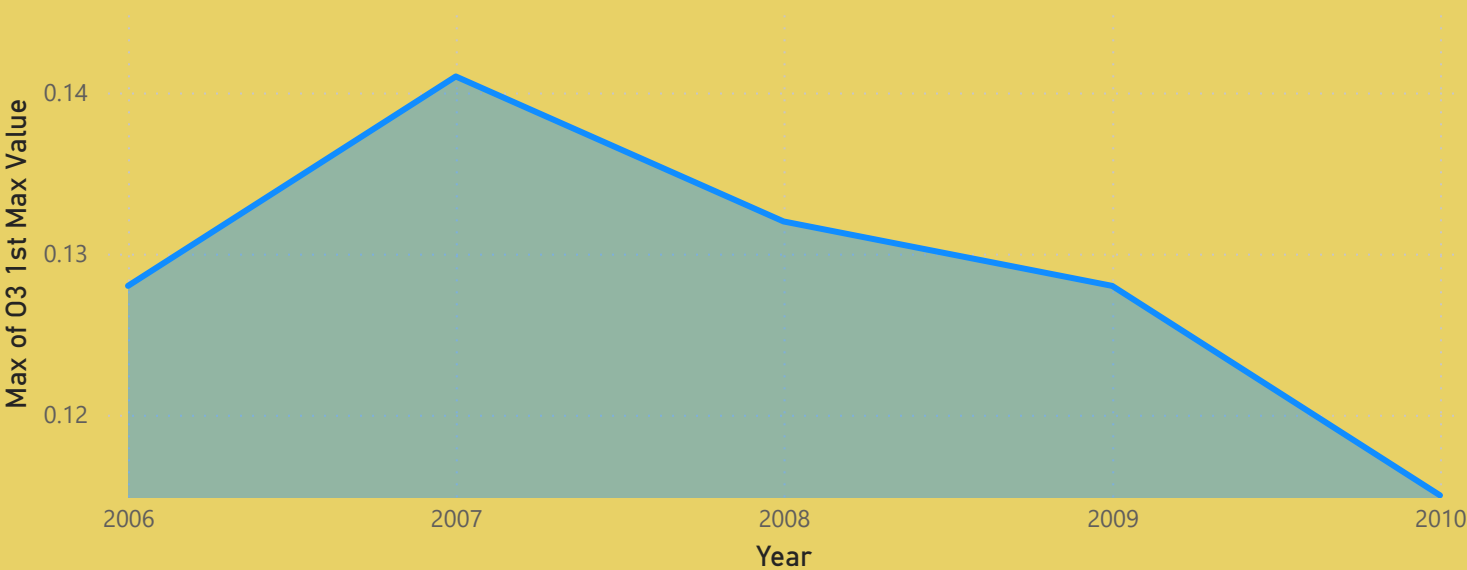
Top state with max O3

State	Max of O3 AQI
Country Of Mexico	211
Total	211

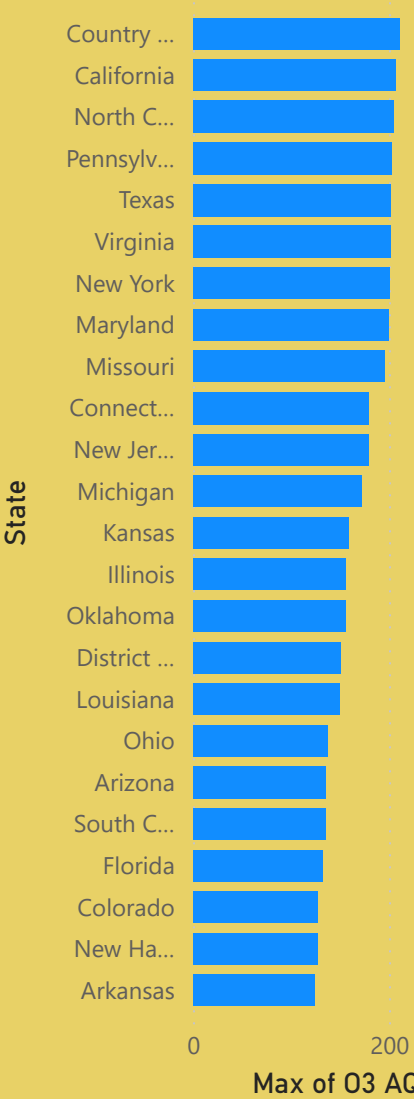
Parts per
million

O3 Units

Max of O3 1st Max Value by Year




Max of O3 AQI by State



State Code	O3 AQI
4	1
4	2
4	3
4	4
4	5
4	6
4	7
4	8
4	9
4	10
4	11
4	12
4	13
4	14
4	15

Total

01-01-2006 31-12-2010





Max of SO2 1st M...

23

Max of SO2 1st M...

48.00

First City

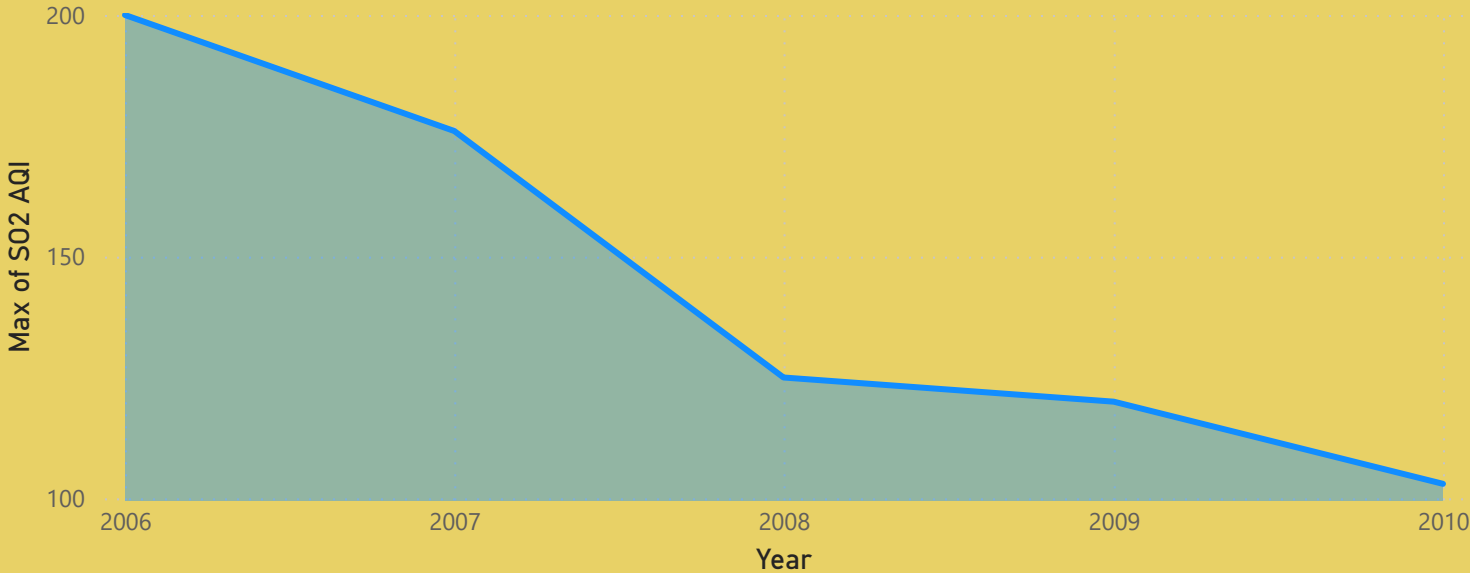
Mexicali

Top state with max SO2

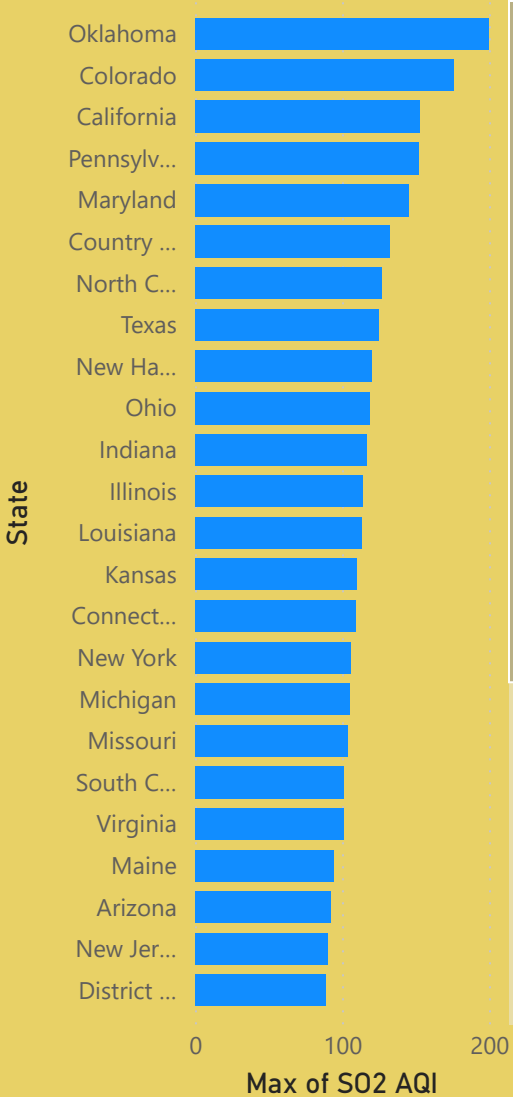
State	Max of SO2 AQI
Oklahoma	200
Total	200

Parts per
billion
SO2 units

Max of SO2 AQI by Year



Max of SO2 AQI by State



State Code	SO2 AQI
4	0
4	1
4	3
4	4
4	6
4	7
4	9
4	10
4	11
4	13
4	14
4	16
4	17
4	19
4	20

Total

01-01-2006



31-12-2010



Max of NO2 1st...

23

Max of NO2 1st...

176

First City

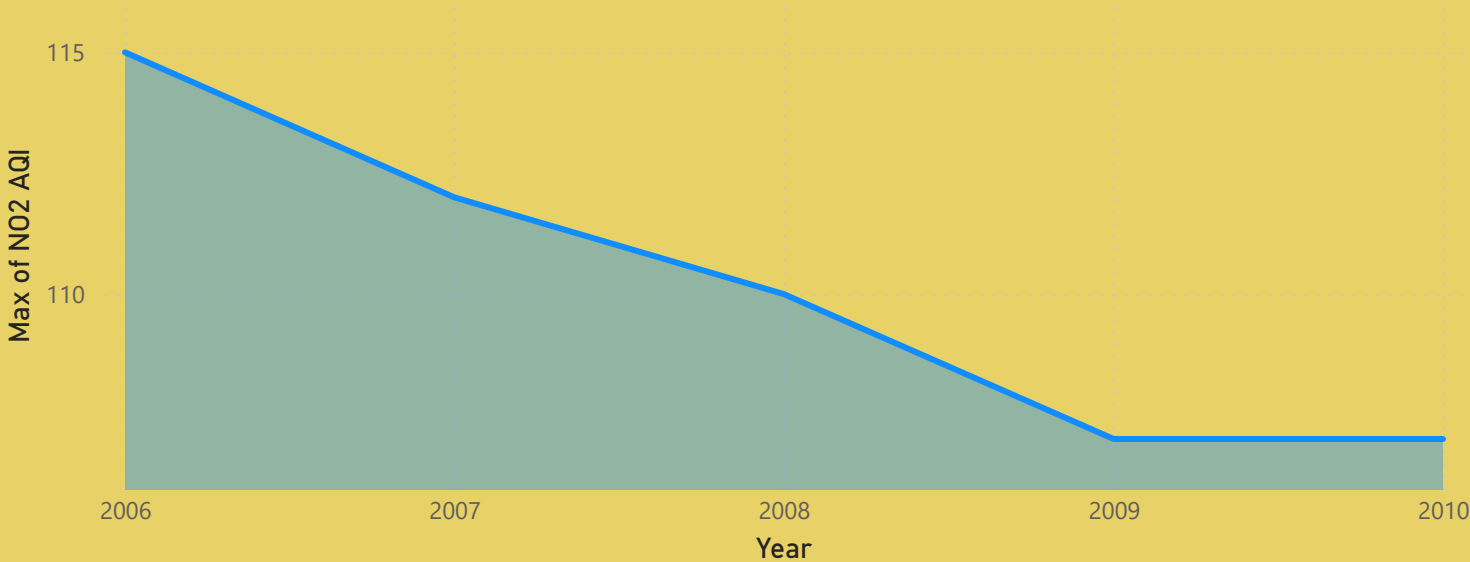
Tijuana

Top state with max NO2

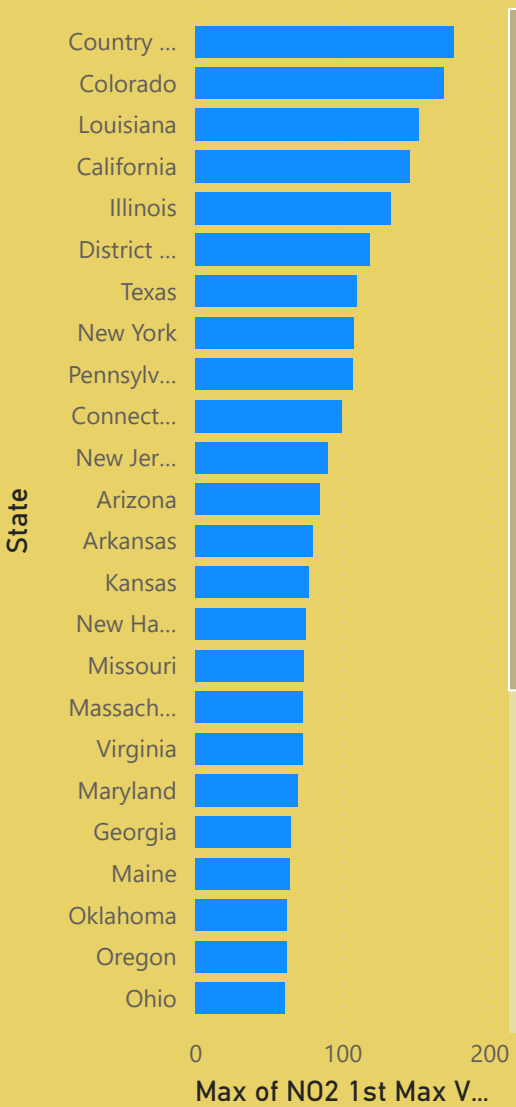
State	Max of NO2 AQI
Country Of Mexico	115
Total	115

Parts per
billion
NO2 Units

Max of NO2 AQI by Year



Max of NO2 1st Max Value by State



State Code	Max of NO2 AQI
4	84
5	79
6	110
8	114
9	100
11	104
12	55
13	63
16	52
17	107
18	57
19	51
20	76
22	111
23	62
Total	115

