

BANK LOAN REPORT | SUMMARY



Summary

Overview

Details

State

All

Grade

All

Purpose

All

Total Loan Applications

38.6K

MTD

4.3K

MoM

6.9%

Total Funded Amount

\$435.8M

MTD

\$54.0M

MoM

13.0%

Total Amount Received

\$473.1M

MTD

\$58.1M

MoM

15.8%

Avg Interest Rate

12.0%

MTD

12.4%

MoM

3.5%

Avg DTI

13.3%

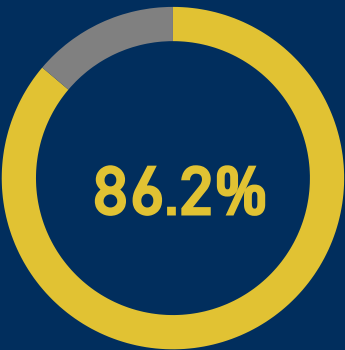
MTD

13.7%

MoM

2.7%

GOOD LOAN ISSUED



Good Loan Applications

33K

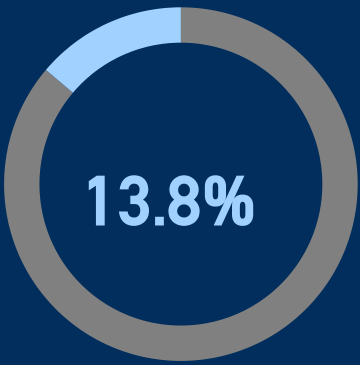
Good Loan Funded Amount

\$370.2M

Bad Loan Received Amount

\$37.3M

BAD LOAN ISSUED



Bad Loan Applications

5K

Bad Loan Funded Amount

\$65.5M

Bad Loan Received Amount

\$37.3M

LOAN STATUS

Loan Status	Total Loan Applications	Total Funded Amount	Total Amount Received	MTD Funded Amount	MTD Total Amount Received	Avg Interest Rate	Avg DTI
Current	1098	\$1,88,66,500	\$2,41,99,914	\$39,46,625	\$49,34,318	15.10%	14.72%
Charged Off	5333	\$6,55,32,225	\$3,72,84,763	\$87,32,775	\$53,24,211	13.88%	14.00%
Fully Paid	32145	\$35,13,58,350	\$41,15,86,256	\$4,13,02,025	\$4,78,15,851	11.64%	13.17%
Grand Total	38576	\$43,57,57,075	\$47,30,70,933	\$5,39,81,425	\$5,80,74,380	12.05%	13.33%



Summary

Overview

Details

Select Measure

Total Funded A... ▾

State

All ▾

Grade

All ▾

Good vs Bad Loan

All ▾

BANK LOAN REPORT | OVERVIEW

Total Loan Applications

38.6K

MTD

MoM

4.3K

6.9%

Total Funded Amount

\$435.8M

MTD

MoM

\$54.0M

13.0%

Total Amount Received

\$473.1M

MTD

MoM

\$58.1M

15.8%

Avg Interest Rate

12.0%

MTD

MoM

12.4%

3.5%

Avg DTI

13.3%

MTD

MoM

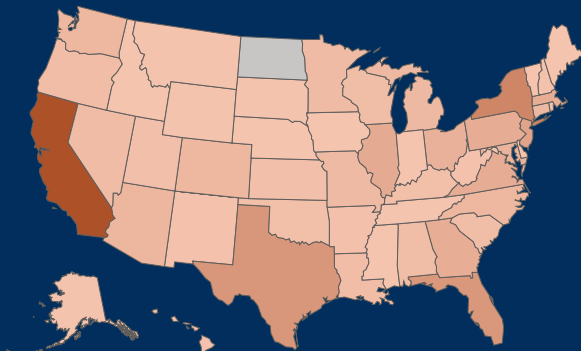
13.7%

2.7%

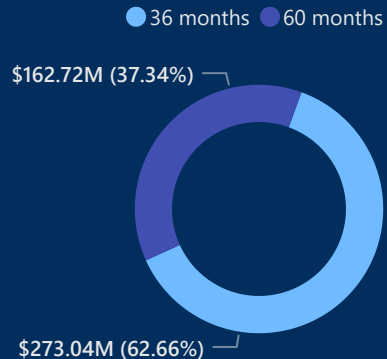
Total Funded Amount by Month



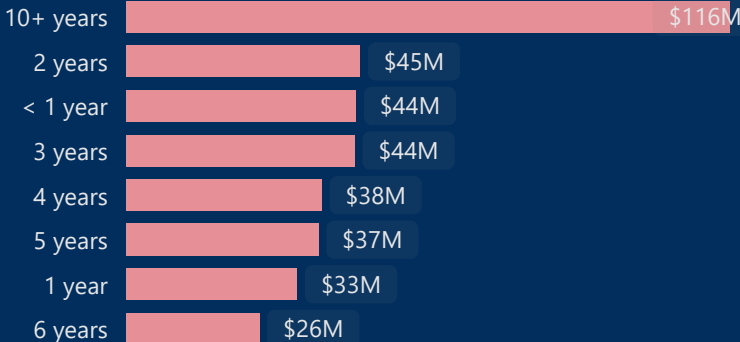
Total Funded Amount by State



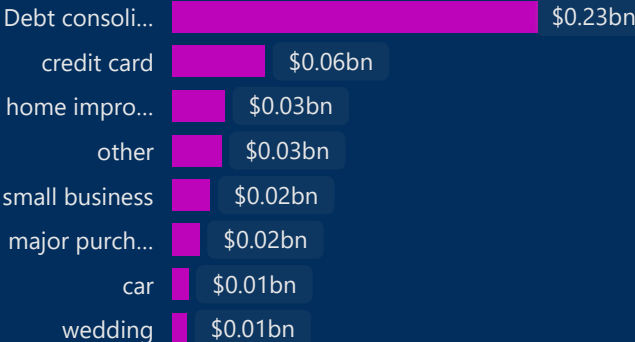
Total Funded Amount by Term




Total Funded Amount by Employee Length



Total Funded Amount by Purpose



Total Funded Amount by Home Ownership



BANK LOAN REPORT | DETAILS



Total Loan Applications

38.6K

MTD

MoM

4.3K

6.9%

Total Funded Amount

\$435.8M

MTD

MoM

\$54.0M

13.0%

Total Amount Received

\$473.1M

MTD

MoM

\$58.1M

15.8%

Avg Interest Rate

12.0%

MTD

MoM

12.4%

3.5%

Avg DTI

13.3%

MTD

MoM

13.7%

2.7%

Summary

Overview

Details

State

All



Grade

All



Good vs Bad Loan

All



ID	Purpose	Home Ownership	Grade	Sub Grade	Issue Date	Funded Amount	Int Rate	Installment	Amount Received
54734	Debt consolidation	RENT	B	B4	09 August 2021	\$25,000	0.12	829.10	\$29,330
55742	credit card	RENT	B	B5	08 May 2021	\$7,000	0.11	228.22	\$8,216
57245	Debt consolidation	OWN	C	C2	10 March 2021	\$1,200	0.13	40.50	\$1,458
57416	Debt consolidation	RENT	C	C3	09 November 2021	\$10,800	0.14	366.86	\$13,208
58915	Debt consolidation	RENT	B	B3	08 April 2021	\$7,500	0.10	162.34	\$5,844
59006	credit card	MORTGAGE	C	C5	09 September 2021	\$3,000	0.14	102.92	\$3,705
61390	credit card	MORTGAGE	A	A5	10 February 2021	\$4,000	0.08	125.13	\$4,452
61419	Debt consolidation	RENT	D	D2	10 February 2021	\$5,600	0.15	194.02	\$6,475
62102	Debt consolidation	RENT	B	B1	10 April 2021	\$3,200	0.10	103.08	\$3,414
65426	car	MORTGAGE	B	B1	09 August 2021	\$4,000	0.11	131.22	\$2,755
65640	home improvement	MORTGAGE	C	C2	08 May 2021	\$5,000	0.11	87.19	\$3,154
66431	Debt consolidation	RENT	B	B5	09 February 2021	\$2,525	0.12	84.12	\$3,028
66749	Debt consolidation	MORTGAGE	C	C4	08 December 2021	\$10,625	0.13	360.43	\$12,975
66943	Debt consolidation	RENT	B	B4	10 August 2021	\$2,800	0.11	61.57	\$3,144
66964	Debt consolidation	MORTGAGE	D	D3	08 June 2021	\$7,500	0.13	253.58	\$9,129
67503	Debt consolidation	MORTGAGE	A	A4	09 October 2021	\$10,000	0.09	316.11	\$11,280
68163	small business	MORTGAGE	A	A3	10 February 2021	\$3,000	0.07	92.82	\$3,342
68381	Debt consolidation	RENT	A	A5	08 March 2021	\$6,625	0.09	209.54	\$7,542
68615	credit card	MORTGAGE	C	C1	08 May 2021	\$10,000	0.11	333.33	\$11,500