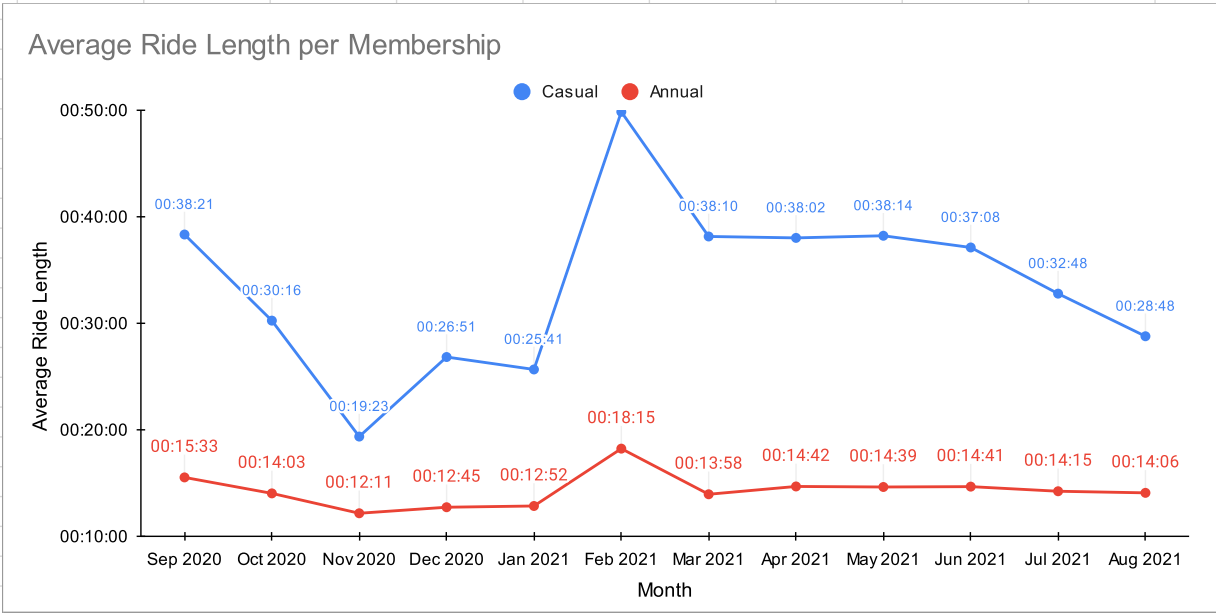


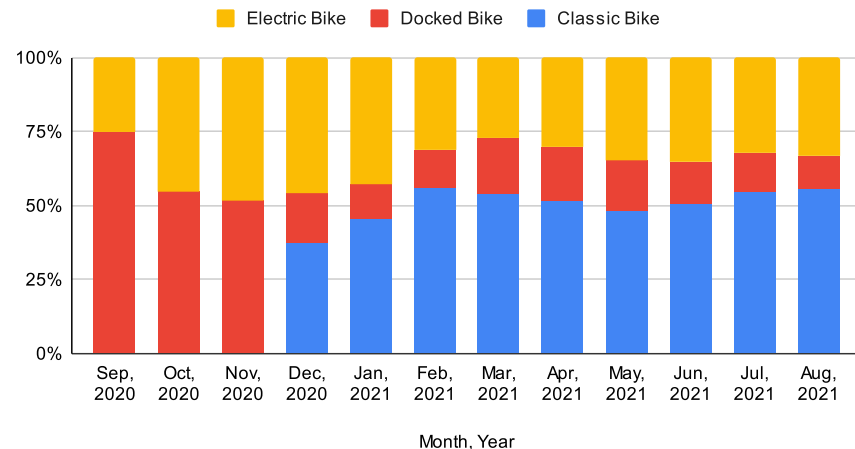
Average of Ride Length													
Type of Membership\ Month, Year	Sep 2020	Oct 2020	Nov 2020	Dec 2020	Jan 2021	Feb 2021	Mar 2021	Apr 2021	May 2021	Jun 2021	Jul 2021	Aug 2021	Grand Total
Casual	00:38:21	00:30:16	00:19:23	00:26:51	00:25:41	00:49:52	00:38:10	00:38:02	00:38:14	00:37:08	00:32:48	00:28:48	00:33:38
Annual	00:15:33	00:14:03	00:12:11	00:12:45	00:12:52	00:18:15	00:13:58	00:14:42	00:14:39	00:14:41	00:14:15	00:14:06	00:14:20
Grand Total	00:26:57	00:22:10	00:15:47	00:19:48	00:19:17	00:34:04	00:26:04	00:26:22	00:26:27	00:25:55	00:23:32	00:21:27	00:23:59



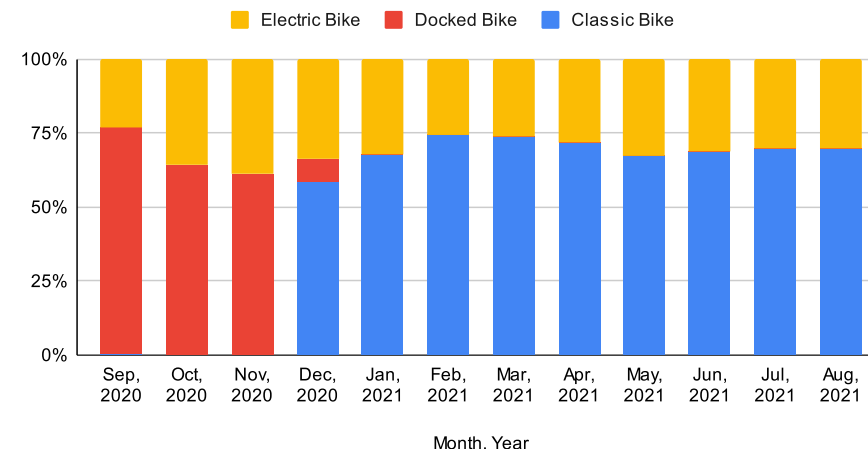
Month, Year	Casual			
	Classic Bike	Docked Bike	Electric Bike	Grand Total
Sep, 2020	0	171142	56942	228084
Oct, 2020	0	79395	65099	144494
Nov, 2020	0	45052	42058	87110
Dec, 2020	11317	4938	13735	29990
Jan, 2021	8259	2105	7753	18117
Feb, 2021	5651	1265	3113	10029
Mar, 2021	45525	15657	22842	84024
Apr, 2021	70766	24713	41091	136570
May, 2021	123927	43351	89575	256853
Jun, 2021	188201	51715	130681	370597
Jul, 2021	241425	57697	142819	441941
Aug, 2021	229936	45064	137551	412551
Grand Total	925007	542094	753259	2220360

Month, Year	Annual			
	Classic Bike	Docked Bike	Electric Bike	Grand Total
Sep, 2020	0	231281	69378	300659
Oct, 2020	0	155137	87012	242149
Nov, 2020	0	102938	65067	168005
Dec, 2020	59293	7800	34035	101128
Jan, 2021	53438	1	25272	78711
Feb, 2021	28976	0	10019	38995
Mar, 2021	107002	0	37443	144445
Apr, 2021	143813	0	56748	200561
May, 2021	185075	0	89556	274631
Jun, 2021	246716	0	112114	358830
Jul, 2021	265347	0	114898	380245
Aug, 2021	272973	0	118600	391573
Grand Total	1362633	497157	820142	2679932

Percentage of Rides for Different Bike types(Casual)



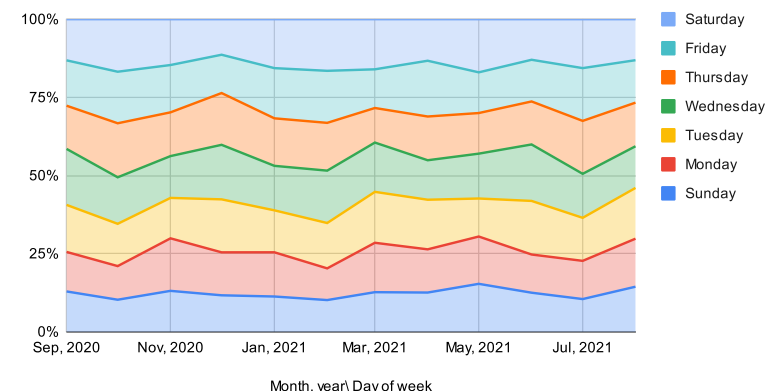
Percentage of Rides for Different Bike types(Annual)



Annual Members								
Month, year\ Day of week	Sunday	Monday	Tuesday	Wednesday	Thursday	Friday	Saturday	Grand Total
Sep, 2020	38760	38018	45238	53856	41576	43635	39576	300659
Oct, 2020	24804	26054	32764	36040	41866	39934	40687	242149
Nov, 2020	21975	28235	21730	22482	23518	25438	24627	168005
Dec, 2020	11791	13901	17146	17646	16753	12397	11494	101128
Jan, 2021	8872	11135	10569	11207	11966	12643	12319	78711
Feb, 2021	3951	3955	5659	6535	5962	6493	6440	38995
Mar, 2021	18284	22830	23536	22782	15977	17878	23158	144445
Apr, 2021	25149	27727	31841	25332	28074	35786	26652	200561
May, 2021	42088	41572	33412	39423	35682	35771	46683	274631
Jun, 2021	44816	43855	61531	64831	49366	47860	46571	358830
Jul, 2021	39736	46490	52368	53525	64411	64203	59512	380245
Aug, 2021	56410	60159	63599	52209	54667	53189	51340	391573
Grand Total	336636	363931	399393	405868	389818	395227	389059	2679932

Casual Members								
Month, year\ Day of week	Sunday	Monday	Tuesday	Wednesday	Thursday	Friday	Saturday	Grand Total
Sep, 2020	43873	27297	22331	29359	23536	32548	49140	228084
Oct, 2020	21450	10222	14298	16581	19647	23696	38600	144494
Nov, 2020	15629	10758	8202	8329	10238	13261	20693	87110
Dec, 2020	5115	3541	3976	4612	4716	3458	4572	29990
Jan, 2021	2864	2088	1882	2094	2348	2838	4003	18117
Feb, 2021	1382	576	994	1114	1036	1471	3456	10029
Mar, 2021	17340	11989	10461	8881	5488	7776	22089	84024
Apr, 2021	25192	16026	20374	11977	12346	22928	27727	136570
May, 2021	62141	34408	18586	23159	22845	30422	65292	256853
Jun, 2021	68912	35070	48065	48664	41408	52765	75713	370597
Jul, 2021	69722	48305	45387	46535	56829	71953	103210	441941
Aug, 2021	86314	49820	47296	40017	46972	58459	83673	412551
Grand Total	419934	250100	241852	241322	247409	321575	498168	2220360

Sunday, Monday, Tuesday, Wednesday, Thursday...



Annual Riders Day-wise Breakdown

