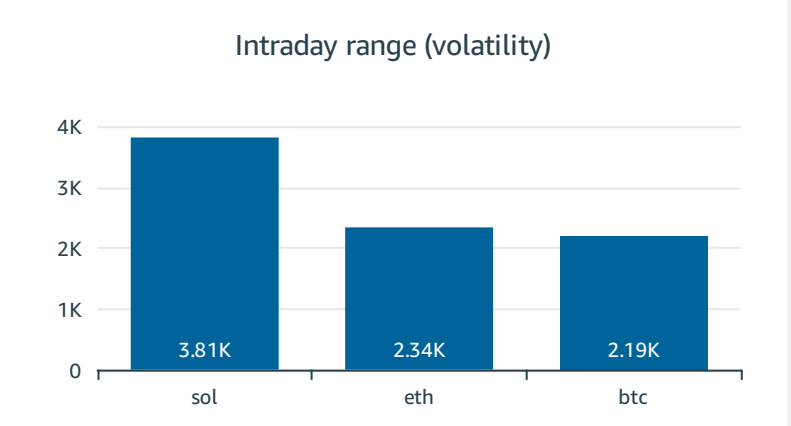
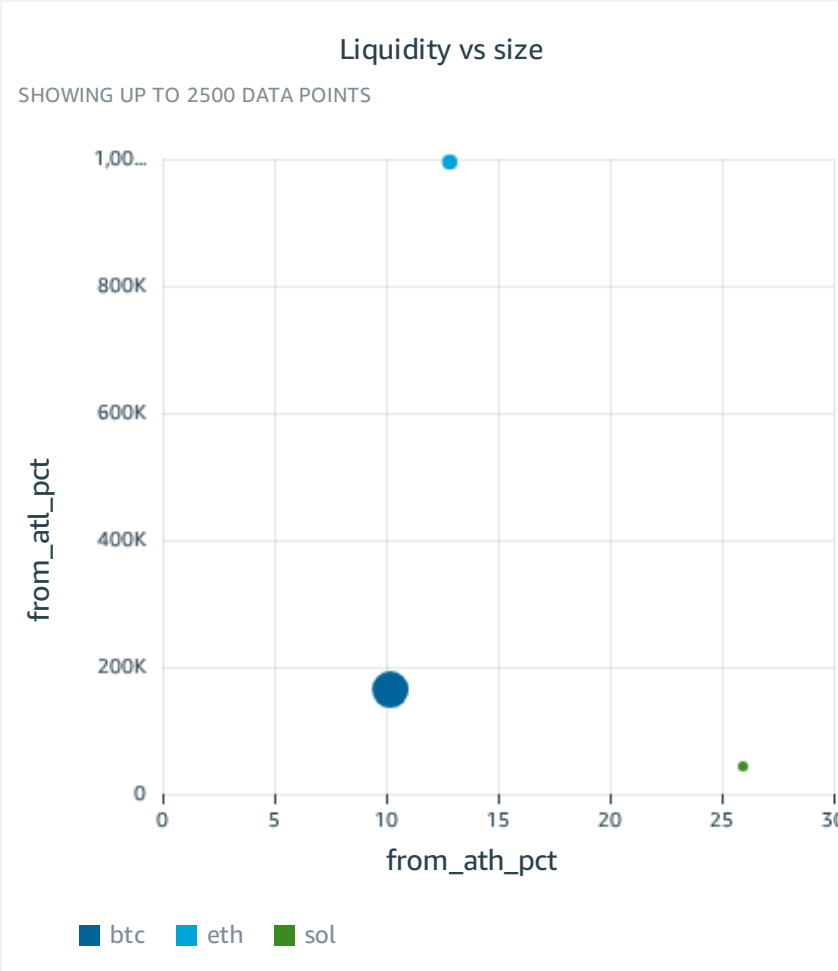
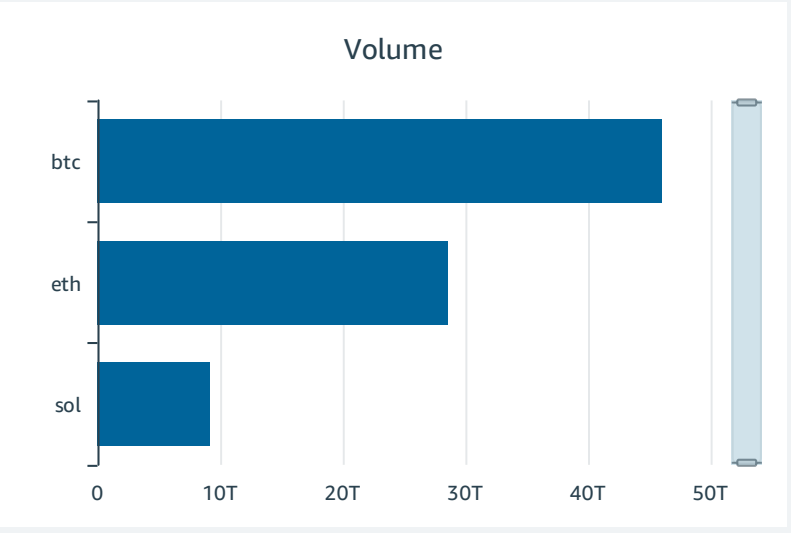
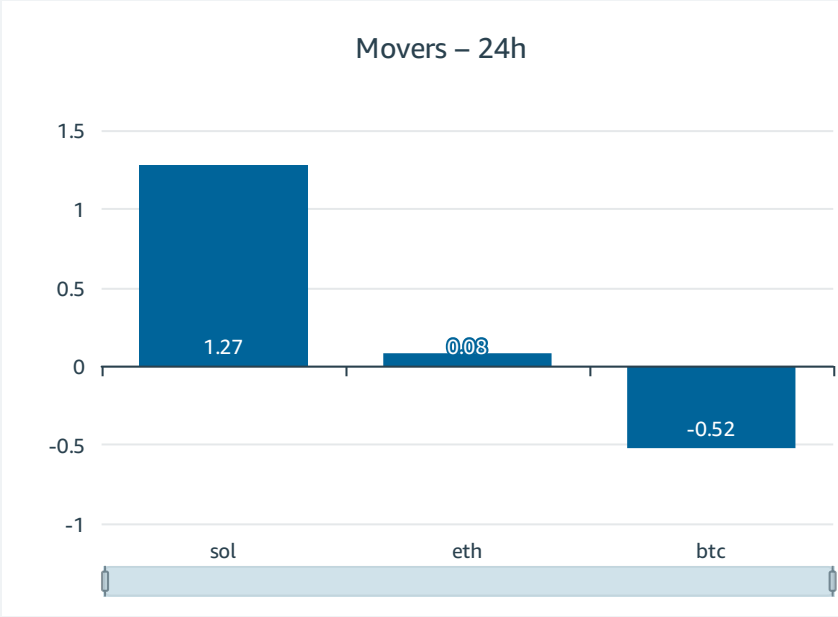
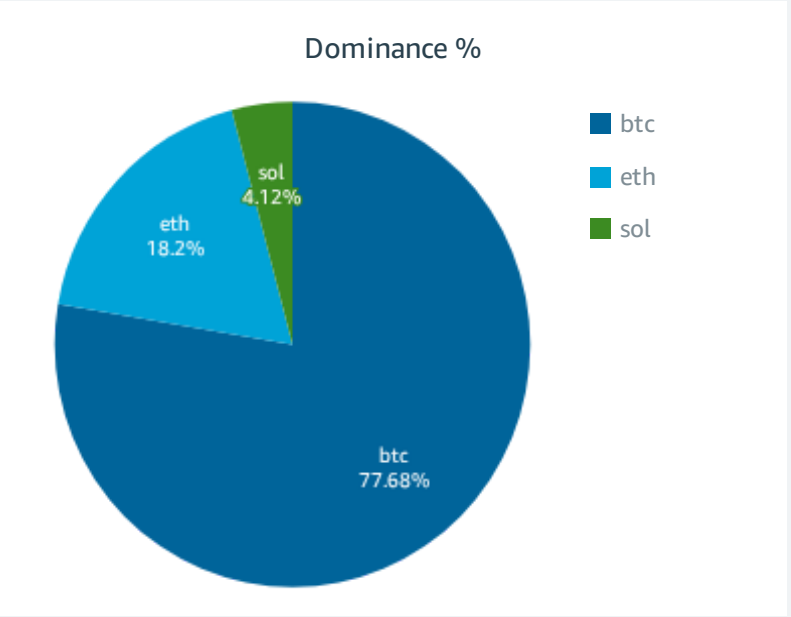


Current Price	Price change percentage	Volume
38,668.79\$	0.28%	27,550,548,023.37



Latest Snapshot						
symbol	market_cap	price	volume	total_supply	last_updated	ath_change_percentage
sol	117,845,247,299	217.33	9,086,256,845	609,326,272.11	Sep 9, 2025	-26.06
sol	117,845,247,299	217.44	9,093,712,586	609,326,272.11	Sep 9, 2025	-26.06
sol	117,845,247,299	217.38	9,082,434,404	609,326,272.11	Sep 9, 2025	-26.06
sol	117,793,740,792	217.33	9,090,282,881	609,326,272.11	Sep 10, 2025	-26.06
sol	117,793,740,792	217.26	9,086,213,524	609,326,272.11	Sep 9, 2025	-26.06
sol	117,793,740,792	217.27	9,085,657,044	609,326,272.11	Sep 9, 2025	-26.06
sol	117,793,740,792	217.25	9,087,505,947	609,326,272.11	Sep 10, 2025	-26.06
sol	117,788,604,485	216.79	9,092,893,486	609,326,272.11	Sep 10, 2025	-25.9
sol	117,788,604,485	217.32	8,905,983,676	609,326,272.11	Sep 10, 2025	-25.9
sol	117,788,604,485	216.85	9,095,376,546	609,326,272.11	Sep 10, 2025	-25.9
sol	117,788,604,485	216.93	9,054,840,585	609,326,272.11	Sep 10, 2025	-25.9
sol	117,788,604,485	216.96	9,111,745,184	609,326,272.11	Sep 10, 2025	-25.9
sol	117,788,604,485	216.97	9,110,739,303	609,326,272.11	Sep 10, 2025	-25.9
sol	117,788,604,485	216.97	9,110,848,978	609,326,272.11	Sep 10, 2025	-25.9
sol	117,788,604,485	217.09	9,120,051,392	609,326,272.11	Sep 10, 2025	-25.9
sol	117,788,604,485	217.13	9,121,551,472	609,326,272.11	Sep 10, 2025	-25.9
sol	117,788,604,485	217.18	9,068,675,160	609,326,272.11	Sep 10, 2025	-25.9
sol	117,788,604,485	217.31	8,910,203,312	609,326,272.11	Sep 10, 2025	-25.9

