

12K

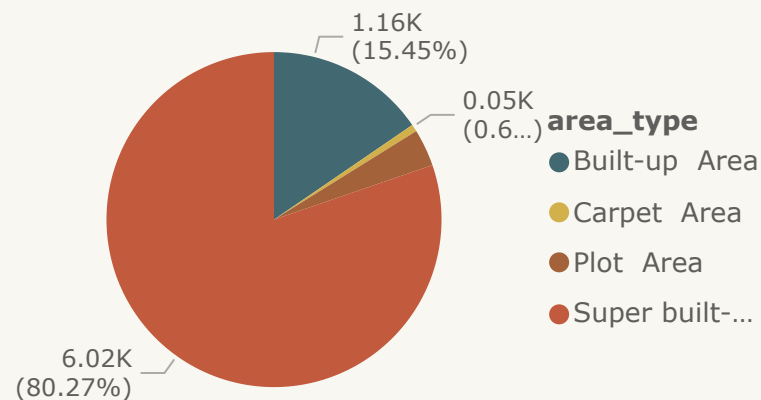
Sum of balcony

18K

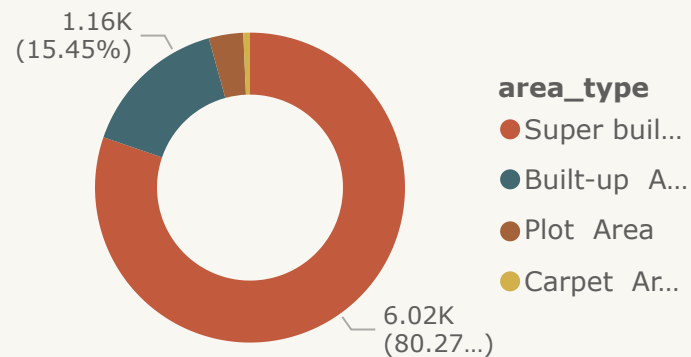
Sum of bath

Real estate Beglore_House data

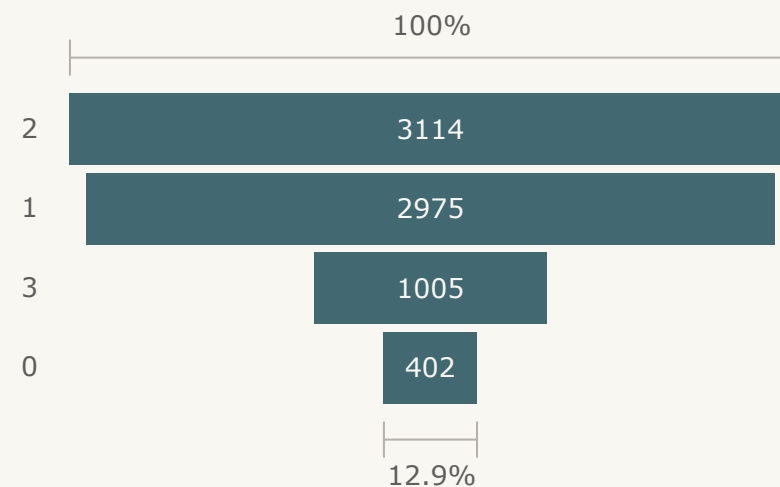
Count of total_sqft by area_type



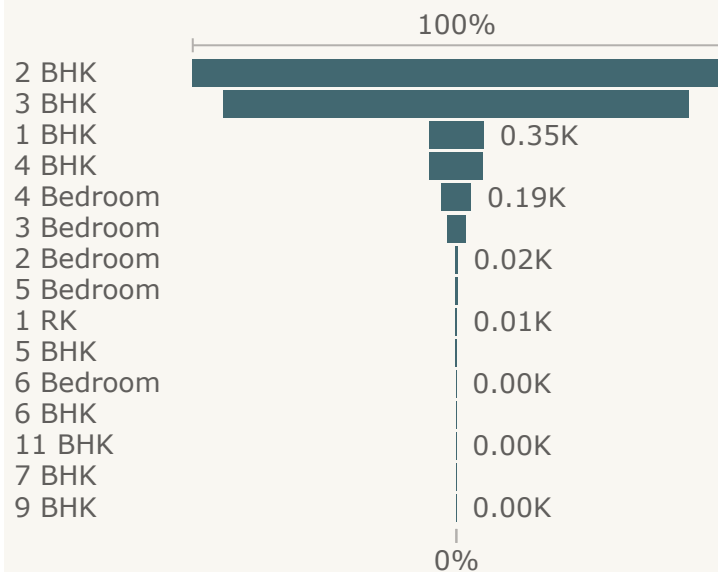
Count of availability by area_type



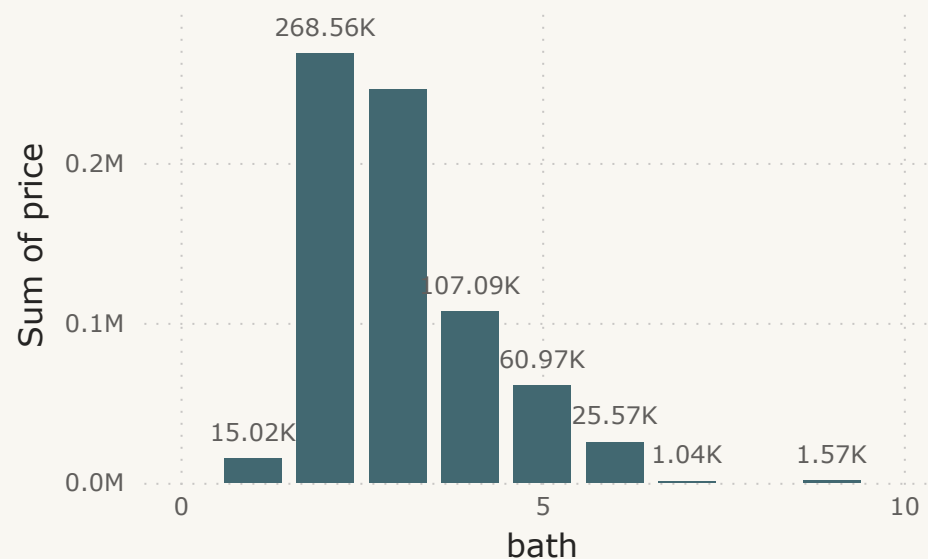
Count of size by balcony



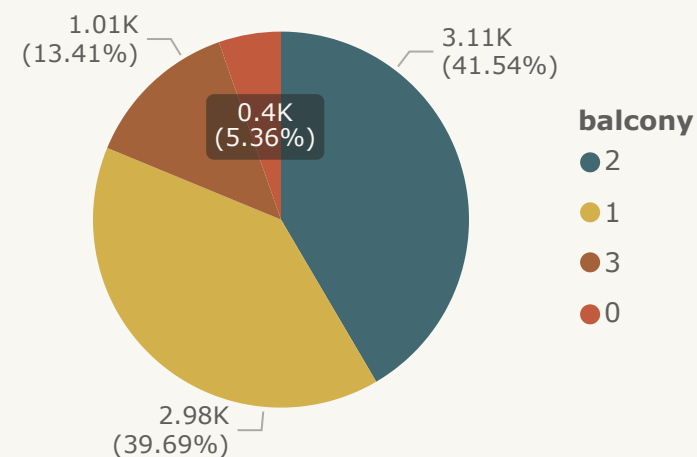
Count of total_sqft by size



Sum of price by bath



Count of size by balcony



Real estate Beglore_House data

4

COUNT_OF_BALCONY_TYPES

8

COUNT_OF_BATH_TYPES

15

COUNT_OF_FLAT_TYPES

634

COUNT_OF_LOCATIONS

7496

COUNT_OF_FLATS

2589

COUNT_OF_SOCIETIES

At 6,017, Super built-up Area had the highest Count of size and was 11,471.15% higher than Carpet Area, which had the lowest Count of size at 52.

Super built-up Area had the highest Count of size at 6,017, followed by Built-up Area, Plot Area, and Carpet Area.

Super built-up Area accounted for 80.27% of Count of size.

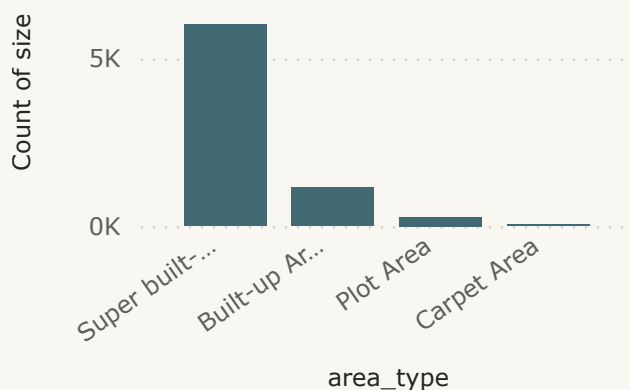
Across all 4 area_type, Count of size ranged from 52 to 6,017.

At 518, 2 BHK had the highest Count of area_type and was 51,700.00% higher than 2 Bedroom, which had the lowest Count of area_type at 1.

2 BHK accounted for 40.47% of Count of area_type.

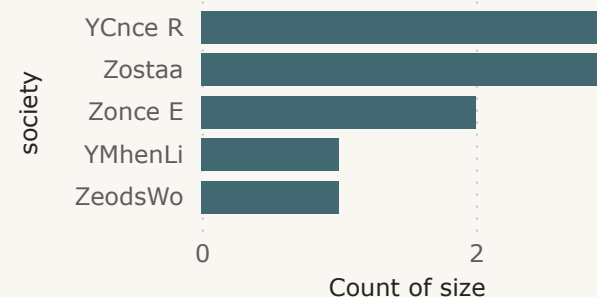
Across all 8 size, Count of area_type ranged from 1 to 518.

Count of size by area_type



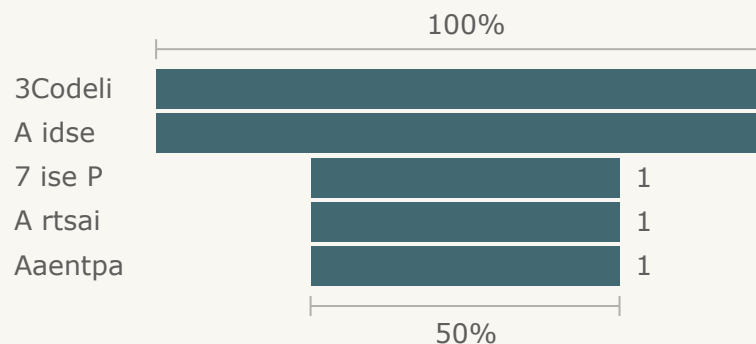
TOP-5 SOCITIES WICH HAS MOST OF THE FLATS

Count of size and First size by society




BOTTOM-5 SOCIETIES WICH HAS FLATS

Count of size and First size by society



Count of society and First area_type by area_type



At 6,017, Super built-up Area had the highest Count of society and was 11,471.15% higher than Carpet Area, which had the lowest Count of society at 52.

Super built-up Area had the highest Count of society at 6,017, followed by Built-up Area, Plot Area, and Carpet Area.

Super built-up Area accounted for 80.27% of Count of society.

Across all 4 area_type, Count of society ranged from 52 to 6,017.