

Credit Card Transaction

Week_Start_Date

All

Q4

Q3

Q2

Q1

Revenue

55M



Total Interest_Earned

7.84M



Total_Trans_Amt

45M



Max Trans_Amt

18K



F

739M

M

739M

Silver

Blue

Gold

Platinum

Card_Category	Sum of Total_Trans_Amt	Sum of Revenue	Sum of Interest_Earned
---------------	------------------------	----------------	------------------------

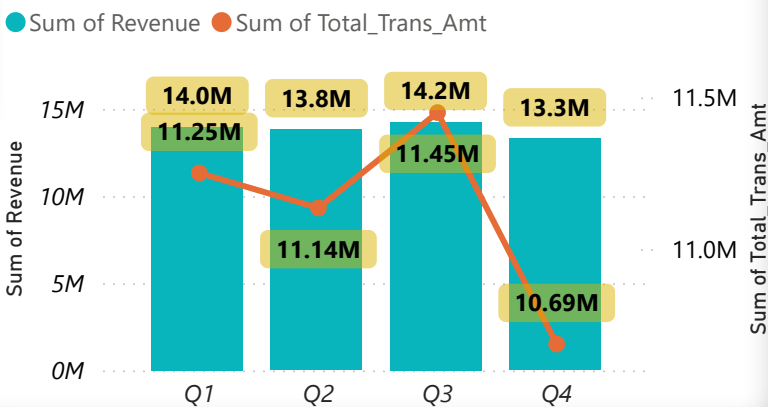
Blue	36957875	4,61,39,397.74	64,95,887.74
------	----------	----------------	--------------

Gold	2024078	24,54,072.16	3,73,784.16
------	---------	--------------	-------------

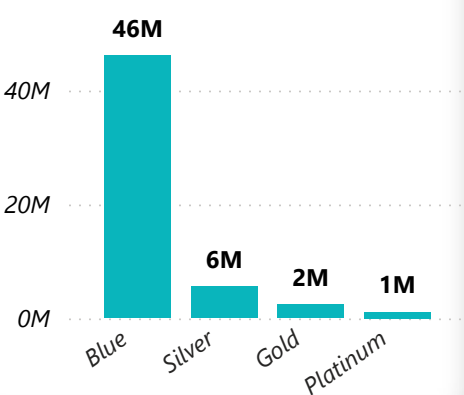
Platinum	953314	11,35,608.05	1,61,629.05
----------	--------	--------------	-------------

Silver	4586746	55,86,332.28	8,12,081.28
--------	---------	--------------	-------------

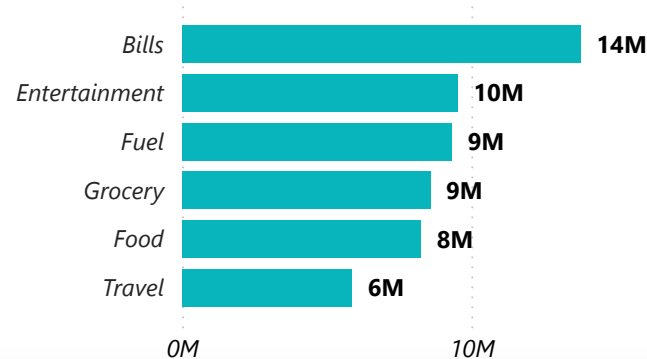
QTR Revenue and Total_Trans_Amt Count



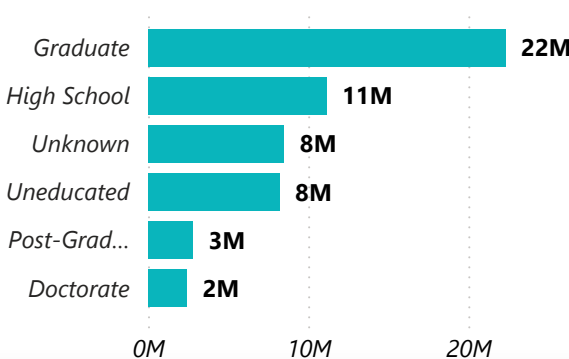
Revenue by Card_Category



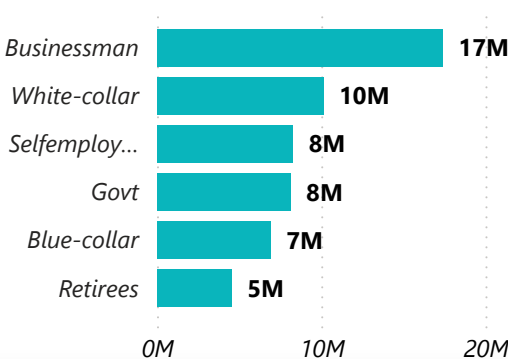
Revenue by Exp Type



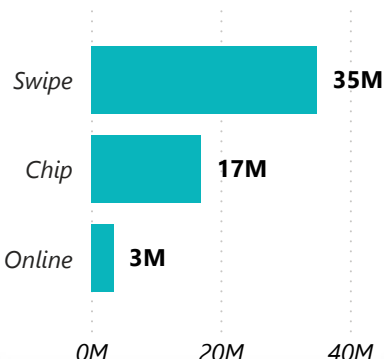
Revenue by Education_Level



Revenue by Customer_Job



Sum of Revenue by Use Chip



Credit Card Customer Report

Week_Start_Date

All

Q4

Q3

Q2

Q1

Revenue

55M



Total Interest_Earned

7.84M



M

30M

F

25M

Silver

Blue

Gold

Platinum

Income

576M



Satisfaction_Score

3.19



Exp Type

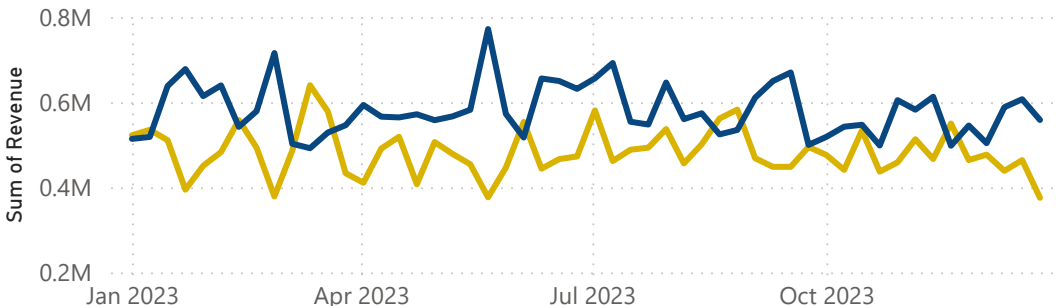
All

Chip

Online

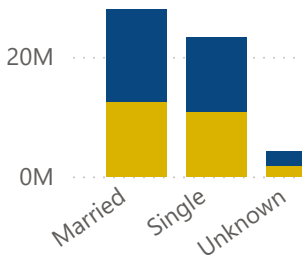
Swipe

Sum of Revenue by Year, Quarter, Month, Day and Gender

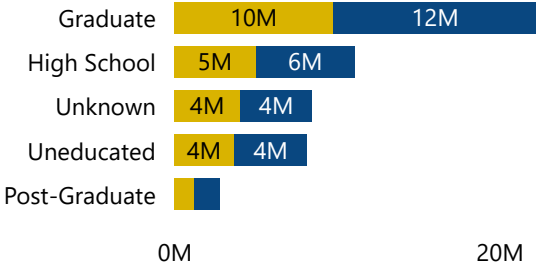


Customer_Job	Sum of Revenue	Sum of Income	Sum of Interest_Earned
Blue-collar	69,04,278.57	72262158	9,52,800.57
Businessman	1,73,87,832.31	186959919	25,39,390.31
Govt	81,11,701.37	88773989	11,60,016.37
Retirees	45,35,184.24	48675030	6,30,359.24
Selfemployeed	82,61,757.81	75313288	11,19,741.81
White-collar	1,01,14,655.93	103930055	14,41,073.93

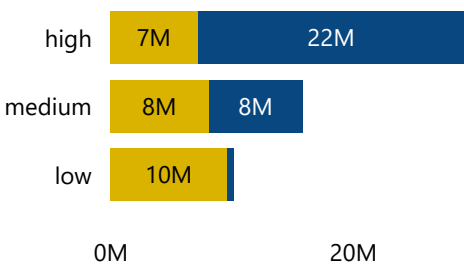
Revenue by M_Status



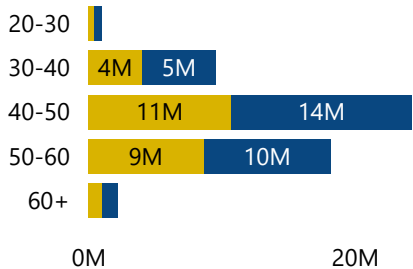
Revenue by Education_Level



Revenue by Income_Group



Revenue by Age_Group



Top 5 State

