

Product Category

Drink

Food

Channel

Distributor

Online

Retail

Quarter

Qtr 1

Qtr 2

Qtr 3

Qtr 4

# Food and Beverage Sale Analysis Dashboard



Total Revenue  
17.91M

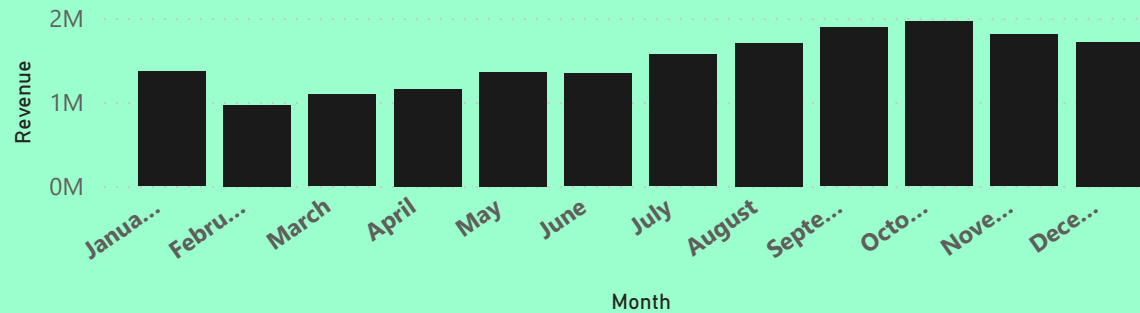


ATP  
340.73



Total Orders  
53K

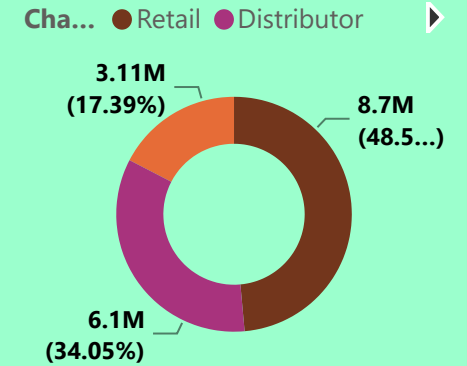
Revenue by Month



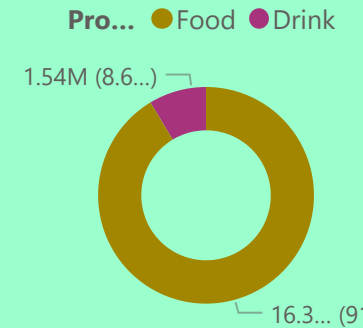
Revenue and orders by Quarter



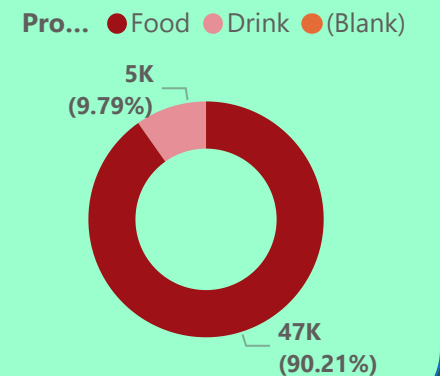
Revenue by Channel



Revenue by ProductCategory




orders by ProductCategory



Salesperson	orders	ATP	Revenue
Carla Ferreira	9570	491.89	47,07,402.55
Estevan Souza	1455	240.48	3,49,897.22
Felipe Goncalves	6285	266.72	16,76,337.10
Gustavo Barros	2497	265.99	6,64,172.30
Gustavo Gomes	6790	360.40	24,47,136.24
Isabella Sousa	1772	491.14	8,70,301.84
Julia Silva	2973	219.33	6,52,072.53
Julieta Gomes	99	263.17	26,053.51
Julio Lima	10022	329.42	33,01,482.32
Kaua Araujo	2429	338.17	8,21,424.61
Leonardo Cardoso	5901	272.45	16,07,711.70
Mateus Costa	2767	283.79	7,85,240.57
Total	52560	340.74	1,79,09,232.49

Revenue by Salesperson



orders by Salesperson



Revenue by ProductGroup

