



GLOBAL SUPERSTORE DASHBOARD

TOTAL ORDERS

51K

TOTAL SALES

12.64M

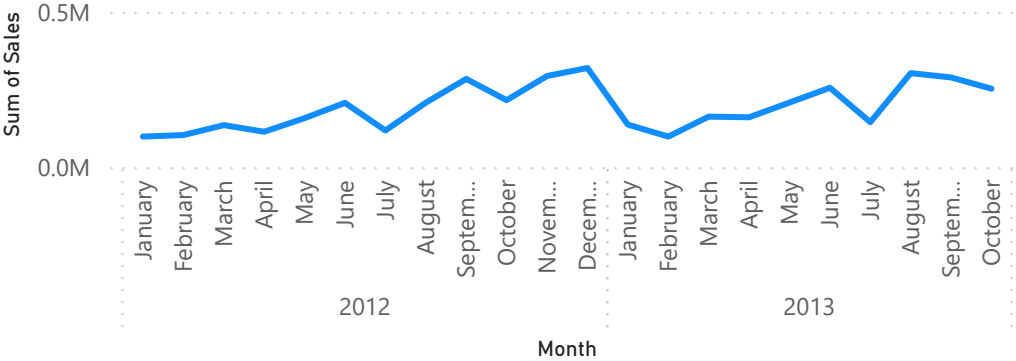
TOTAL REVENUE

1.47M

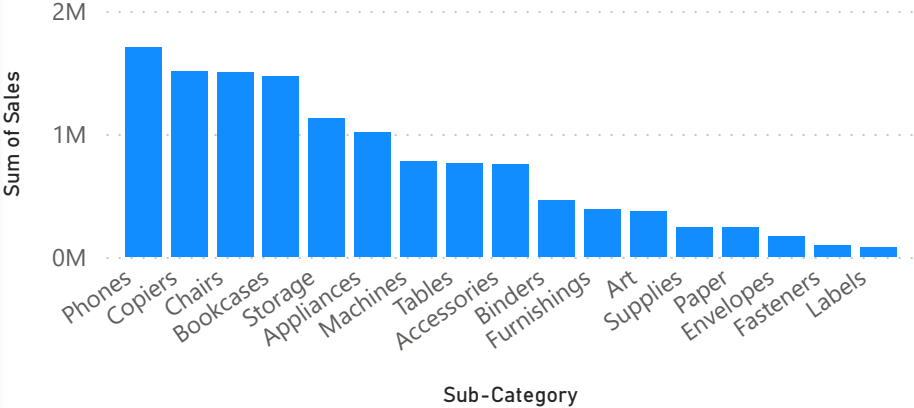
TOTAL RETURNED

1079

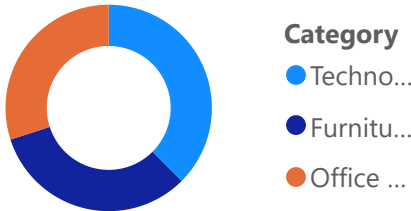
Sales History



Accessories



Accessories



Country	Sum of Sales	Sum of Profit	Sum of Shipping Cost
Afghanistan	21,673.32	5,460.30	2,300.23
Albania	3,888.12	709.32	700.57
Algeria	36,091.59	9,106.50	3,744.41
Angola	25,554.00	6,494.97	2,430.40
Argentina	57,511.78	18,693.80	6,426.36
Armenia	156.75	69.09	13.50
Australia	25,235.85	103,907.43	100,505.02
Austria	92,539.05	24,341.70	9,710.23
Total	12,642,501.91	1,467,457.29	1,358,085.70

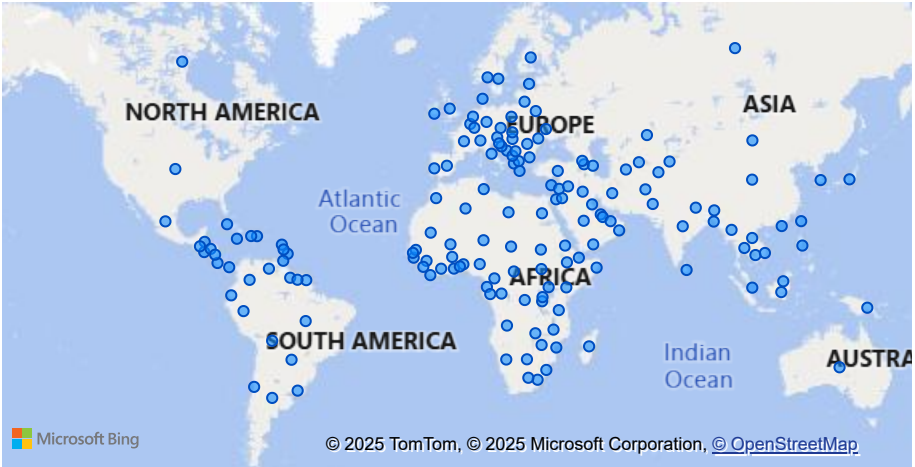
YEARS

2012

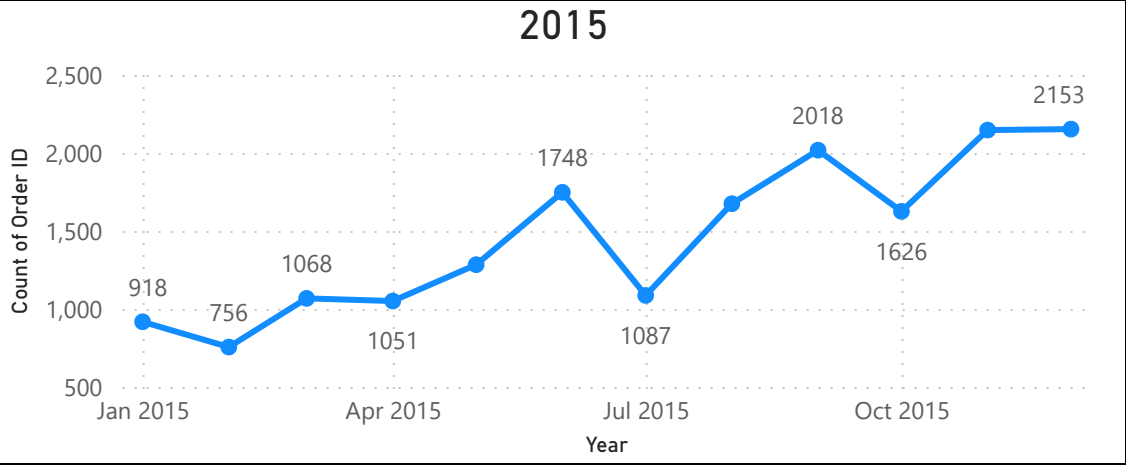
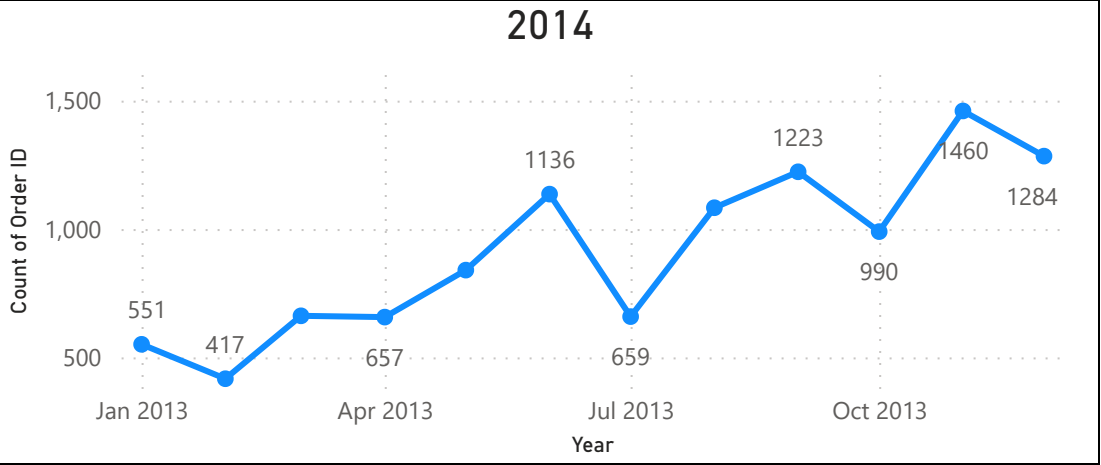
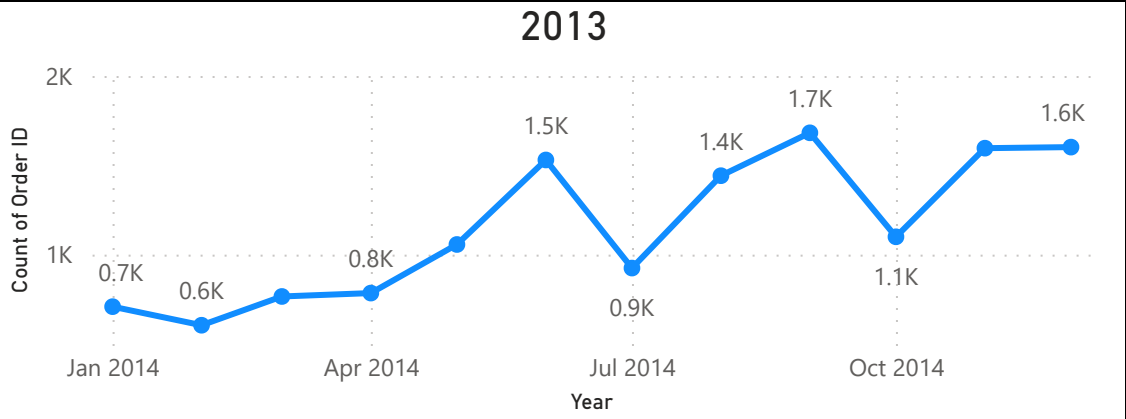
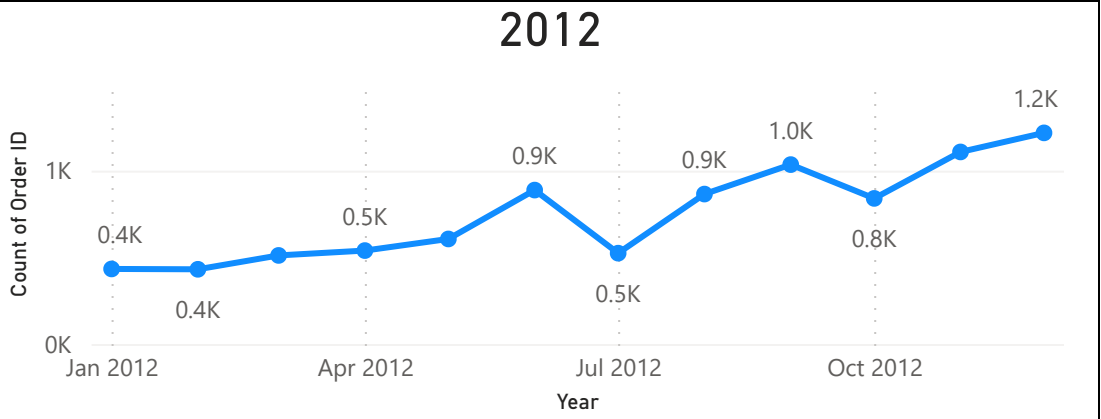
2013

2014

Country



ORDER PATTREN ANALYSIS



Year	January	February	March	April	May	June	July	August	September	October	November	December	Total
2012	433	431	511	539	606	888	524	865	1035	840	1108	1218	8998
2013	551	417	662	657	840	1136	659	1083	1223	990	1460	1284	10962
2014	709	605	766	785	1057	1530	925	1442	1682	1100	1596	1602	13799
2015	918	756	1068	1051	1284	1748	1087	1675	2018	1626	2147	2153	17531
Total	2611	2209	3007	3032	3787	5302	3195	5065	5958	4556	6311	6257	51290

Top Highest orders reciving Months

- Month
- September
 - November
 - December