

# SUPERSTORE SALES DASHBOARD

Central

East

South

West

SALES

1.57M

QUANTITY

22K

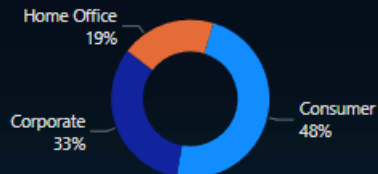
PROFIT

175.2...

AVG DELIVERY TIME

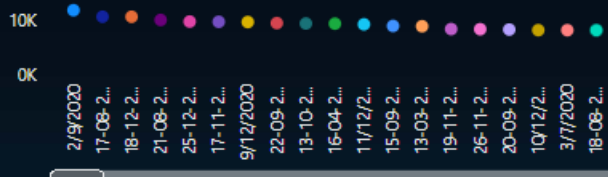
10

Sum of Sales by Segment



Sum of Sales by Order Date and Order Date

Order Date 2/9/2020 17-08-2020 18-12-2020 21-08-2020



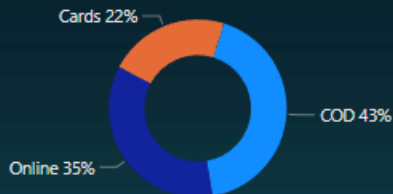
Sales by Sub-Category



Sum of Sales and Sum of Profit by State

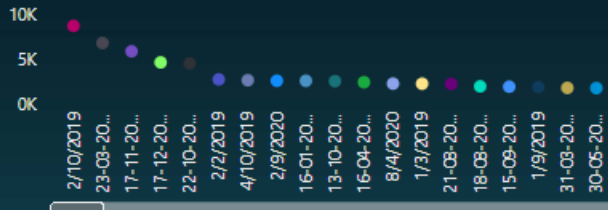


Sum of Sales by Payment Mode

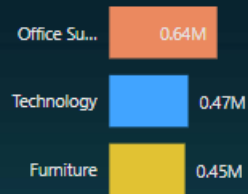


Sum of Profit by Order Date and Order Date

Order Date 2/10/2019 23-03-2020 17-11-2020 17-12-2019



Sales by Category



Sales by Shio Mode

