

BANK LOAN REPORT



- Summary
- Overview
- Details

PURPOSE

All

GRADE

All

VERIFICATION STATUS

All

TOTAL LOAN APPLICATIONS

38.6K

MTD

4.31K

MoM

6.9%

TOTAL FUNDED AMOUNT

\$435.8M

MTD

\$54.0M

MoM

13.0%

TOTAL AMOUNT RECEIVED

\$473.1M

MTD

\$58.1M

MoM

15.8%

AVG INTEREST RATE

12.0%

MTD

12.4%

MoM

3.5%

AVG DTI

13.3%

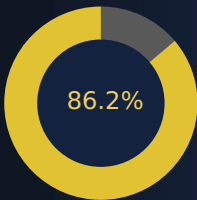
MTD

13.7%

MoM

2.7%

Good Loan Issued



Good Loan Application

33.2K

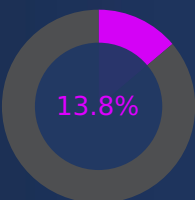
Good Loan Funded Amount

\$370.2M

Good Loan Amount Received

\$435.8M

Bad Loan Issued



Bad Loan Application

5.3K

Bad Loan Funded Amount

\$65.5M

Bad Loan Amount Received

\$37.3M

Loan Status

Loan Status	TOTAL LOAN APPLICATIONS	TOTAL FUNDED AMOUNT	TOTAL AMOUNT RECEIVED	MTD FUNDED AMOUNT	MTD TOTAL AMOUNT RECEIVED	AVG DTI	AVG INTEREST RATE
Charged Off	5,333	\$65.5M	\$37.3M	\$8.7M	\$5.3M	14.0%	13.9%
Current	1,098	\$18.9M	\$24.2M	\$3.9M	\$4.9M	14.7%	15.1%
Fully Paid	32,145	\$351.4M	\$411.6M	\$41.3M	\$47.8M	13.2%	11.6%
Grand Total	38,576	\$435.8M	\$473.1M	\$54.0M	\$58.1M	13.3%	12.0%

BANK LOAN REPORT | OVERVIEW



TOTAL LOAN APPLICATIONS

38.6K

MTD

4.31K

MoM

6.9%

TOTAL FUNDED AMOUNT

\$435.8M

MTD

\$54.0M

MoM

13.0%

TOTAL AMOUNT RECEIVED

\$473.1M

MTD

\$58.1M

MoM

15.8%

AVG INTEREST RATE

12.0%

MTD

12.4%

MoM

3.5%

AVG DTI

13.3%

MTD

13.7%

MoM

2.7%

Summary

Overview

Details

Select Measure

TOTAL LOAN APPLICATIONS

Purpose

All

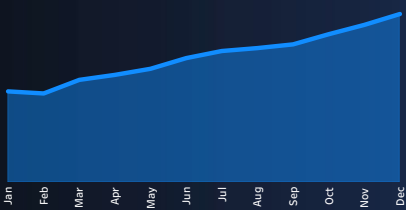
Grade

All

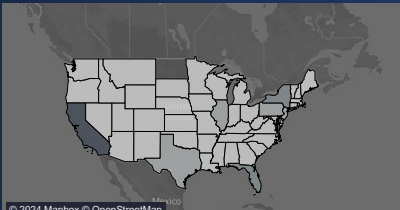
Verification Status

All

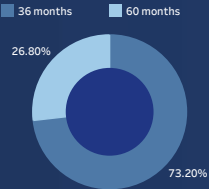
TOTAL LOAN APPLICATIONS by Month



TOTAL LOAN APPLICATIONS By State



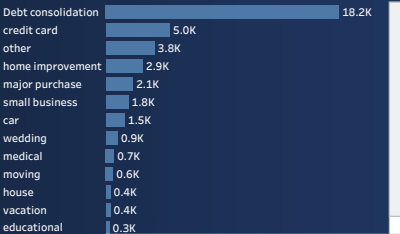
TOTAL LOAN APPLICATIONS By Term




TOTAL LOAN APPLICATIONS By Employee Length



TOTAL LOAN APPLICATIONS By Purpose



TOTAL LOAN APPLICATIONS By Home Ownership



BANK LOAN REPORT | DETAILS



TOTAL LOAN APPLICATIONS

38.6K

MTD

4.31K

MoM

6.9%

TOTAL FUNDED AMOUNT

\$435.8M

MTD

\$54.0M

MoM

13.0%

TOTAL AMOUNT RECEIVED

\$473.1M

MTD

\$58.1M

MoM

15.8%

AVG INTEREST RATE

12.0%

MTD

12.4%

MoM

3.5%

AVG DTI

13.3%

MTD

13.7%

MoM

2.7%

Summary

Overview

Details

Select Measure

TOTAL LOAN APPLICATIONS

Purpose

All

Grade

All

Verification Status

All

Id	Purpose	Home Ownership	Grade	Sub Grade	Issue Date	Installment	Int Rate	Loan Amount	Total Payment
54734	Debt consoli..	RENT	B	B4	8/9/2021	829	0	25,000	29,330
55742	credit card	RENT	B	B5	5/8/2021	228	0	7,000	8,216
57245	Debt consoli..	OWN	C	C2	3/10/2021	41	0	1,200	1,458
57416	Debt consoli..	RENT	C	C3	11/9/2021	367	0	10,800	13,208
58915	Debt consoli..	RENT	B	B3	4/8/2021	162	0	7,500	5,844
59006	credit card	MORTGAGE	C	C5	9/9/2021	103	0	3,000	3,705
61390	credit card	MORTGAGE	A	A5	2/10/2021	125	0	4,000	4,452
61419	Debt consoli..	RENT	D	D2	2/10/2021	194	0	5,600	6,475
62102	Debt consoli..	RENT	B	B1	4/10/2021	103	0	3,200	3,414
65426	car	MORTGAGE	B	B1	8/9/2021	131	0	4,000	2,755
65640	home improv..	MORTGAGE	C	C2	5/8/2021	87	0	5,000	3,154
66431	Debt consoli..	RENT	B	B5	2/9/2021	84	0	2,525	3,028
66749	Debt consoli..	MORTGAGE	C	C4	12/8/2021	360	0	10,625	12,975
66943	Debt consoli..	RENT	B	B4	8/10/2021	62	0	2,800	3,144
66964	Debt consoli..	MORTGAGE	D	D3	6/8/2021	254	0	7,500	9,129
67503	Debt consoli..	MORTGAGE	A	A4	10/9/2021	316	0	10,000	11,280
68163	small business	MORTGAGE	A	A3	2/10/2021	93	0	3,000	3,342
68381	Debt consoli..	RENT	A	A5	3/8/2021	210	0	6,625	7,542
68817	major purcha..	MORTGAGE	C	C1	3/8/2021	328	0	10,000	11,709
68926	moving	RENT	D	D2	8/8/2021	78	0	2,300	2,797
69001	credit card	MORTGAGE	A	A5	9/9/2021	477	0	15,000	17,136
69124	Debt consoli..	MORTGAGE	B	B4	3/8/2021	584	0	18,000	21,028
69168	major purcha..	RENT	E	E4	4/8/2021	174	0	5,000	6,251
69251	other	MORTGAGE	A	A3	5/8/2021	188	0	6,000	6,784
69550	Debt consoli..	RENT	D	D3	5/10/2021	268	0	11,200	15,924
69828	other	OWN	A	A5	3/8/2021	474	0	15,000	17,208
69924	credit card	RENT	D	D4	3/8/2021	340	0	10,000	12,225