

Filter by City

All

Filter by Room class

All

May 22	Jun 22	Jul 22	W 19	W 20	W 21	W 22	W 23	W 24	W 25	W 26	W 27	W 28	W 29	W 30	W 31
--------	--------	--------	------	------	------	------	------	------	------	------	------	------	------	------	------

Revenue

1.69bn

0.2%

RevPAR

7337

0.2%

DSRN

2528

0.0%

Occupancy%

57.8%

0.0%

ADR

13K

0.2%

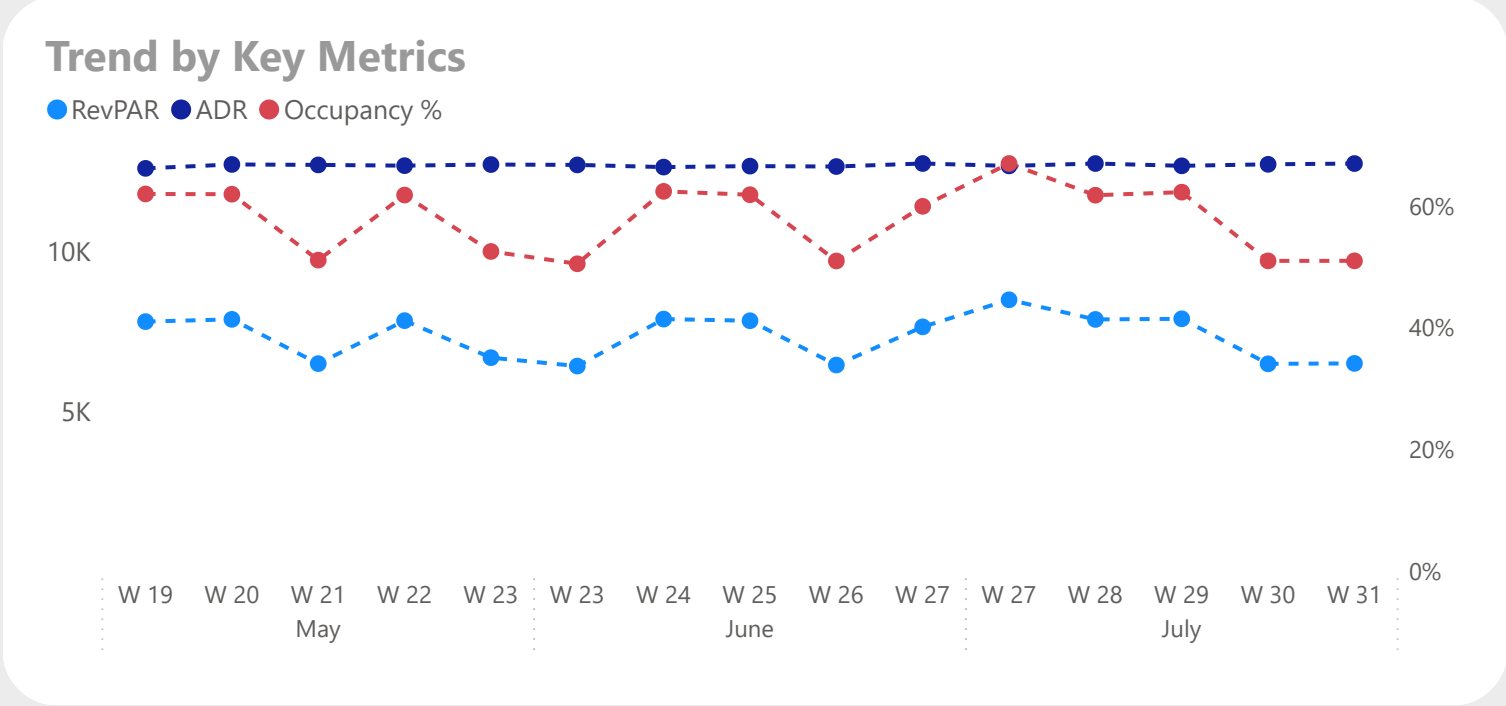
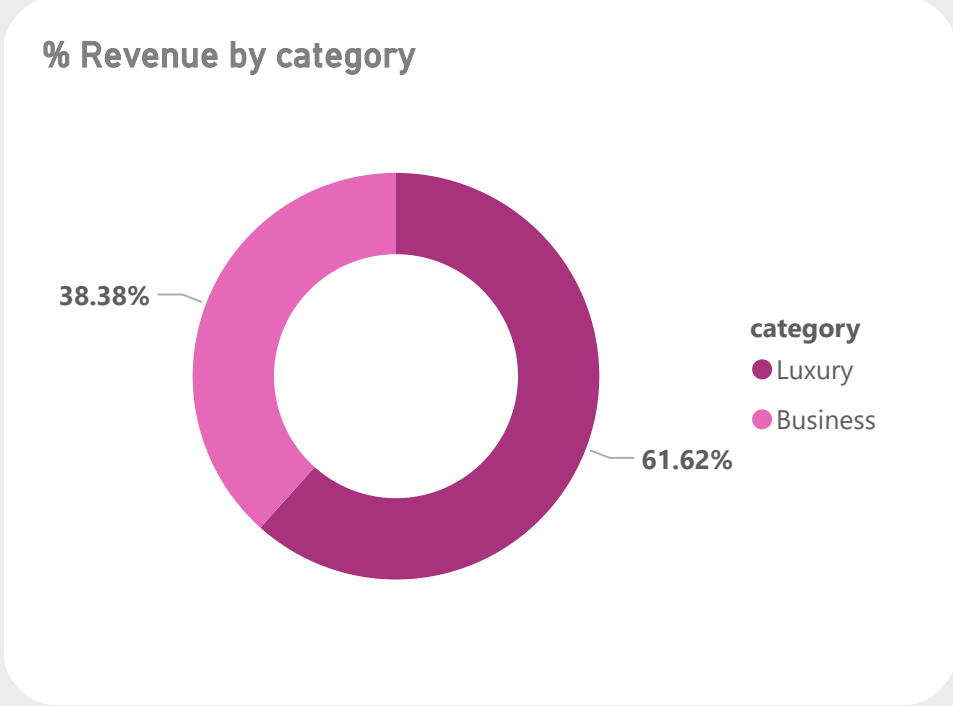
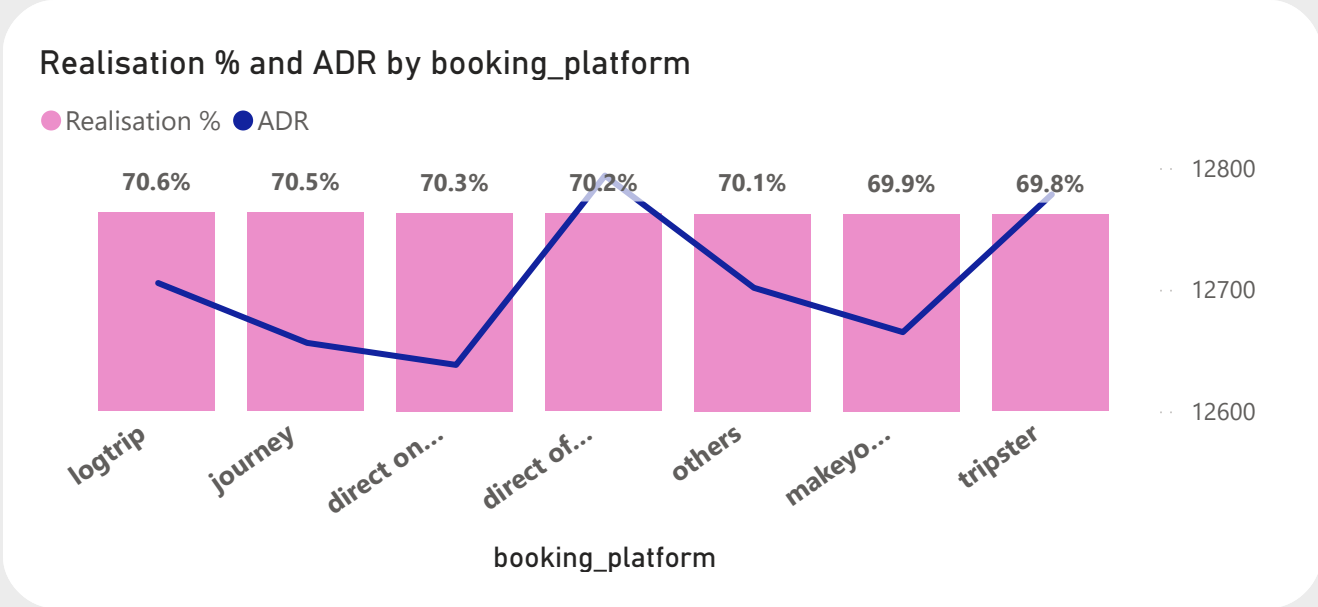
Realisation

70.1%

0.00

% Values in bottom are in Week on Week change

day_type	RevPAR	Occupancy %	ADR	Realisation %
Weekend	7972	62.6%	12725	70.6%
Weekday	7083	55.8%	12682	69.9%
Total	7337	57.8%	12696	70.1%



Properties by Key Metrics														
property_id	property_name	city	Revenue	Total Bookings	RevPAR	Occupancy %	ADR	DSRN	DBRN	DURN	Realisation %	Cancellation %	Average Rating	
19558	Atliq Grands	Bangalore	54M	4316	5527	44.3%	12468	107	47	33	70.1%	24.5%	4.28	2.37
19559	Atliq Exotica	Bangalore	59M	4645	6851	53.7%	12751	95	51	36	70.8%	24.5%	3.04	
19560	Atliq City	Bangalore	81M	5904	8965	65.5%	13680	99	65	45	69.0%	26.5%	4.28	
19561	Atliq Blu	Bangalore	72M	5669	6774	53.2%	12722	117	62	43	69.8%	24.6%	3.08	
19562	Atliq Bay	Bangalore	81M	5736	9312	65.7%	14183	96	63	44	70.5%	24.3%	4.28	
19563	Atliq Palace	Bangalore	68M	5347	6768	53.4%	12670	110	59	41	69.5%	25.4%	3.02	
16558	Atliq Grands	Delhi	36M	3114	7525	65.8%	11436	52	34	24	70.0%	25.1%	4.25	
16560	Atliq City	Delhi	54M	4635	6281	53.6%	11714	95	51	36	71.2%	24.0%	3.01	
16561	Atliq Blu	Delhi	57M	4362	8612	65.7%	13115	73	48	33	69.9%	25.6%	4.28	
16562	Atliq Bay	Delhi	56M	4762	6254	53.4%	11712	98	52	36	69.3%	25.2%	3.07	
16563	Atliq Palace	Delhi	88M	7054	8269	66.3%	12480	117	78	54	70.0%	25.2%	4.27	
18558	Atliq Grands	Hyderabad	46M	4420	5514	53.4%	10331	91	49	34	69.7%	25.1%	3.06	
18559	Atliq Exotica	Hyderabad	47M	5192	4061	44.6%	9111	128	57	40	70.6%	24.3%	2.33	
18560	Atliq City	Hyderabad	60M	6553	6068	66.1%	9185	109	72	51	70.9%	24.1%	4.26	
18561	Atliq Blu	Hyderabad	55M	6374	5679	65.5%	8676	107	70	49	70.4%	24.3%	4.25	
18562	Atliq Bay	Hyderabad	68M	7246	6216	65.8%	9446	121	80	56	70.2%	24.7%	4.31	
18563	Atliq Palace	Hyderabad	44M	4669	5014	52.9%	9480	97	51	36	69.6%	26.0%	3.07	
16559	Atliq Exotica	Mumbai	117M	7251	10629	65.9%	16141	121	80	56	70.4%	24.6%	4.32	
Total			1688M	132939	7337	57.8%	12696	2528	1461	1025	70.1%	24.8%	3.62	

Filters

Filter by Property

All

Filter by City

All

Filter by Status

All

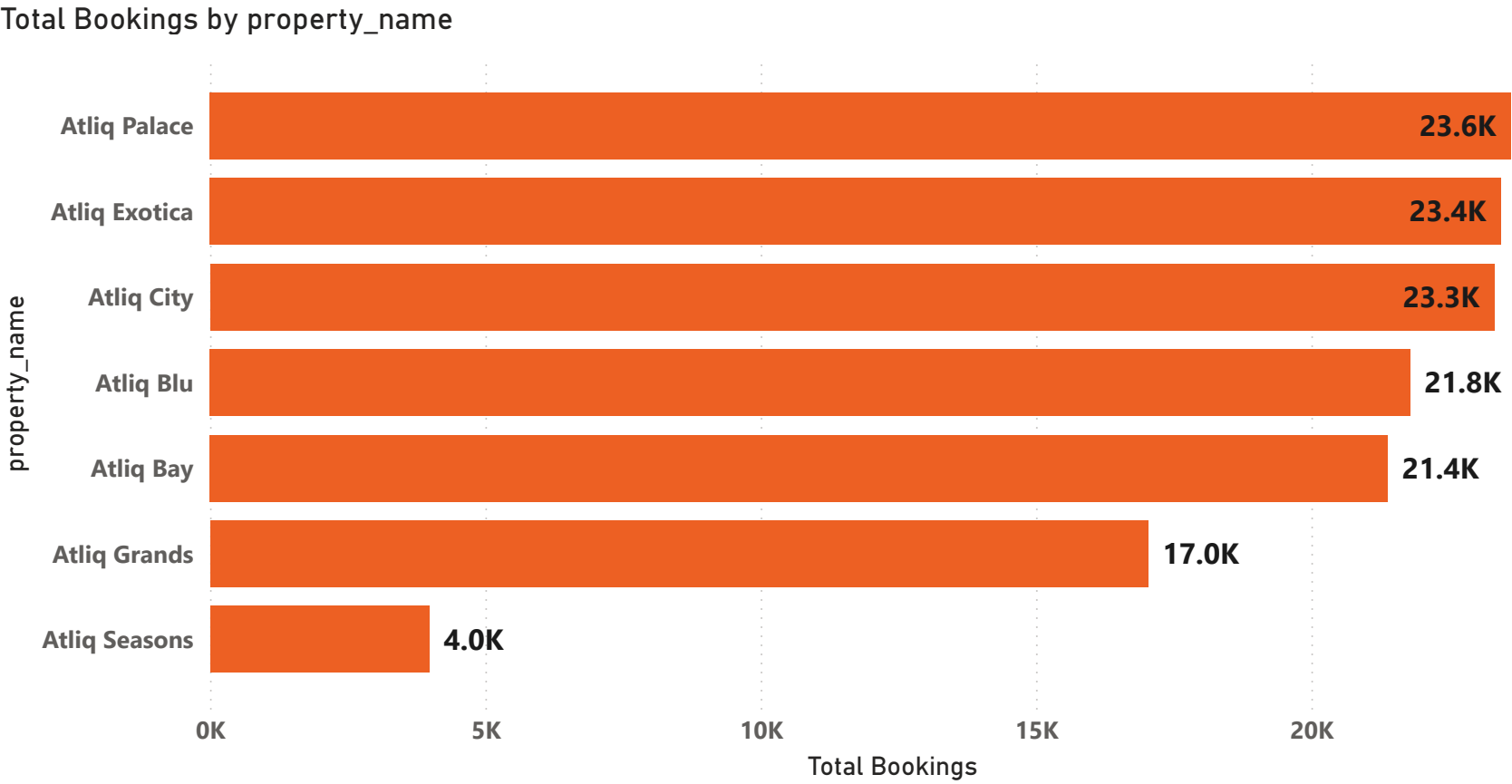
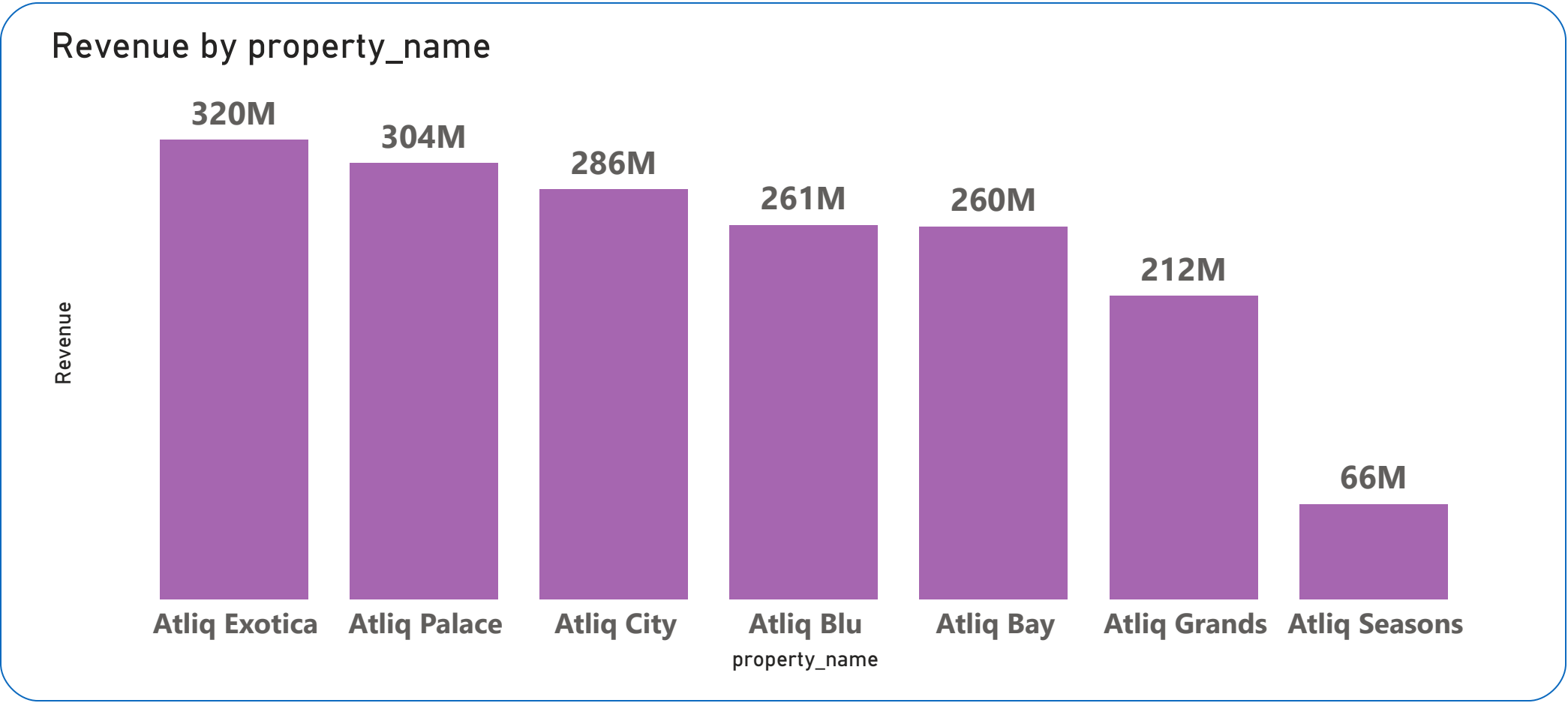
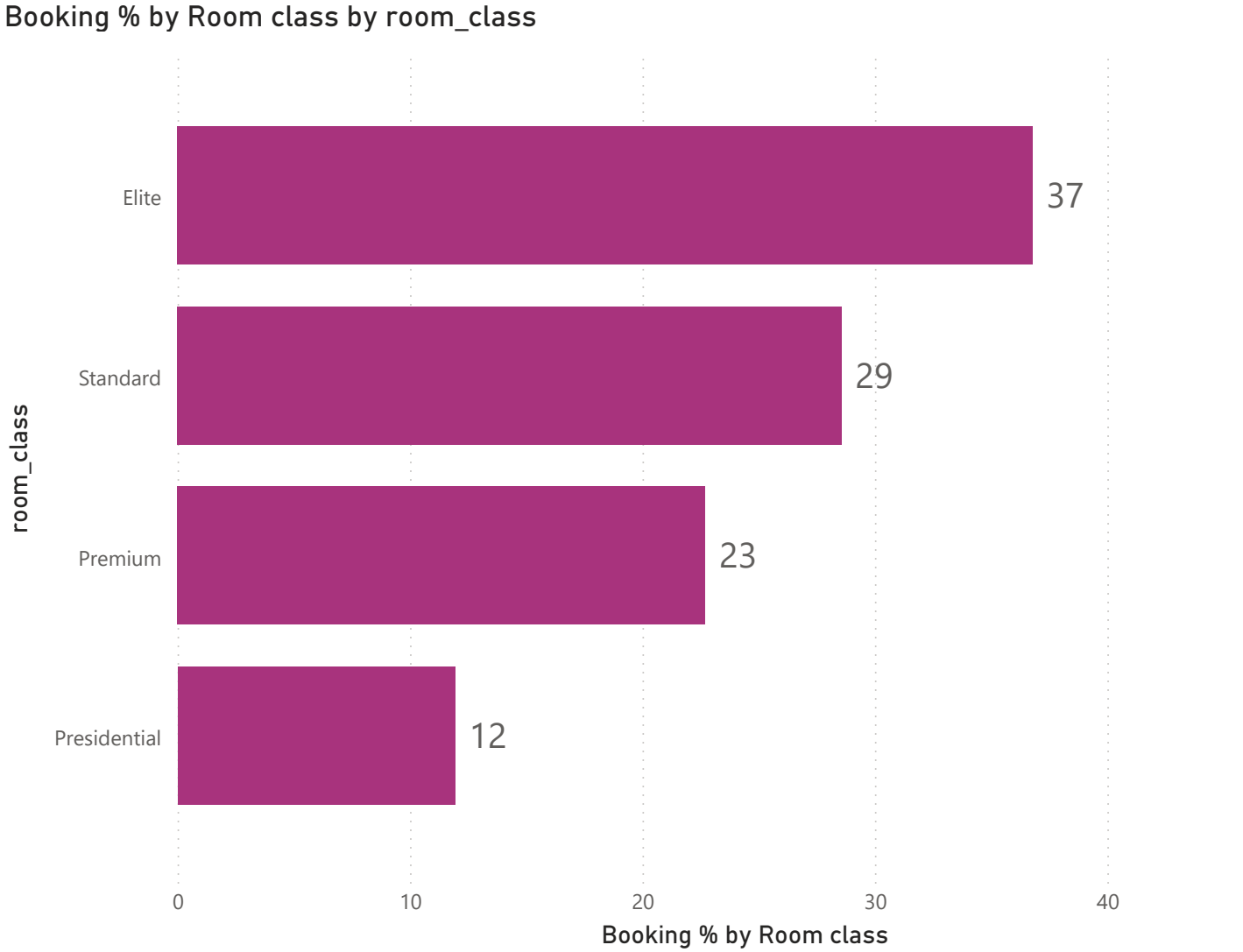
Filter by Platform

All

Filter by Month

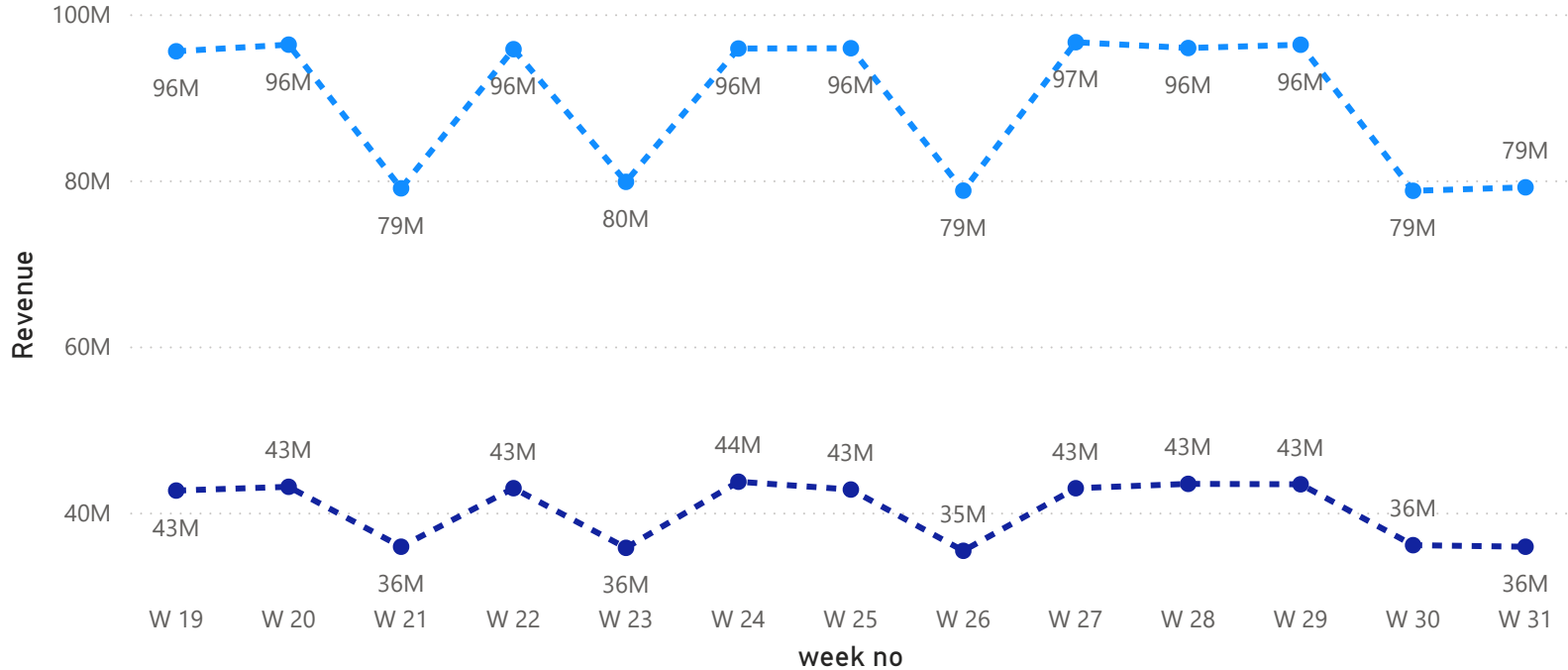
All

Property by Key Metrics						
property_id	property_name	city	Average Rating	Occupancy %	Cancellation %	Revenue
19560	Atliq City	Bangalore	4.28	65.6%	26.4%	81876345
18563	Atliq Palace	Hyderabad	3.07	53.0%	26.0%	44838780
17558	Atliq Grands	Mumbai	3.05	53.7%	25.7%	74730742
16561	Atliq Blu	Delhi	4.28	65.8%	25.5%	57933400
17562	Atliq Bay	Mumbai	2.36	44.8%	25.4%	51914158
19563	Atliq Palace	Bangalore	3.02	53.5%	25.3%	68596005
16562	Atliq Bay	Delhi	3.07	53.5%	25.3%	56437570
16563	Atliq Palace	Delhi	4.27	66.4%	25.3%	89135998
17560	Atliq City	Mumbai	3.04	53.1%	25.1%	87996216
16558	Atliq Grands	Delhi	4.25	65.9%	25.1%	36061172
18558	Atliq Grands	Hyderabad	3.07	53.5%	25.0%	46246510
17564	Atliq Seasons	Mumbai	2.29	44.6%	24.8%	66125495
18562	Atliq Bay	Hyderabad	4.30	65.9%	24.7%	69255910
19561	Atliq Blu	Bangalore	3.08	53.3%	24.7%	72963360
16559	Atliq Exotica	Mumbai	4.32	65.9%	24.6%	118448418
19558	Atliq Grands	Bangalore	2.36	44.4%	24.5%	54494340
17561	Atliq Blu	Mumbai	4.30	66.3%	24.5%	73918312
19559	Atliq Exotica	Bangalore	3.05	53.8%	24.5%	60023460
17563	Atliq Palace	Mumbai	4.29	66.2%	24.4%	101511080
18559	Atliq Exotica	Hyderabad	2.33	44.6%	24.4%	47844020
19562	Atliq Bay	Bangalore	4.28	65.8%	24.3%	82443540
18561	Atliq Blu	Hyderabad	4.25	65.6%	24.2%	56040450
16560	Atliq City	Delhi	3.01	53.7%	24.1%	54932178
Total			3.62	57.9%	24.8%	1708771229



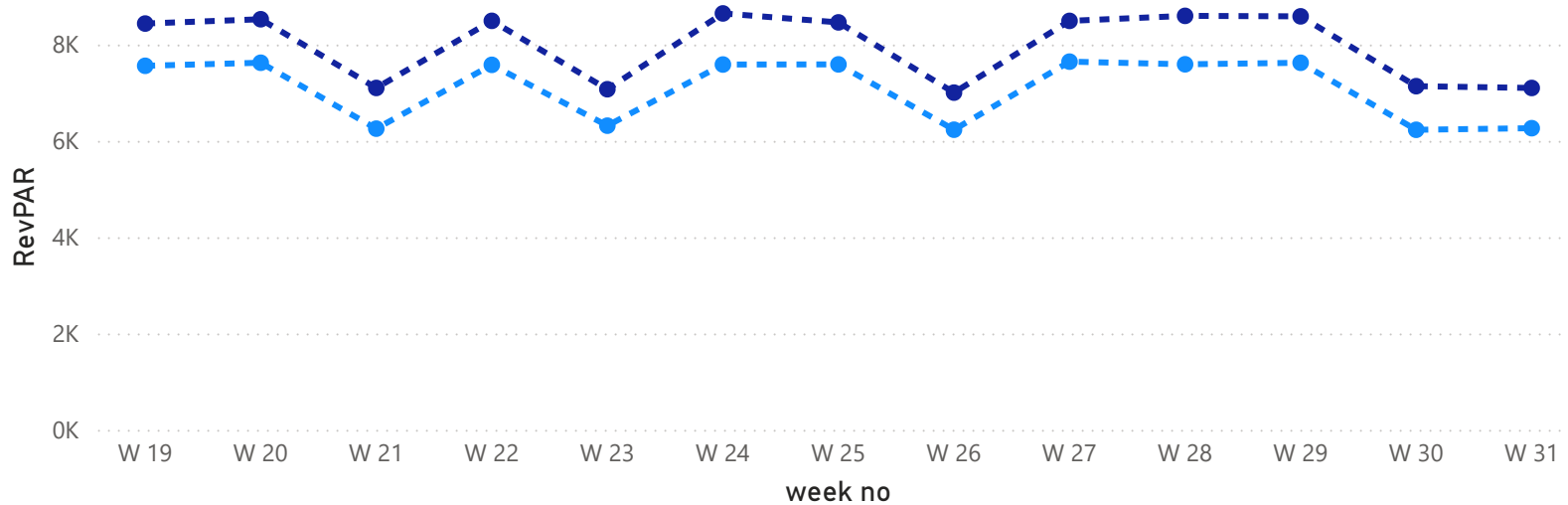
Revenue by week no and day_type

day_type ● Weekday ● Weekend

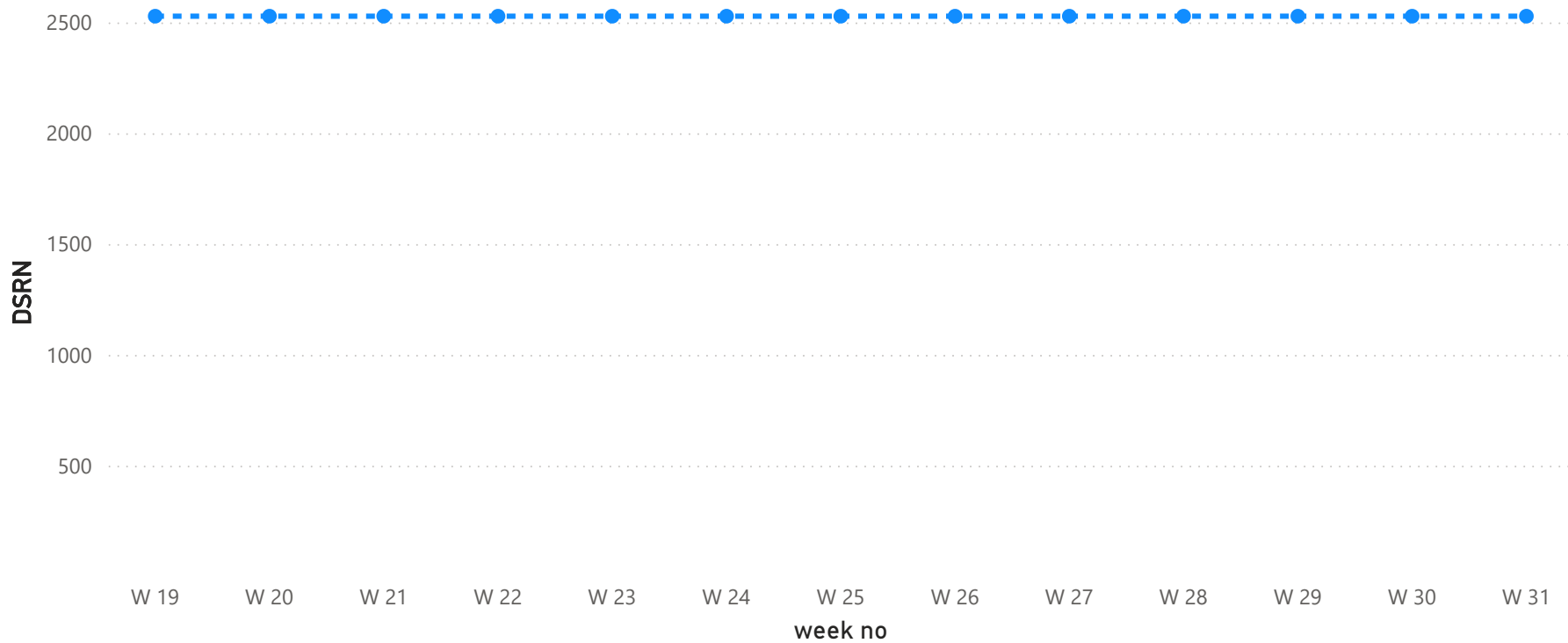


RevPAR by week no and day_type

day_type ● Weekday ● Weekend

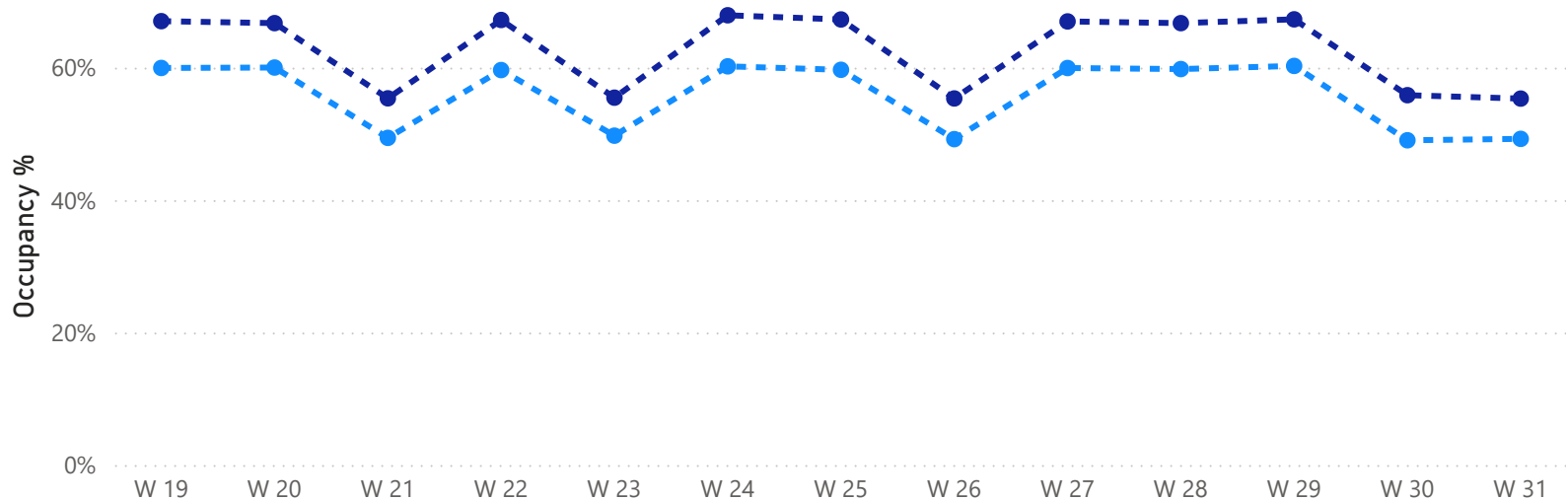


DSRN by week no

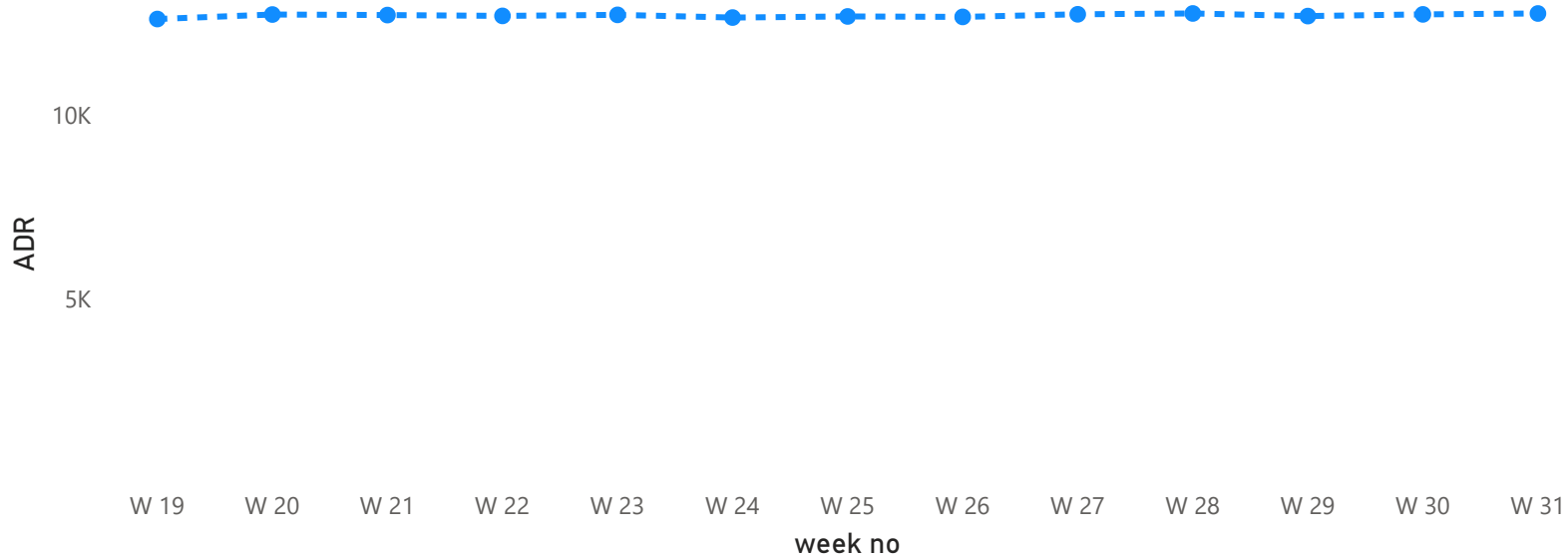


Occupancy % by week no and day type

day_type ● Weekday ● Weekend



ADR by week no



Realisation % by week no and day type

day_type ● Weekday ● Weekend

