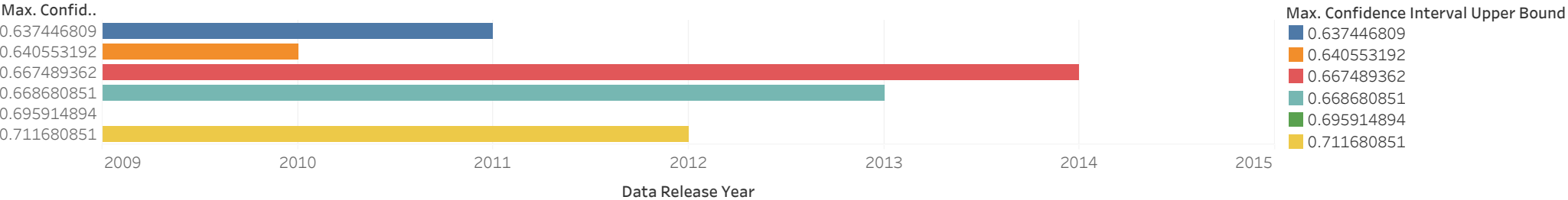


Max of Confidence Upper bound as per data release year



Data Release Year for each maximum of Confidence Interval Upper Bound. Color shows details about maximum of Confidence Interval Upper Bound.

State-wise allotment of measures

State	Measure name
AK	Children in poverty, Unemployment, Violent crime rate
AL	Children in poverty, Unemployment, Violent crime rate
AR	Children in poverty, Unemployment, Violent crime rate
AZ	Children in poverty, Unemployment, Violent crime rate
CA	Children in poverty, Unemployment, Violent crime rate
CO	Children in poverty, Unemployment, Violent crime rate
CT	Children in poverty, Unemployment, Violent crime rate
DC	Children in poverty, Unemployment, Violent crime rate
DE	Children in poverty, Unemployment, Violent crime rate
FL	Children in poverty, Unemployment, Violent crime rate
GA	Children in poverty, Unemployment, Violent crime rate
HI	Children in poverty, Unemployment, Violent crime rate
IA	Unemployment, Violent crime rate
ID	Children in poverty, Unemployment, Violent crime rate
IL	Children in poverty, Unemployment, Violent crime rate
IN	Unemployment, Violent crime rate
KS	Unemployment, Violent crime rate
KY	Unemployment, Violent crime rate
LA	Unemployment, Violent crime rate
MA	Unemployment, Violent crime rate
MD	Unemployment, Violent crime rate
ME	Unemployment, Violent crime rate
MI	Unemployment, Violent crime rate
MN	Unemployment, Violent crime rate
MO	Unemployment, Violent crime rate
MS	Unemployment, Violent crime rate
MT	Unemployment, Violent crime rate
NC	Unemployment, Violent crime rate
ND	Unemployment, Violent crime rate
NE	Unemployment, Violent crime rate
NH	Unemployment, Violent crime rate
NJ	Unemployment, Violent crime rate
NM	Unemployment, Violent crime rate
NV	Unemployment, Violent crime rate
NY	Unemployment, Violent crime rate
OH	Unemployment, Violent crime rate
OK	Unemployment, Violent crime rate
OR	Unemployment, Violent crime rate
PA	Unemployment, Violent crime rate
PR	Unemployment
RI	Unemployment, Violent crime rate
SC	Unemployment, Violent crime rate

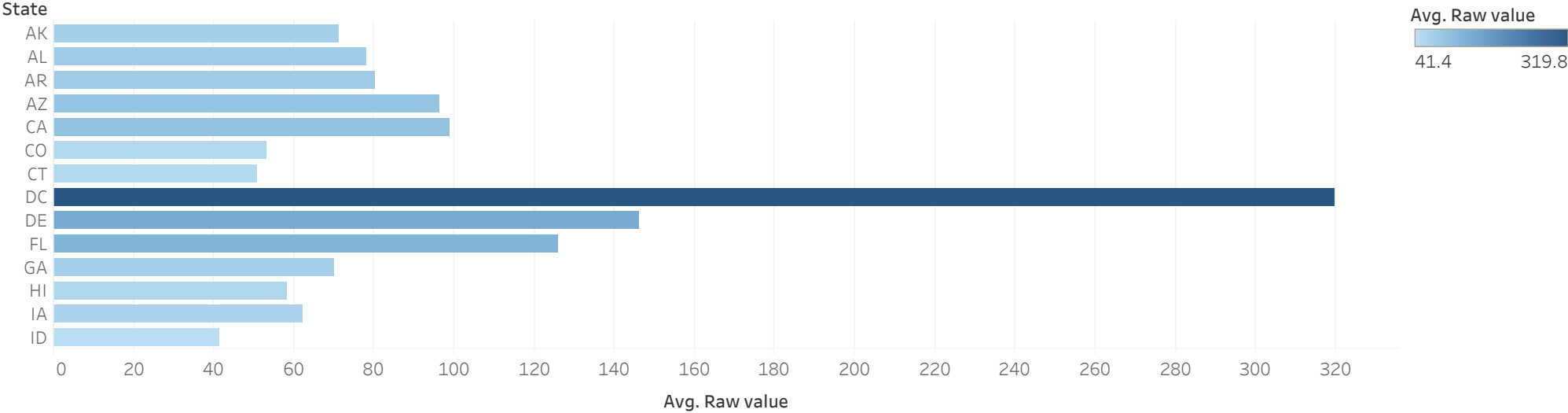
Measure name (color) broken down by State. The view is filtered on Measure name, which has multiple members selected.

State-wise allotment of measures

State	Measure name
SD	Unemployment Violent crime rate
TN	Unemployment Violent crime rate
TX	Unemployment Violent crime rate
US	Children in poverty Unemployment Violent crime rate
UT	Unemployment Violent crime rate
VA	Unemployment Violent crime rate
VT	Unemployment Violent crime rate
WA	Unemployment Violent crime rate
WI	Unemployment Violent crime rate
WV	Unemployment Violent crime rate
WY	Unemployment Violent crime rate

Measure name (color) broken down by State. The view is filtered on Measure name, which has multiple members selected.

County VS Value



Average of Raw value for each State. Color shows average of Raw value. The view is filtered on State, which keeps 14 members.

- Measure name
- Children in poverty
 - Unemployment
 - Violent crime rate

- Measure name
- ☒ Children in poverty
 - ☒ Unemployment
 - ☒ Violent crime rate

Avg. Raw value

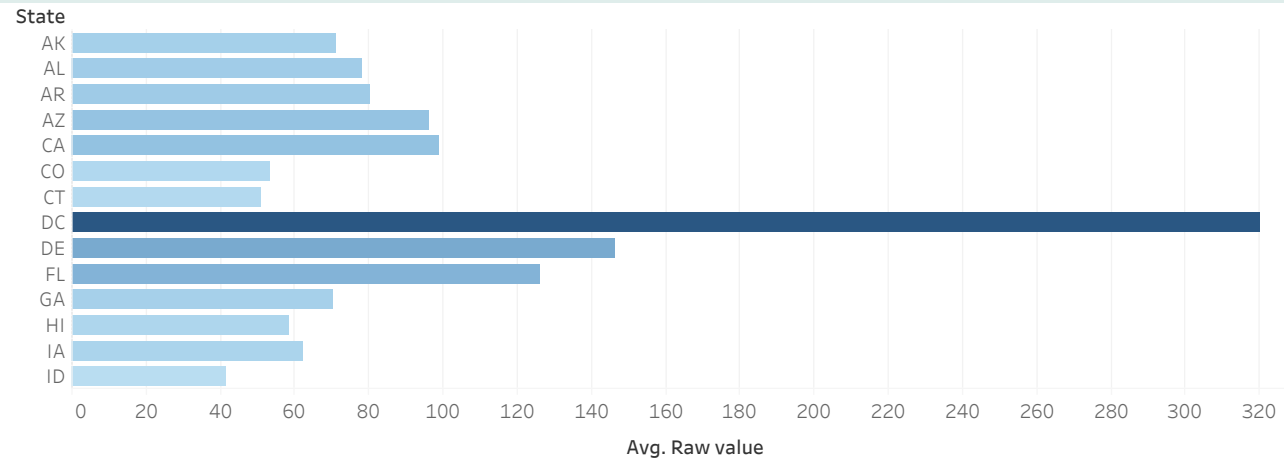
41.4

319.8

State-wise allotment of measures

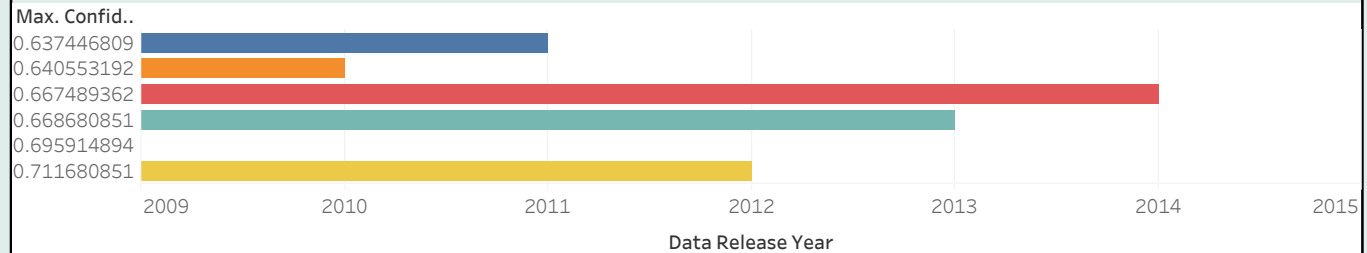
State	
AK	★ ★ ★
AL	★ ★ ★
AR	★ ★ ★
AZ	★ ★ ★
CA	★ ★ ★
CO	★ ★ ★
CT	★ ★ ★
DC	★ ★ ★
DE	★ ★ ★
FL	★ ★ ★
GA	★ ★ ★
HI	★ ★ ★
IA	★ ★ ★
ID	★ ★ ★
IL	★ ★ ★
IN	★ ★ ★
KS	★ ★ ★
KY	★ ★ ★
LA	★ ★ ★
MA	★ ★ ★
MD	★ ★ ★
ME	★ ★ ★
MI	★ ★ ★
MN	★ ★ ★
MO	★ ★ ★
MS	★ ★ ★
MT	★ ★ ★
NC	★ ★ ★
ND	★ ★ ★
NE	★ ★ ★
NH	★ ★ ★

County VS Value



Max. Co.. 0.637446809 0.640553192 0.667489362 0.668680851 0.695914894 0.711680851

Max of Confidence Upper bound as per data release year



- State
- ☒ AK
 - ☒ AL
 - ☒ AR
 - ☒ AZ
 - ☒ CA
 - ☒ CO
 - ☒ CT
 - ☒ DC
 - ☒ DE
 - ☒ FL
 - ☒ GA
 - ☒ HI
 - ☒ IA
 - ☒ ID
 - ☐ IL
 - ☐ IN
 - ☐ KS
 - ☐ KY
 - ☐ LA
 - ☐ MA
 - ☐ MD
 - ☐ ME
 - ☐ MI
 - ☐ MN
 - ☐ MO
 - ☐ MS
 - ☐ MT
 - ☐ NC
 - ☐ ND
 - ☐ NE
 - ☐ NH
 - ☐ NJ
 - ☐ NM
 - ☐ NV
 - ☐ NY
 - ☐ OH
 - ☐ OK
 - ☐ OR