



Overall



Vehicle Type



Revenue



Cancellation



Ratings

Date

☐ 01 July 2024

☐ 02 July 2024

☐ 03 July 2024

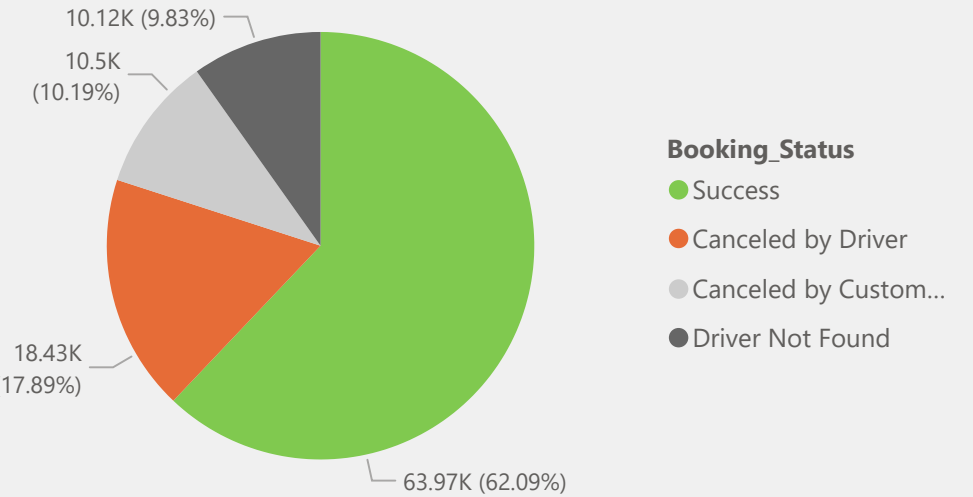
Total Bookings

103024

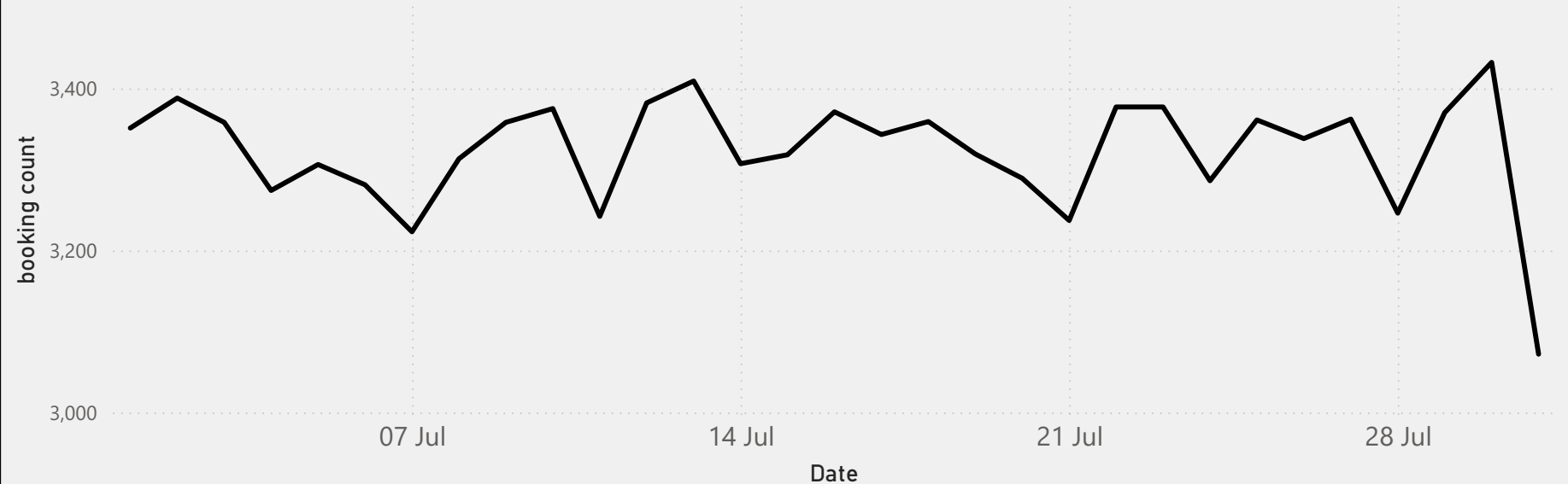
Total Booking value

35.08M

## Booking Status Breakdown



## Ride volume over time





Overall



Vehicle Type



Revenue



Cancellation

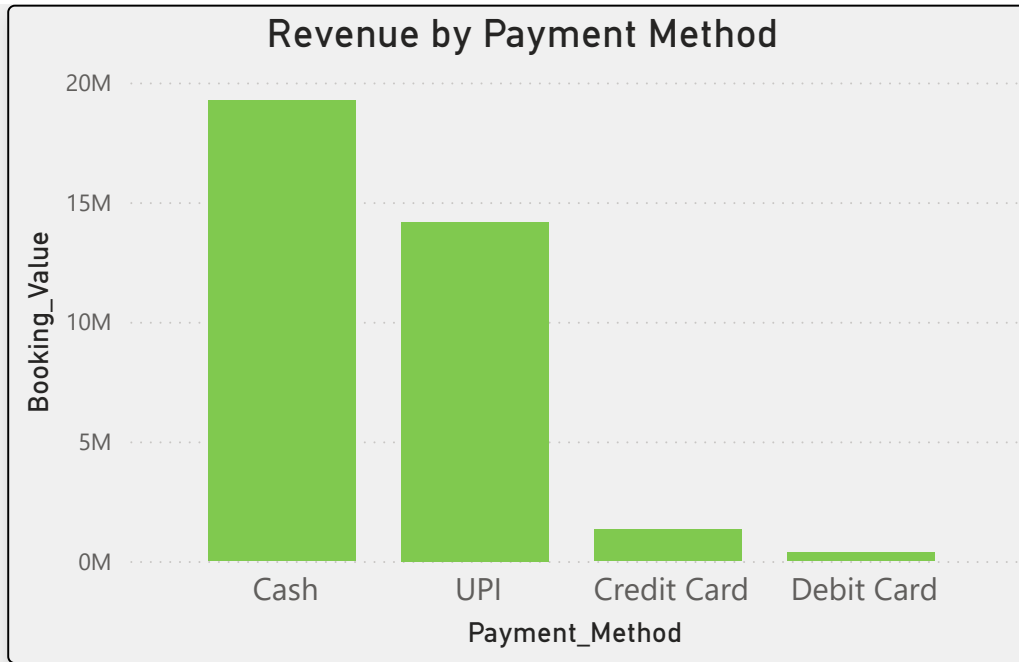
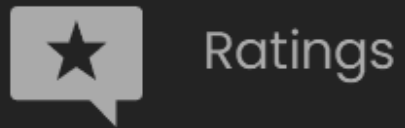
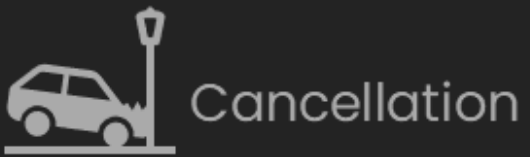
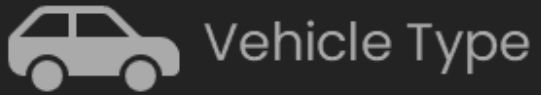


Ratings

☐ 01 July 2024

☐ 02 July 2024

Vehicle Type	Total Booking Value	Success Booking Value	Avg. Distance Travelled	Total Distance Travelled
 Prime Sedan	8.30M	5.22M	25.01	235K
 Prime SUV	7.93M	4.88M	24.88	224K
 Prime Plus	8.05M	5.02M	25.03	227K
 Mini	7.99M	4.89M	24.98	226K
 Auto	8.09M	5.05M	10.04	92K
 Bike	7.99M	4.97M	24.93	228K
 E-Bike	8.18M	5.05M	25.15	231K



### Date

Date

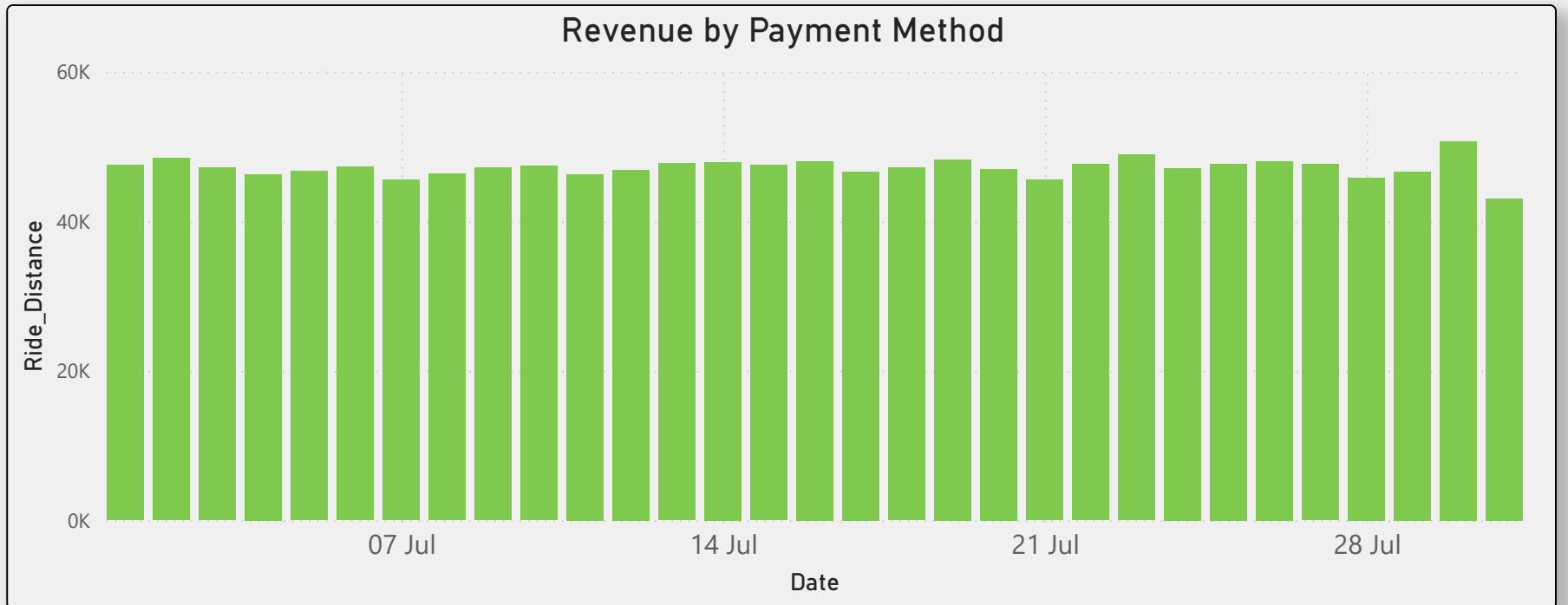
☐ 01 July 2024

☐ 02 July 2024

☐ 03 July 2024

### Top 5 customers

Customer_ID	Sum of Booking_Value
CID353074	6,110.00
CID734557	6,177.00
CID785112	8,025.00
CID836942	6,019.00
<b>Total</b>	<b>32,612.00</b>





Overall



Vehicle Type



Revenue



Cancellation



Ratings

Date

Date

☐ 01 July 2024

☐ 02 July 2024

☐ 03 July 2024

Total Bookings

103024

Succeeded Bookings

63967

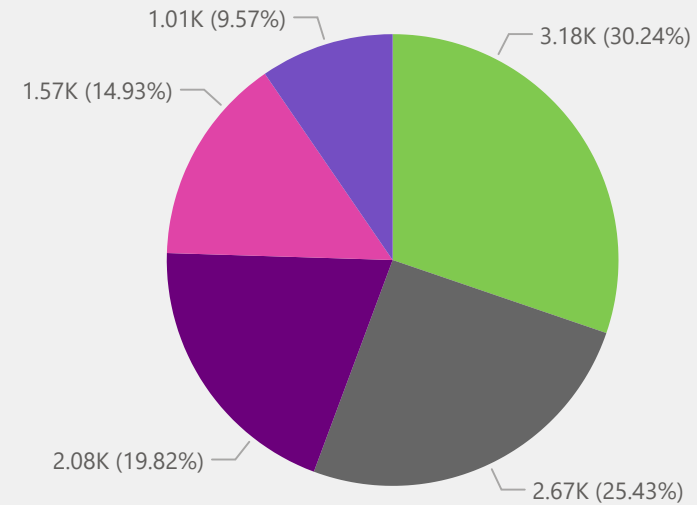
Cancelled Bookings

28933

Cancelled Bookings

28.08%

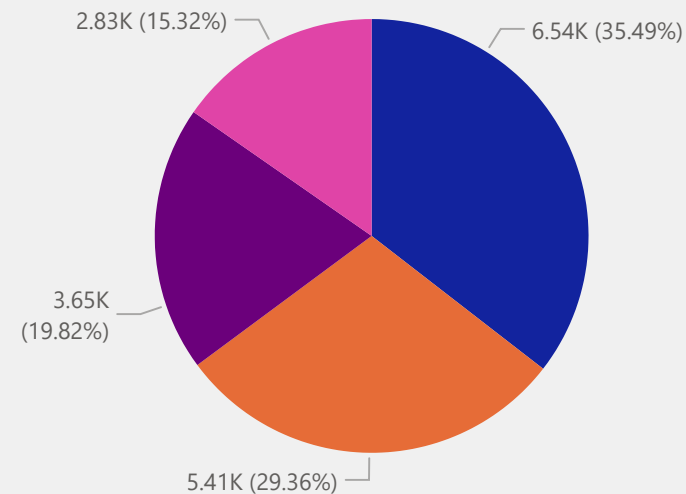
### Cancelled rides by customers



#### Cancelled\_Rides\_by\_Custom...

- Driver is not moving towa...
- Driver asked to cancel
- Change of plans
- AC is Not working
- Wrong Address

### Cancelled rides by Drivers



#### Cancelled rides by Drivers

- Personal & Car related issue
- Customer related issue
- Customer was coughing/s...
- More than permitted peo...



Overall



Vehicle Type



Revenue



Cancellation



Ratings

Date

Date

☐ 01 July 2024

☐ 02 July 2024

☐ 03 July 2024

### Driver Ratings

Prime Sedan	Prime SUV	Prime Plus	Mini	Auto	Bike	E-Bike
3.99	4.01	4.00	3.99	4.00	3.98	4.01

### Customer Ratings

Prime Sedan	Prime SUV	Prime Plus	Mini	Auto	Bike	E-Bike
4.00	4.00	4.01	4.00	4.00	3.99	3.99