



SAFFRON SKY SUITES



EXECUTIVE SUMMARY



PERFORMANCE OVERVIEW



BOOKINGS INSIGHTS

Designed By : Sakshi Dive



Select Room Type

All

Select City

Bangalore

Delhi

Hyderabad

Mumbai

May 22

Jun 22

Jul 22

Clear Filters

HOME

EXECUTIVE SUMMARY

PERFORMANCE...

BOOKINGS INSIGHTS



1.69bn
Revenue



7K
RevPar



13K
ADR

70.1%
Realisation %



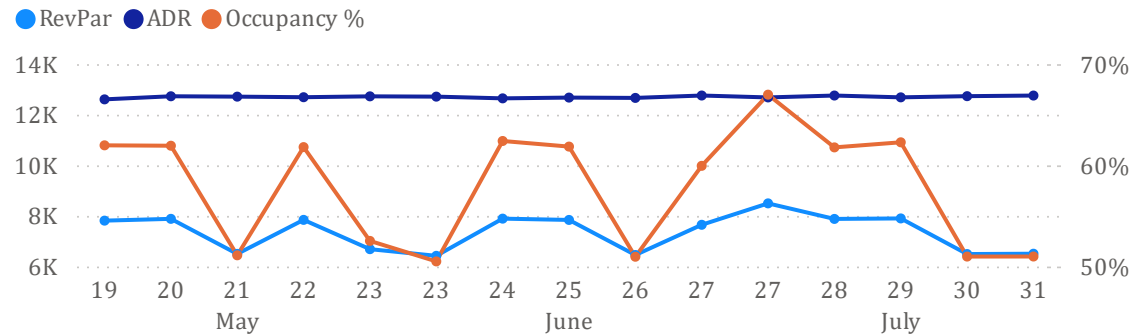
57.8%
Occupancy %



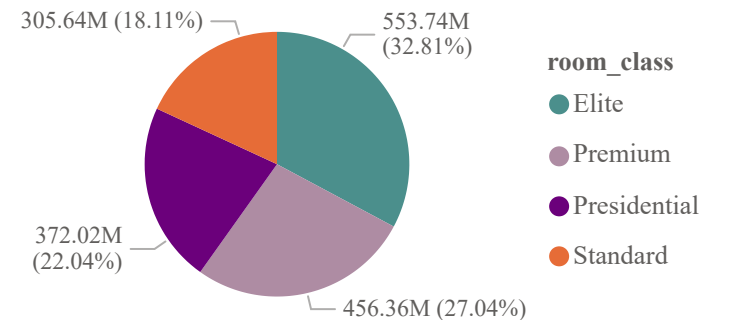
3.62
Average Ratings

property_id	property_name	Revenue	RevPar	ADR	Total Bookings	Occupancy %	DSRN	DBRN	DURN	Realisation %	Cancellation %	Average Ratings
16559	Saffron Exotica	117.04M	10,629	16,141	7,251	65.9%	121	80	56	70.4%	24.6%	4.32
17563	Saffron Palace	100.25M	10,592	16,016	6,259	66.1%	104	69	49	70.7%	24.4%	4.29
17559	Saffron Exotica	92.89M	10,107	15,293	6,074	66.1%	101	67	47	70.8%	24.0%	4.32
16563	Saffron Palace	88.04M	8,269	12,480	7,054	66.3%	117	78	54	70.0%	25.2%	4.27
17560	Saffron City	86.89M	7,763	14,629	5,940	53.1%	123	65	45	69.5%	25.1%	3.04
19562	Saffron Bay	81.35M	9,312	14,183	5,736	65.7%	96	63	44	70.5%	24.3%	4.28
Total		1,687.76M	7,337	12,696	1,32,939	57.8%	2,528	1,461	1,025	70.1%	24.8%	3.62

Trend Analysis by Key Metrics



Revenue by room_class



RevPAR : Revenue Per Available Room | **ADR** : Average Daily Rate | **DSRN** : Daily Sellable Room Nights | **DBRN** : Daily Booked Room Nights | **DURN** : Daily Utilized Room Nights



Select Month

All

Select City

Bangalore

Delhi

Hyderabad

Mumbai

Select Room Type

All

Clear Filters

HOME

EXECUTIVE SUMMARY

PERFORMANCE...

BOOKINGS INSIGHTS



1.69bn
Revenue



7K
RevPar



133K
Total Bookings

2,528
DSRN

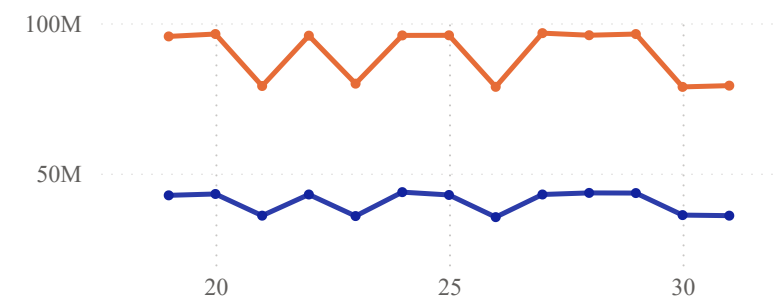


70.1%
Realisation %

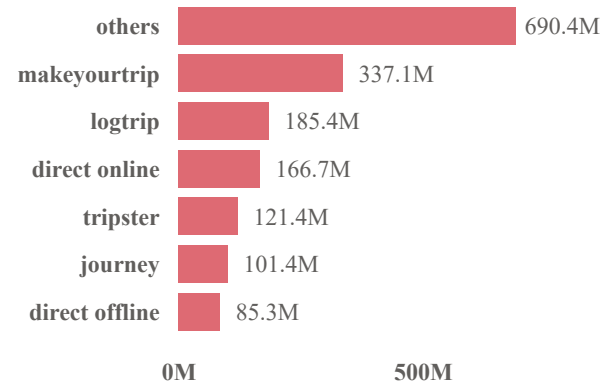
day_type	RevPar	ADR	Total Bookings	Occupancy %	Cancellation %	Realisation %
Weekend	7,972	12,725	41,174	62.6%	24.5%	70.6%
Weekday	7,083	12,682	91,765	55.8%	25.0%	69.9%
Total	7,337	12,696	1,32,939	57.8%	24.8%	70.1%

Revenue by Week No

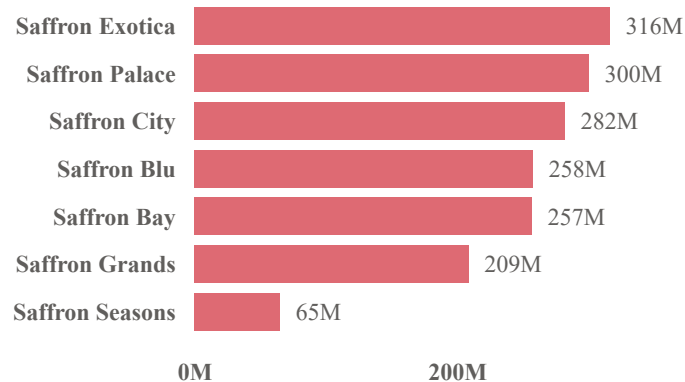
day type Weekday Weekend



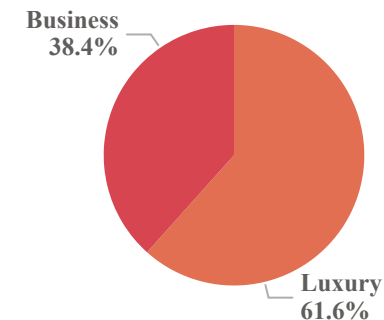
Revenue by Booking Platform



Revenue by property_name



Revenue by category





Select Property

All

Weekday

Weekend

Select City

All

May 22

Jun 22

Jul 22

Clear Filters

HOME

EXECUTIVE SUMMARY

PERFORMANCE...

BOOKINGS INSIGHTS

