

blinkit

India's Last Minute App

Filters

Outlet Location Type

- ☐ Tier 1
☐ Tier 2
☐ Tier 3

Outlet Size

- ☐ High
☐ Medium
☐ Small

Item Type

- ☐ Baking Goods
☐ Breads
☐ Breakfast
☐ Canned
☐ Dairy
☐ Frozen Foods
☐ Fruits and Vegetables
☐ Hard Drinks
☐ Health and Hygiene
☐ Household
☐ Meat
☐ Others
☐ Seafood
☐ Snack Foods
☐ Soft Drinks
☐ Starchy Foods

\$1.20M

TOTAL SALES



141

AVG SALES



8523

NO OF ITEMS



3.9

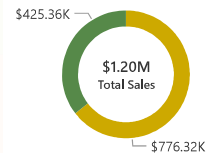
AVG RATING



Total Sales Avg Sales No of Items Avg Rating

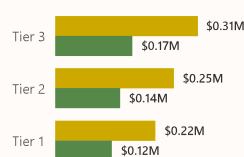
FAT CONTENT

Low Fat Regular

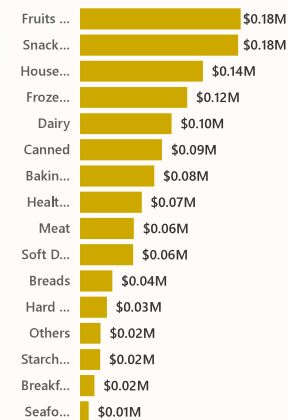


FAT BY OUTLET

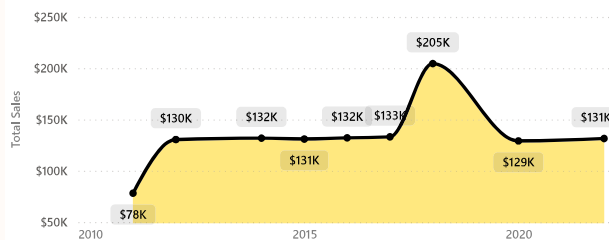
Low Fat Regular



ITEM TYPE

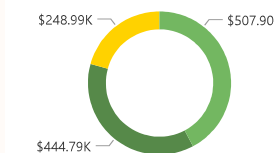


OUTLET ESTABLISHMENT

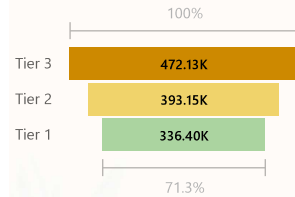


OUTLET SIZE

Medium Small High



OUTLET LOCATION



OUTLET TYPE

Outlet Type	Total Sales	No of Items	Avg Sales	Avg Rating	Item Visibility
Supermarket Type2	\$131.48K	928	142	4	0.06
Supermarket Type1	\$787.55K	5577	141	4	0.06
Grocery Store	\$151.94K	1083	140	4	0.10
Supermarket Type3	\$130.71K	935	140	4	0.06