

UK BANK PROJECT

Job Classification

Blue Collar

Other

White Collar

Count of Customers by Age Group & Gender

Gender ● Female ● Male



Count of Customers by Region



Region

England

Northern Ireland

Scotland

Wales

Age Groups

15 - 25

26 - 35

36 - 45

46 - 55

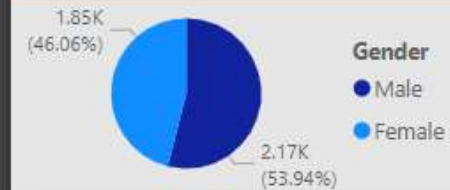
56 - 64

Gender

Female

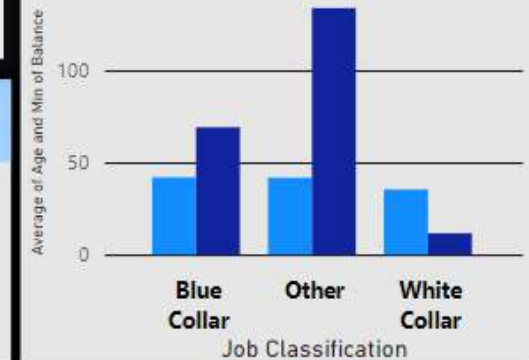
Male

Distribution of Customers by Gender

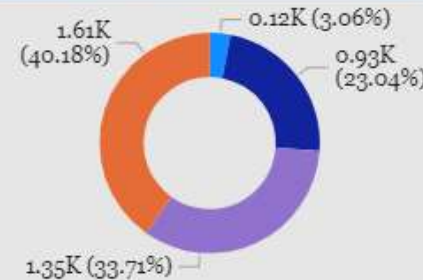


Avg of Age & Min Balance by Job Classification

● Average of Age ● Min of Balance



Count of Customers by Quarter



39.77K
Average of Balance

4014
Count of Customers

Count of Customers by Age Group

251

Median of Balance and Count of Year

