

Credit Card Transaction Report

Total Revenue
55.32M

Total Interest
7.84M

Amount
45M

Transaction
Count

Card_Category	Sum of Revenue	Sum of Interest_Earned	Sum of Total_Trans_Amt
Blue	4,61,39,397.74	64,95,887.74	36957875
Silver	55,86,332.28	8,12,081.28	4586746
Gold	24,54,072.16	3,73,784.16	2024078
Platinum	11,35,608.05	1,61,629.05	953314
Total	5,53,15,410.23	78,43,382.23	44522013

Q4

Q3

Q2

Q1

Week_Start_Date

All

Silver

Blue

Gold

Platinum

Low

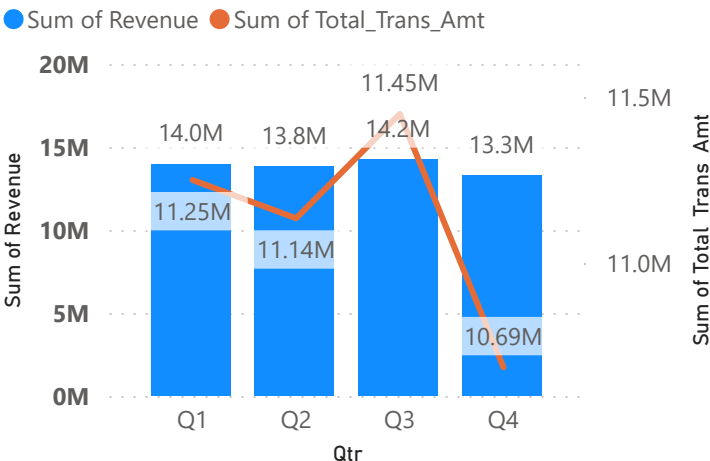
Mid

High

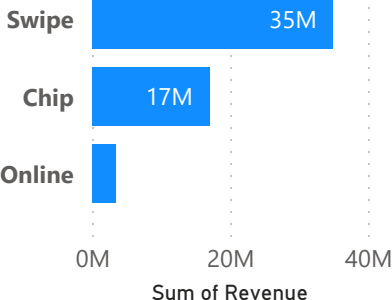
F

M

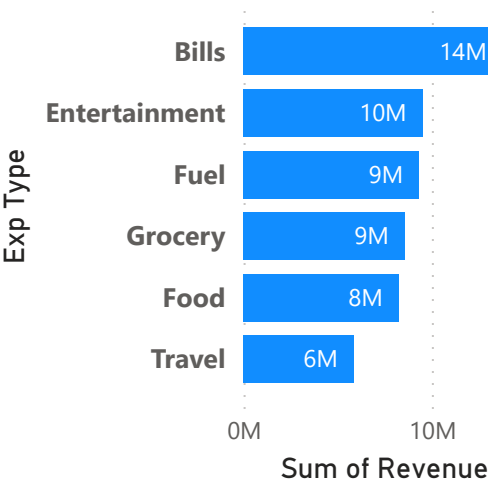
Qtr Revenue and Total_Trans_Amt by Qtr



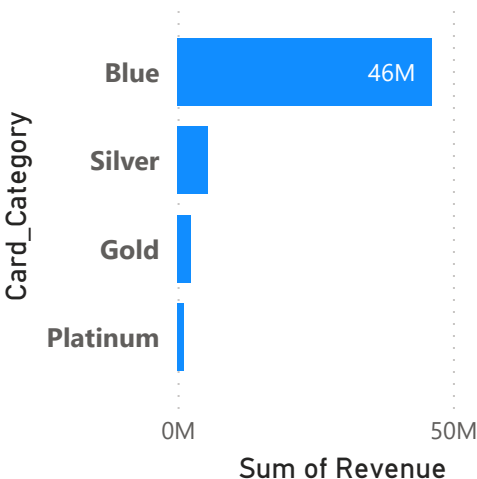
Revenue by Use Chip



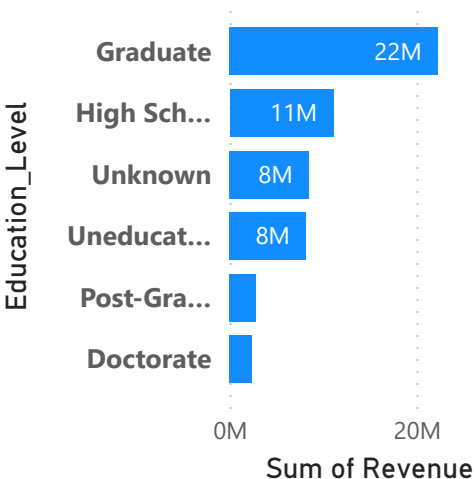
Revenue by Exp Type



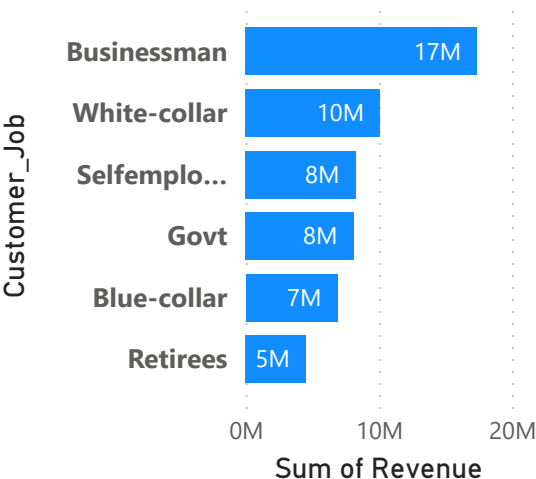
Revenue by Card_Category



Revenue by Education_Level



Revenue by Customer_Job



Credit Card Customer Report

Total Revenue
55.32M

Total Interest
7.84M

Income
576M

CC Satisfaction
32K

Q4

Q3

Q2

Q1

Week_Start_Date

All

Silver

Blue

Gold

Platinum

F
6K

M
4K

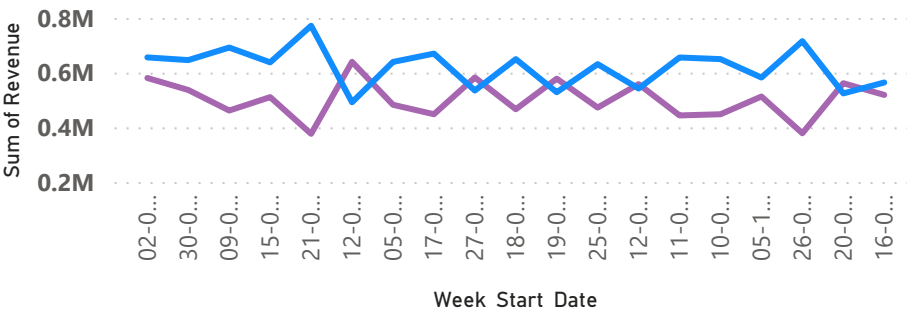
Swipe

Online

Chip

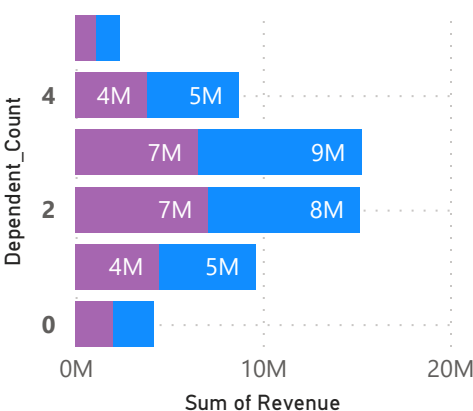
Revenue by Week Start Date and Gender

Gender ● F ● M



Revenue by Dependent

Gender ● F ● M

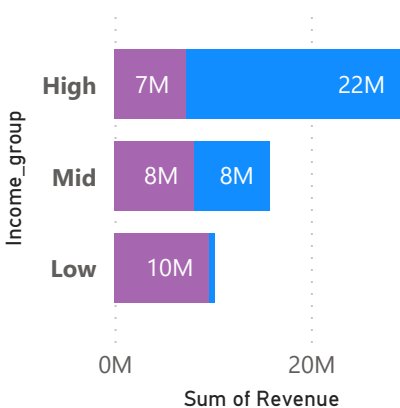


Customer_Job	Sum of Revenue	Sum of Income	Sum of Interest_Earned
--------------	----------------	---------------	------------------------

Businessman	1,73,87,832.31	186959919	25,39,390.31
White-collar	1,01,14,655.93	103930055	14,41,073.93
Selfemployeed	82,61,757.81	75313288	11,19,741.81
Govt	81,11,701.37	88773989	11,60,016.37
Blue-collar	69,04,278.57	72262158	9,52,800.57
Retirees	45,35,184.24	48675030	6,30,359.24
Total	5,53,15,410.23	575914439	78,43,382.23

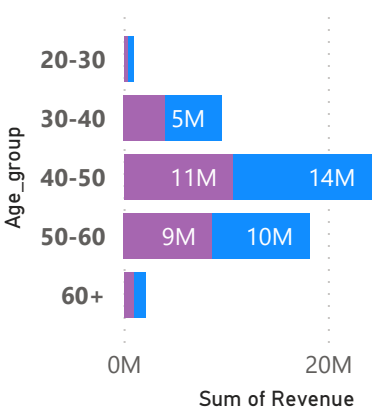
Revenue by Income_group

Gend... ● F ● M



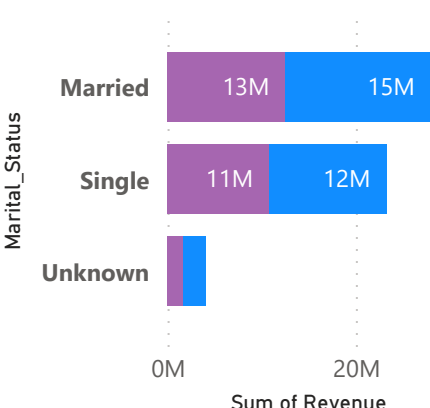
Revenue by Age Group

Gender ● F ● M



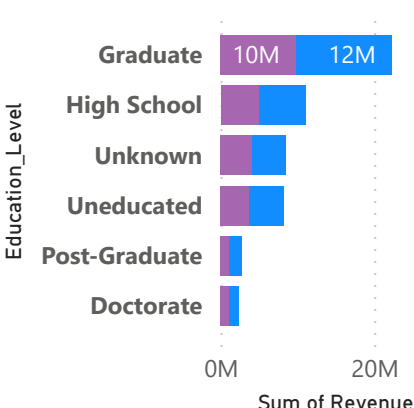
Revenue by Marital Status

Gender ● F ● M



Revenue by Education

Gender ● F ● M



Revenue by Top State

Gender ● F ● M

