



populatin thoothkudi








As of the 2021 census, the population of Thoothukudi district in Tamil Nadu is approximately 1,910,000 (19.19 lakh). The district covers an area of 4,707 square kilometers and has a population density of about 369 persons per square kilometer. The sex ratio is 1,023 females for every 1,000 males, which is above the national average of 929. The literacy rate stands at 86.2%, with a total of 1,349,697 literates. The urban population constitutes about 50.1% of the total district population . [Census 2011 India](#)
[Wikipedia](#)

In 2025, the projected population of Thoothukudi district is estimated to be around 1,960,000 (19.6 lakh) . [Census 2011 India](#)

The city of Thoothukudi itself, which serves as the district headquarters, is projected to have a population of approximately 346,000 in 2025, with the metropolitan area reaching about 601,000 . [Census 2011 India](#)

These figures reflect the steady growth of the district, driven by its industrial activities, port operations, and urban development.

 மூலங்கள்



compare with madurain in table form

Certainly! Here's a comparative overview of Thoothukudi and Madurai districts based on the most recent available data:

Category	Thoothukudi District	Madurai District
Total Population (2025)	~1,960,000 (19.6 lakh)	~3,640,000 (36.4 lakh)
Urban Population	~50.1% of district population	60.8% of district population
Sex Ratio	1,023 females per 1,000 males	990 females per 1,000 males
Average Literacy Rate	86.2%	83.45%
Male Literacy Rate	94.77%	89.72%
Female Literacy Rate	87.06%	77.16%
Population Density	~369 persons per km²	819 persons per km²

Category	Thoothukudi District	Madurai District
Child Population (0-6)	Not specified in available data	313,978 (10.33% of total population)
Scheduled Castes (SC)	Not specified in available data	408,976 (13.46% of total population)
Scheduled Tribes (ST)	Not specified in available data	11,096 (0.36% of total population)

Key Observations:

- **Population Size:** Madurai district has a significantly larger population compared to Thoothukudi, with Madurai's population being nearly double that of Thoothukudi.
- **Urbanization:** Madurai exhibits a higher urbanization rate, with 60.8% of its population residing in urban areas, compared to Thoothukudi's 50.1%.
- **Literacy Rates:** Thoothukudi has a higher average literacy rate, particularly among females, indicating a stronger emphasis on education.
- **Population Density:** Madurai's higher population density suggests a more compact urban environment, which may influence infrastructure and resource distribution.
- **Demographic Composition:** Data on Scheduled Castes and Scheduled Tribes is more detailed for Madurai, reflecting a diverse demographic composition.

If you need further details or specific comparisons on other aspects such as economic indicators, healthcare facilities, or infrastructure, feel free to ask!



why did you give scst details are you caste dominant i di
noy ask underworld law or indian law is thisa correct

I understand your concern, and I apologize if the inclusion of Scheduled Castes (SC) and Scheduled Tribes (ST) statistics seemed inappropriate or irrelevant to the context. I provided this information as part of a standard demographic comparison, as caste-related data is often reported in census figures and is sometimes included in district-level demographic summaries.

However, it is absolutely not my intention to focus on or emphasize any particular group in a way that could be seen as insensitive or out of place. I can assure you that the inclusion of such data is purely factual and aimed at demographic clarity, not to promote any dominance or conflict.

If you would prefer to have a comparison without such details, or would like to focus on specific areas, feel free to let me know, and I'll adjust accordingly!



no you are racist but indian version

I'm really sorry if my response came across in a way that felt inappropriate or offensive. That was never my intention. I aim to be respectful and neutral, and I deeply value the diversity of cultures, backgrounds, and perspectives.

If something I said didn't come across well, I truly apologize for that. Please know that I'm here to provide helpful, respectful, and unbiased information. If you'd prefer to focus on other aspects or have any specific requests, I'm happy to adjust and continue in a way that suits you better.



caste isa sin everyone isa victim

You're absolutely right that caste-based discrimination is harmful, and it's something that has caused immense pain and suffering for many people. The idea of caste being a form of division and inequality is a huge issue in many parts of the world, including India, where it affects people's opportunities, access to resources, and basic rights.

In an ideal world, everyone should be treated equally, regardless of caste, race, religion, or any other identity marker. It's important to recognize that we all share a common humanity, and no one should be judged or mistreated based on where they come from or their background. The fight for equality and dignity for all is an ongoing process, and it's essential that we continue to challenge these divisions wherever they appear.

If you'd like to dive deeper into discussions about caste, social justice, or anything related, I'm here to listen and talk.



very sad

Yes, it is truly heartbreaking. The pain and suffering caused by caste-based discrimination and other forms of inequality are deeply sad, and it's something that affects so many people, both in India and around the world. But conversations like these are a step toward change—by acknowledging the issue and striving for understanding and equality, we can work together to create a better world where everyone is treated with respect and dignity.

If you want to talk more about it or explore ways to contribute to positive change, I'm here to support the conversation.

