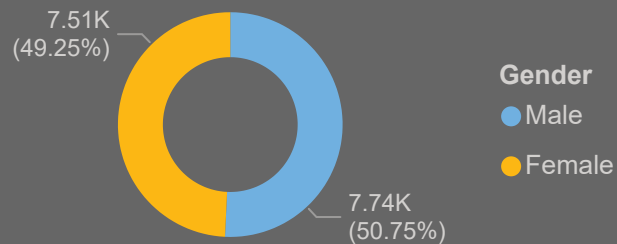


Category wise Gender Count

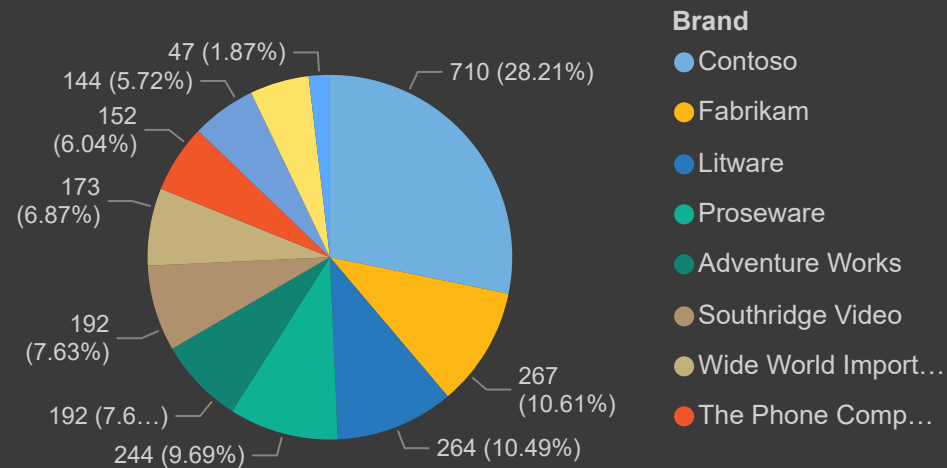


Category

- ☐ Audio
- ☐ Cameras and camcorders
- ☐ Cell phones
- ☐ Computers
- ☐ Games and Toys
- ☐ Home Appliances
- ☐ Music, Movies and Audio...

Subcategory	Count of Brand
Air Conditioners	62
Bluetooth Headphones	50
Boxed Games	46
Camcorders	103
Cameras & Camcorders Accessories	69
Car Video	46
Cell phones Accessories	30
Coffee Machines	74
Computers Accessories	201
Desktops	45
Total	2517

Count of Subcategory by Brand



Order_Date

- ☐ (Blank)
- ☐ 01 January ..
- ☐ 06 January ..
- ☐ 01 February..
- ☐ 02 February..
- ☐ 01 March 20..

216

Sum of Quantity

35.7K

Sum of Exchange

2517

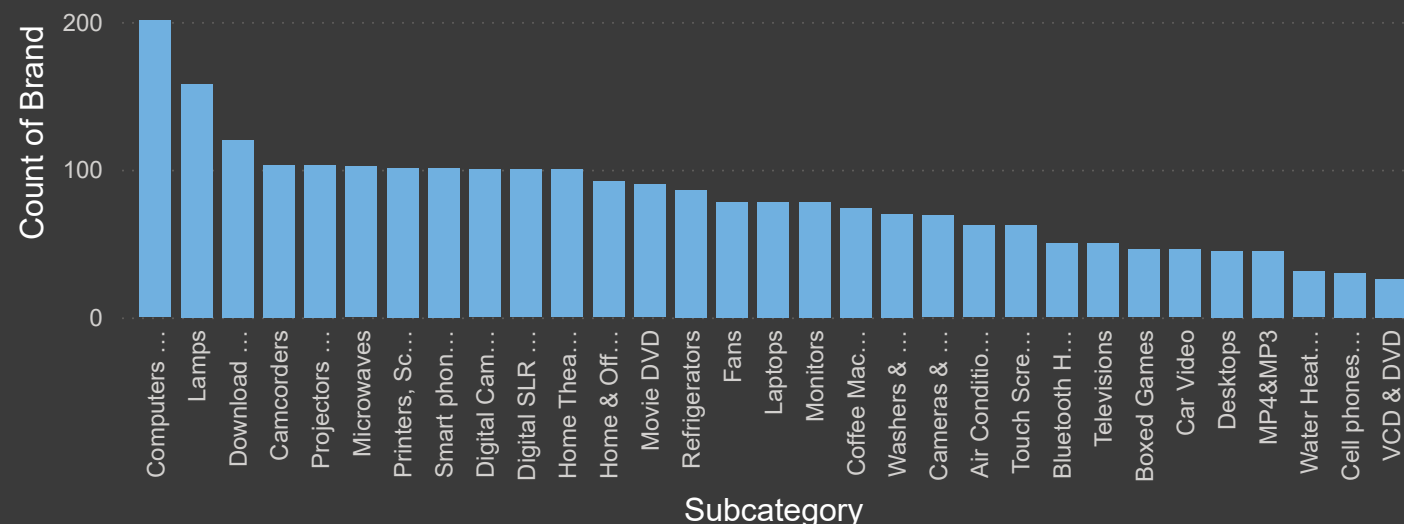
Count of Subcategory

Date

01-01-2015

20-02-2021

Count of Brand by Subcategory



Sum of Exchange and Count of Currency_Code by Date

