

lok sabha analysis 2019

Sheet 1

Total winners
539

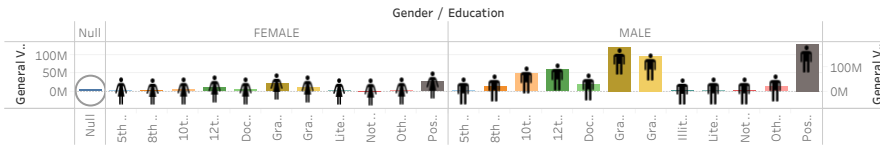
Sheet 2

Total criminal cases
2,018

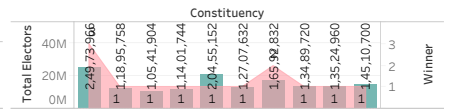
Sheet 3

Total votes
59,42,40,703


Sheet 4



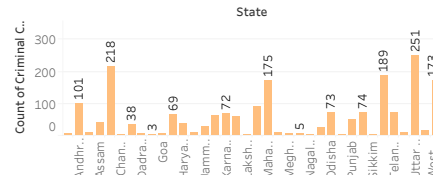
Sheet 8



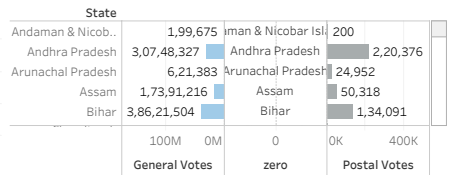
Sheet 5



Sheet 7



Sheet 6

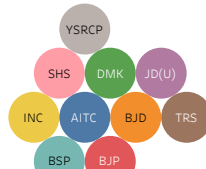


Sheet 10

Category	Education							
	Null	5th Pass	8th Pass	10th Pa..	12th Pa..	Doctora..	Gradua..	Gradua..
Null	0							
GENERAL		2	8	35	49	17	103	73
SC		1	3	8	10	6	18	12
ST		1	1	2	10	0	11	14

top n
10

Sheet 9



Sheet 11

