



## NEXT GEN EMPLOYABILITY PROGRAM

Creating a future-ready workforce

Team Members

.....

Student Name : Sakthi Shree V

Student ID : au613021104083

College Name

.....

VIVEKANANDHA COLLEGE OF  
TECHNOLOGY FOR WOMEN

# CAPSTONE PROJECT SHOWCASE

## Project Title

**Notes Sharing Web Application using Django Framework**

Abstract | Problem Statement | Project Overview | Proposed Solution |  
Technology Used | Modelling & Results | Conclusion

## Abstract

Our project focuses on creating an innovative notes sharing web application utilizing Python and Django technologies. The platform provides a centralized hub for users to create, share, and collaborate on notes, fostering a dynamic learning ecosystem. With a focus on user privacy and data security, the application employs robust encryption and access control mechanisms, ensuring confidentiality and integrity of shared content.

## Problem Statement

**Access Control and Permissions** : Implement access control and permission management functionalities, allowing users to control who can view, edit, and share their notes, ensuring privacy and data security.

## Project Overview

The proposed solution aims to develop a robust notes sharing web application using Python with the Django framework. This application will facilitate seamless sharing and collaboration on notes among users, providing a user-friendly interface and robust security measures.

Our Notes Sharing Web Application built on Python with the Django framework has laid a strong foundation for collaborative note-taking and sharing. However, to ensure its continued relevance and competitiveness in the ever-evolving landscape of digital collaboration tools, we propose several future enhancements aimed at enriching user experience, enhancing functionality, and optimizing performance.

## Proposed Solution

- ✓ Implement a robust search functionality allowing users to easily find specific notes based on keywords, tags, or categories.
- ✓ Provide users with customizable profiles where they can manage their preferences, view shared notes, and connect with other users.
- ✓ Employ best practices for security, including encryption of sensitive data, protection against common web vulnerabilities such as CSRF and XSS attacks, and secure storage of user credentials.
- ✓ Develop a responsive web design ensuring the application is accessible and functional across various devices and screen sizes.
- ✓ Provide an admin dashboard with tools to manage users, monitor activity, and moderate content.

## Technologies Used

### Frontend



### Backend



## Modelling & Results

- **Python:** Utilize Python as the primary programming language for backend development due to its simplicity, versatility, and extensive libraries.
- **Django Framework:** Leverage the Django framework for rapid development, built-in security features, and scalability.
- **HTML/CSS/JavaScript:** Use these technologies for frontend development to create an intuitive and interactive user interface.
- **SQLite/PostgreSQL:** Employ SQLite during development for its simplicity and switch to PostgreSQL for production for better scalability and performance.
- **RESTful API:** Develop a RESTful API to facilitate communication between the frontend and backend, enabling seamless integration with other platforms and services.



## Home Page

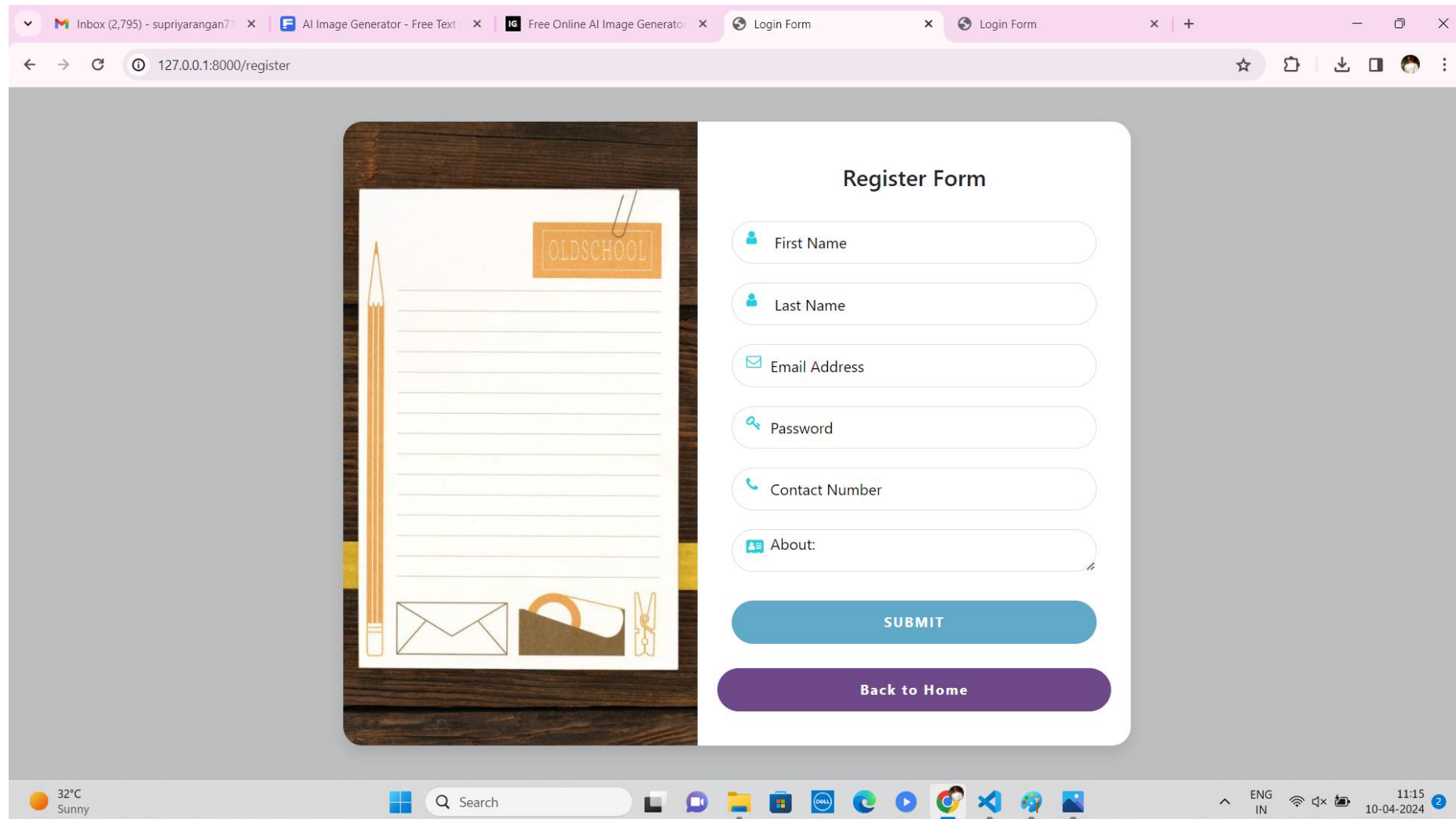
Notes Sharing App

[Home](#) [About](#) [Registration](#) [Login](#)

*"Sharing Made Easy"*

A blurred background image showing a laptop keyboard and two pens resting on a desk, with the text "Sharing Made Easy" overlaid in a cursive font.

## SignUp Page

A screenshot of a web browser displaying a 'Register Form' page. The browser's address bar shows '127.0.0.1:8000/register'. The page features a large illustration of a wooden desk with a notepad, a pencil, and a paperclip. The notepad has a yellow sticky note that says 'OLDSCHOOL'. To the right of the illustration is a 'Register Form' with the following fields: 'First Name', 'Last Name', 'Email Address', 'Password', 'Contact Number', and 'About:'. Below these fields are two buttons: a blue 'SUBMIT' button and a purple 'Back to Home' button. The browser's taskbar at the bottom shows the Windows logo, a search bar, and various application icons. The system tray on the right indicates the temperature is 32°C, it is sunny, and the time is 11:15 on 10-04-2024.



## Login Page

Browser tabs: Login Form, mail.google.com

Address bar: 127.0.0.1:8000/user\_login

### Login

Email Address

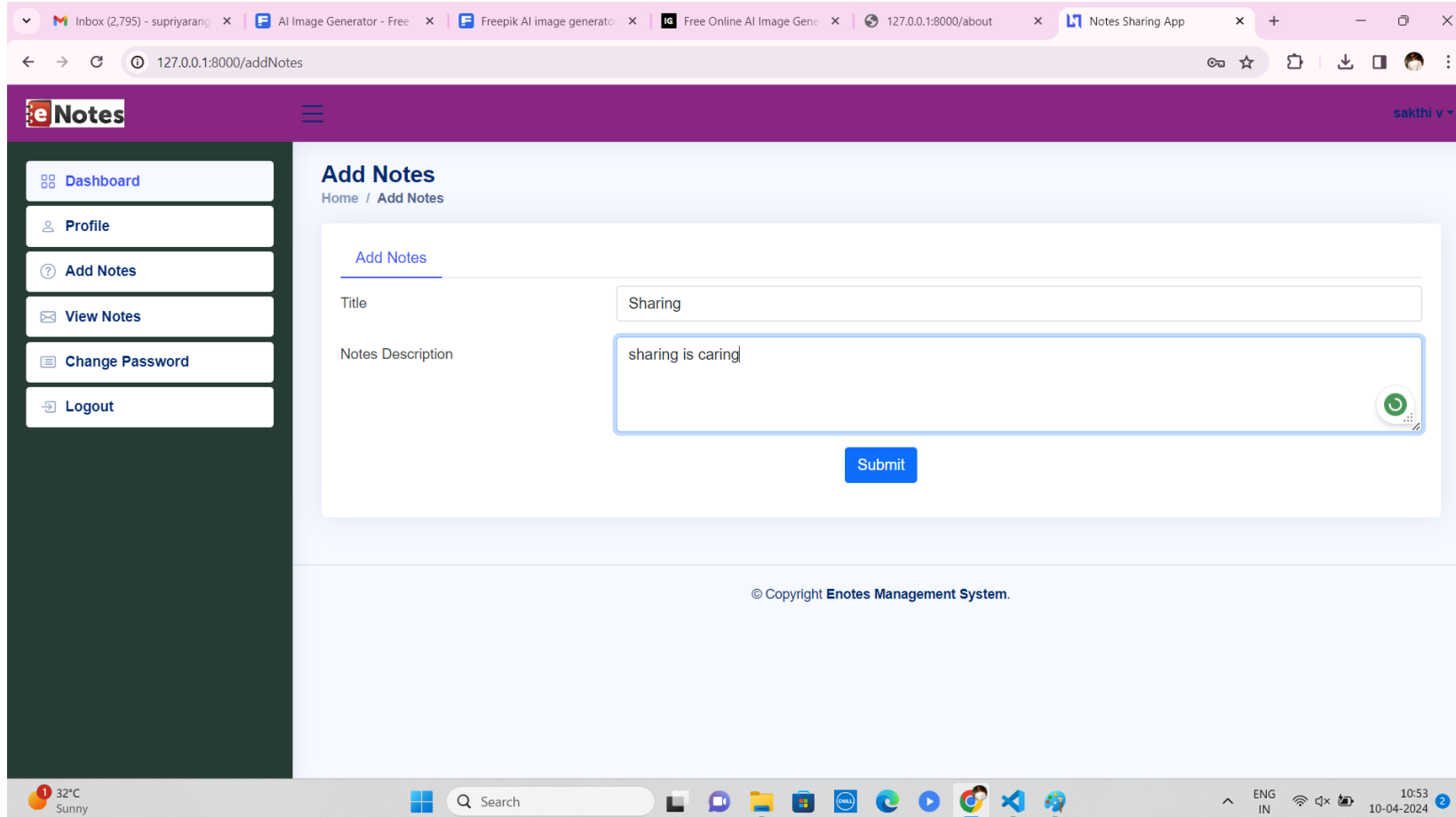
Password

LOGIN

Back to Home

Don't have an account? [Register here](#)

## Files Uploading Page



The screenshot displays a web browser window with multiple tabs open, including 'Inbox (2,795) - supriyara...', 'AI Image Generator - Free', 'Freepik AI image generato...', 'Free Online AI Image Gene...', '127.0.0.1:8000/about', and 'Notes Sharing App'. The address bar shows '127.0.0.1:8000/addNotes'. The web application, 'eNotes', has a purple header with a user profile 'sakthi v'. A dark green sidebar on the left contains navigation links: 'Dashboard', 'Profile', 'Add Notes', 'View Notes', 'Change Password', and 'Logout'. The main content area is titled 'Add Notes' with a breadcrumb 'Home / Add Notes'. It features a form with two input fields: 'Title' (containing 'Sharing') and 'Notes Description' (containing 'sharing is caring'). A blue 'Submit' button is positioned below the description field. A green circular icon with a white arrow is located at the bottom right of the description field. The footer of the page reads '© Copyright Enotes Management System.' The Windows taskbar at the bottom shows the system clock as 10:53 on 10-04-2024, along with weather information (32°C Sunny) and various application icons.

**eNotes** sakthi v

**Add Notes**  
Home / Add Notes

Add Notes

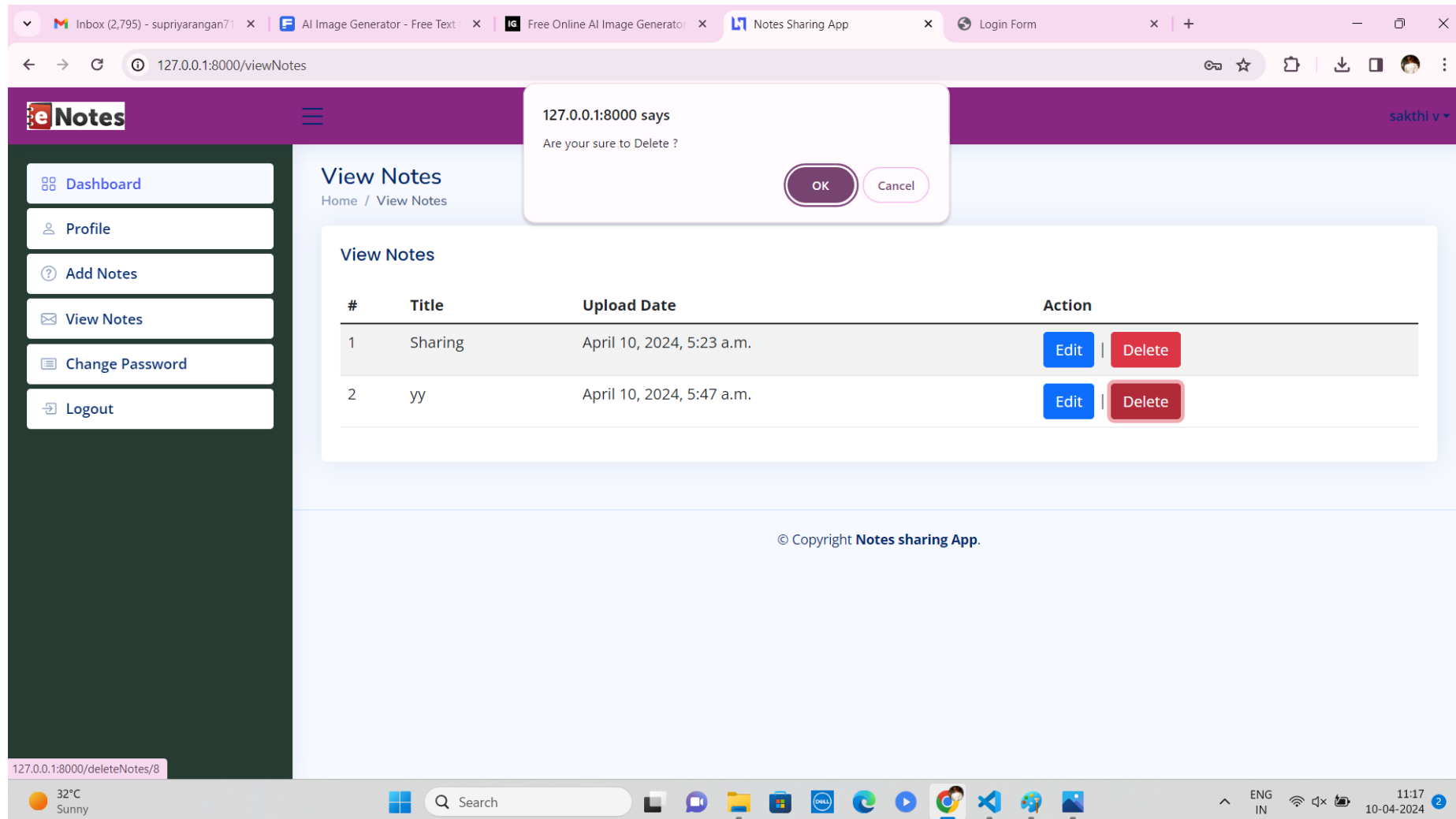
Title: Sharing

Notes Description: sharing is caring

Submit

© Copyright Enotes Management System.

## Files Deleting Page



The screenshot displays the 'Notes Sharing App' interface. A confirmation dialog box is open, asking 'Are you sure to Delete?' with 'OK' and 'Cancel' buttons. The background shows the 'View Notes' page with a table of notes.

**View Notes**  
Home / View Notes

#	Title	Upload Date	Action
1	Sharing	April 10, 2024, 5:23 a.m.	<a href="#">Edit</a> <a href="#">Delete</a>
2	yy	April 10, 2024, 5:47 a.m.	<a href="#">Edit</a> <a href="#">Delete</a>

© Copyright Notes sharing App.

127.0.0.1:8000/deleteNotes/8

## Future Enhancements

### Personalization and Customization:

1. Enable users to personalize their note-taking experience by customizing themes, layouts, and preferences.
2. Allow users to create custom categories, tags, or folders to organize their notes more efficiently.

### Offline Access and Sync:

1. Develop an offline mode feature, allowing users to access and edit notes even when not connected to the internet.
2. Implement synchronization mechanisms to automatically sync changes made offline once the user reconnects to the internet.

## Conclusion

The Notes Sharing Web Application is poised to revolutionize the way users create, manage, and share notes online. With its intuitive interface, powerful features, and robust architecture, the application promises to streamline workflows, foster collaboration, and elevate productivity. Through continuous improvement and user feedback, we aim to create a platform that meets the evolving needs of our users and remains a valuable tool for personal and professional use.

**Thank You !**