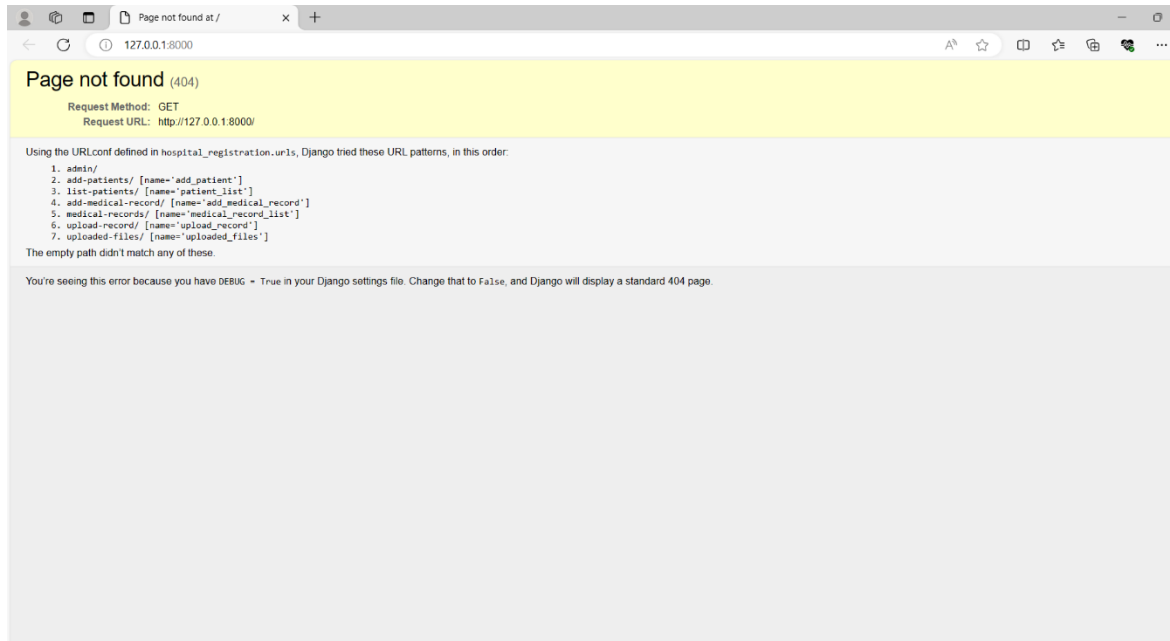


# Output\_task\_5

<http://127.0.0.1:8000/>

**Description:** This is where I start managing my patients. It's like the main hub where I can access all the features.



<http://127.0.0.1:8000/add-patients/>

**Description:** Use this page to add new patients. I simply fill out the form with patient details and submit to save them.

The screenshot shows a web browser window with the address bar displaying `127.0.0.1:8000/add-patients/`. The page title is "Add Patient". The form contains the following fields:

- Name:
- Age:
- Gender:
- Email:
- Phone number:
- Address:

At the bottom of the form is a blue "Submit" button.

When fill the form and click the submit button it redirects to list-patient to display the list of entered patient.

<http://127.0.0.1:8000/list-patients/>

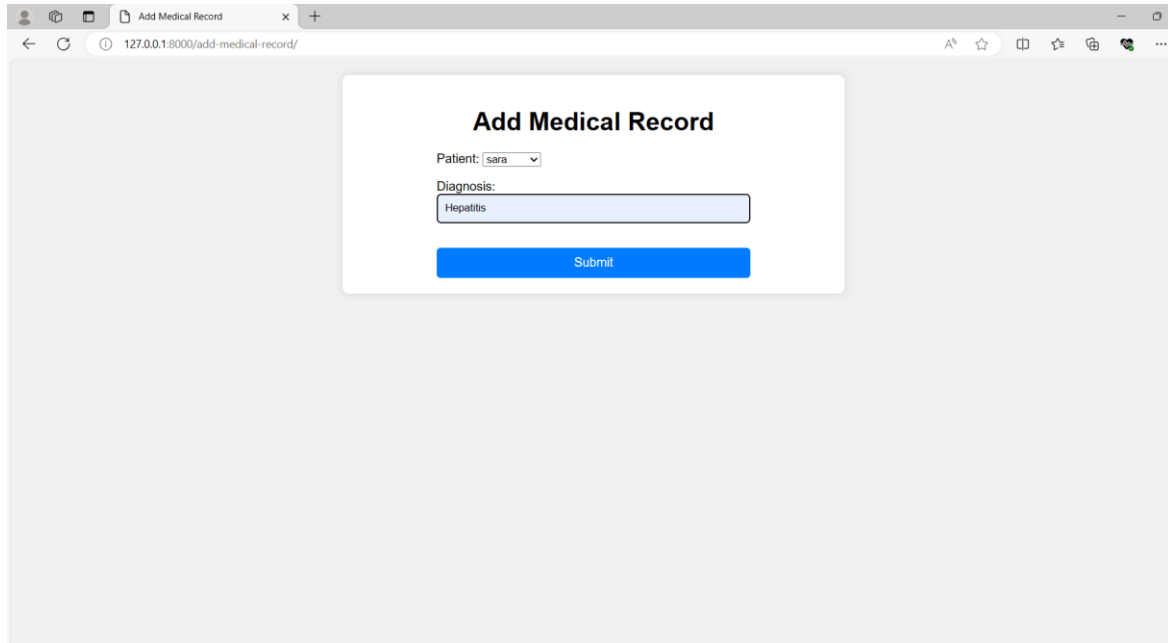
**Description:** Here, I can see a list of all the patients I've added. It's like my personal address book for patients.

The screenshot shows a web browser window with the address bar displaying `127.0.0.1:8000/list-patients/`. The page title is "Patient List". It displays a table with the following data:

Name	Age	Gender	Email	Phone Number	Address
Noora	23	female	saleejasall21@gmail.com	+917510873090	Sajid Manzil, Kottamkara, Chandanathope, P.O, Kollam, Kerala- 691014
saleejas	22	female	saleejasall21@gmail.com	+917510873090	Sajid Manzil, Kottamkara, Chandanathope, P.O, Kollam, Kerala- 691014
reshma	22	female	resh@gmail.com	+91751	saleeja manzil
sara	22	female	sara@gmail.com	1111111	qwswdefrghjklkjhgfdsaSDFGHJKHGFD

<http://127.0.0.1:8000/add-medical-record/>

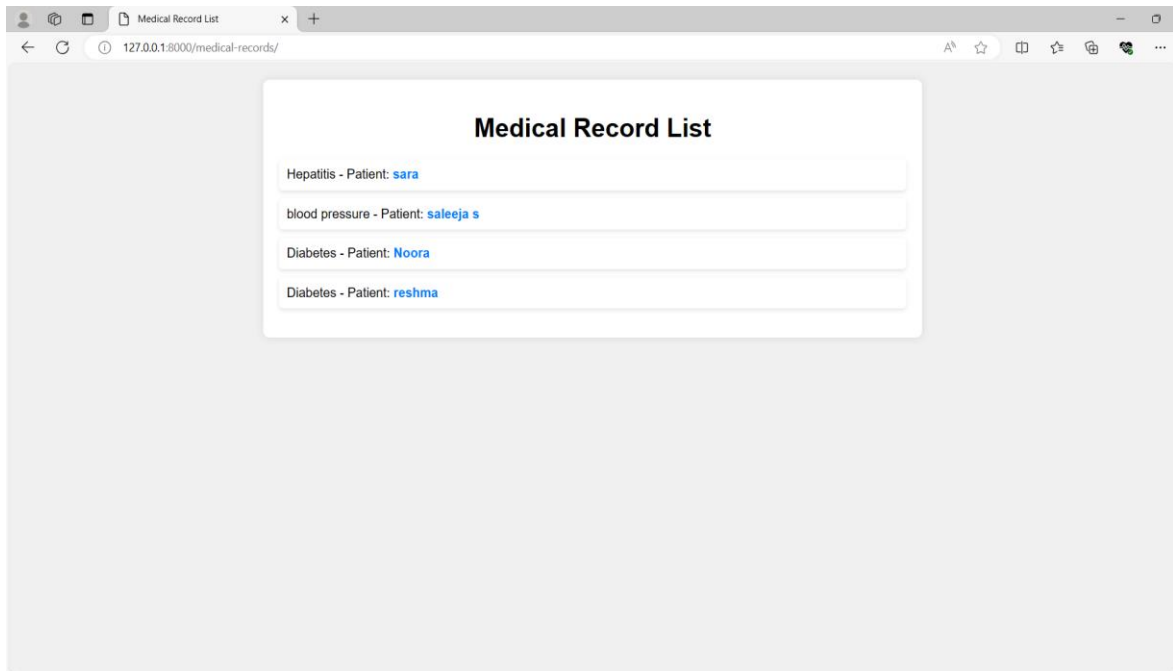
**Description:** I use this page to add medical records for my patients. After inputting details like diagnosis and treatment, I submit to save the record.

A screenshot of a web browser displaying a form titled "Add Medical Record". The form is centered on a light gray background. It contains a dropdown menu for "Patient:" with "sara" selected, a text input field for "Diagnosis:" containing the word "Hepatitis", and a blue "Submit" button at the bottom. The browser's address bar shows the URL "127.0.0.1:8000/add-medical-record/".

When I fill the form and click the submit button it redirects to display the entered medical report.

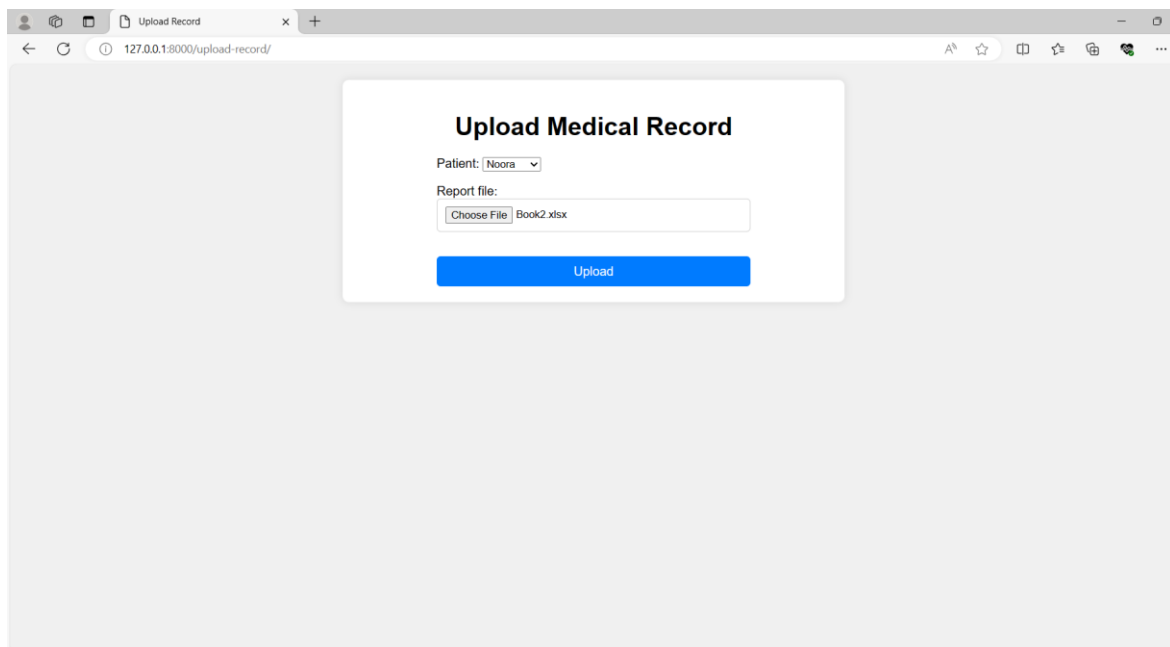
<http://127.0.0.1:8000/medical-records/>

**Description:** This is where I can see all the medical records I've added. It helps me keep track of my patients' medical history.



<http://127.0.0.1:8000/upload-record/>

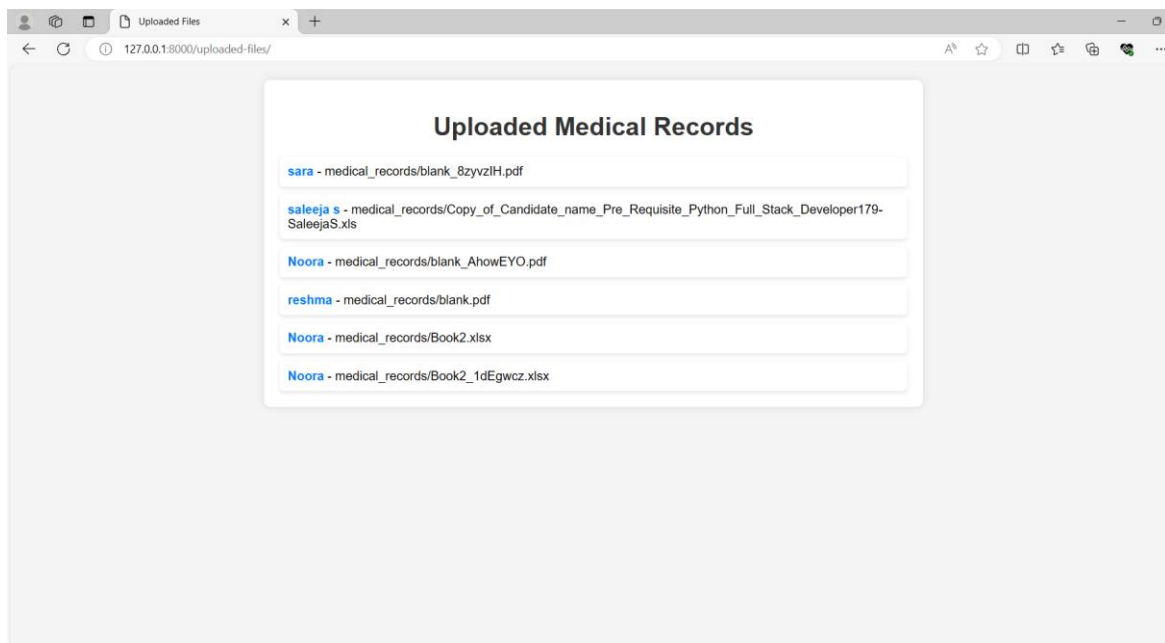
**Description:** If I have files like scans or reports related to medical records, I can upload them here. It's convenient for attaching files to specific records.



When we fill the form and click the submit button it redirects to display the uploaded file.

<http://127.0.0.1:8000/uploaded-files/>

**Description:** Here, I can view a list of all the files I've uploaded. It's like my personal file storage for medical documents and related files.



For code details:

[https://github.com/saleeja/Django\\_forms\\_task\\_5](https://github.com/saleeja/Django_forms_task_5)