

Road ACCident Analysis

Road Surface


snow/ice


weather condition


rain


CY CASUALTIES	CY Accidents	CY FATAL CASUALTIES	CY Serious CASUALTIES	CY Slight CASUALTIES
395.0	293.0	2.0	48.0	345.0
28.2%	31.4%	-75.0%	-2.0%	34.2%


casualties by vehicle type


Agricultural

bike

BUS

CAR

Other

VAN

2

21

18

309

2

43

