

BIKE SALES DASHBOARD

Marital Status

Married

Single

Region

Europe

North America

Pacific

Education

Bachelors

Graduate Degree

High School

Partial College

Partial High School

Cars

0

1

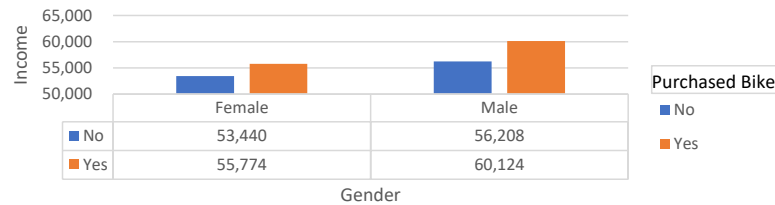
2

3

4

Average Income

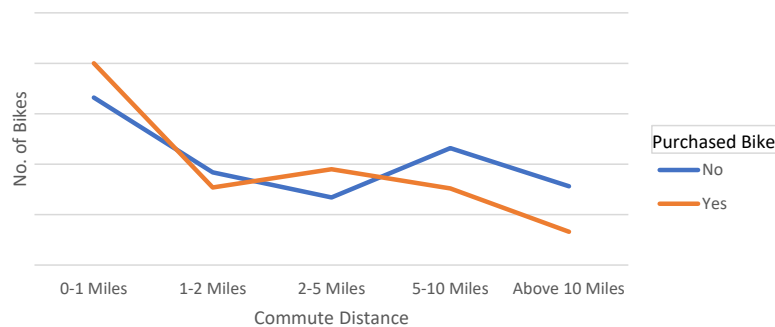
Avg Income Per Purchase by Gender



Gender

Count of Purchased Bike

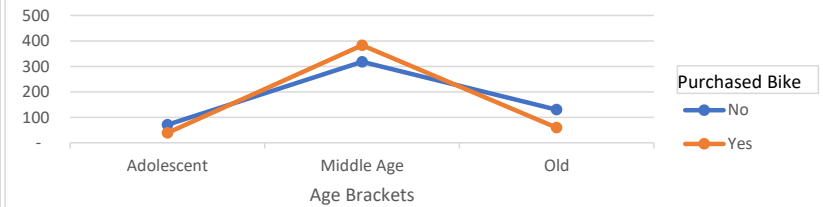
Bikes Purchased by Commute



Commute Distance

Count of Purchased Bike

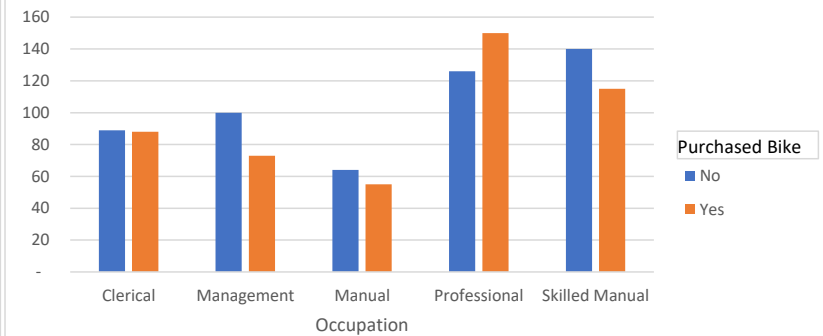
Bikes Purchased by Age



Age Brackets

Count of Purchased Bike

Bikes Purchased by Occupation



Occupation

BIKE SALES DASHBOARD

Marital Status

Married

Single

Region

Europe

North America

Pacific

Education

Bachelors

Graduate Degree

High School

Partial College

Partial High School

Cars

0

1

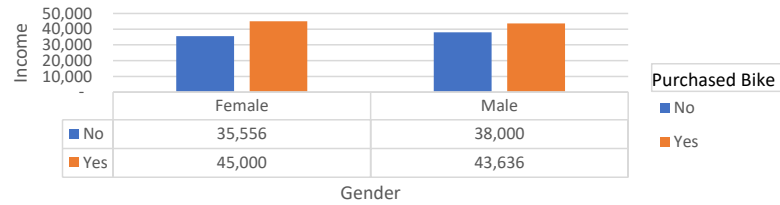
2

3

4

Average Income

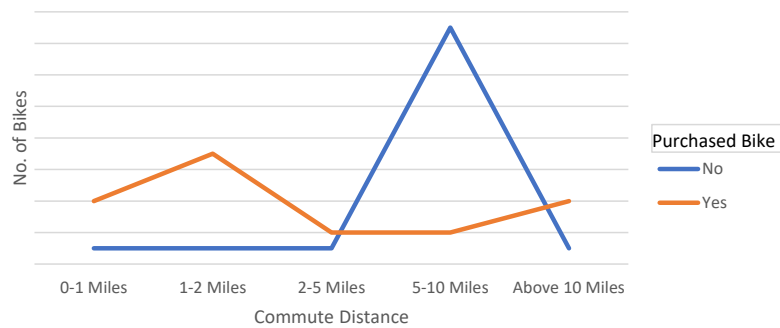
Avg Income Per Purchase by Gender



Gender

Count of Purchased Bike

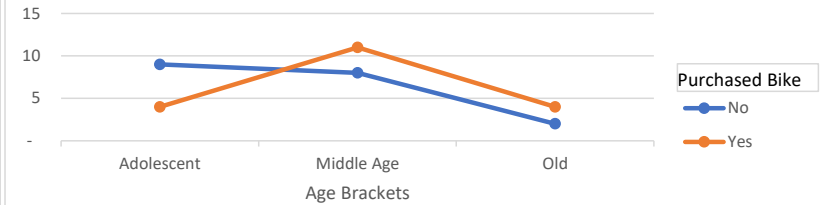
Bikes Purchased by Commute



Commute Distance

Count of Purchased Bike

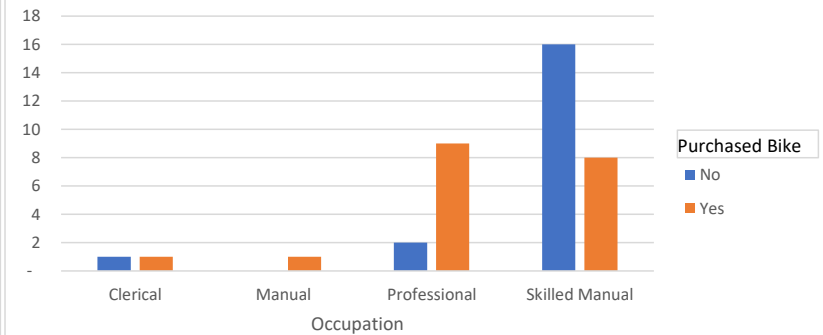
Bikes Purchased by Age



Age Brackets

Count of Purchased Bike

Bikes Purchased by Occupation



Occupation

BIKE SALES DASHBOARD

Marital Status

Married

Single

Region

Europe

North America

Pacific

Education

Bachelors

High School

Partial College

Partial High School

Graduate Degree

Cars

0

1

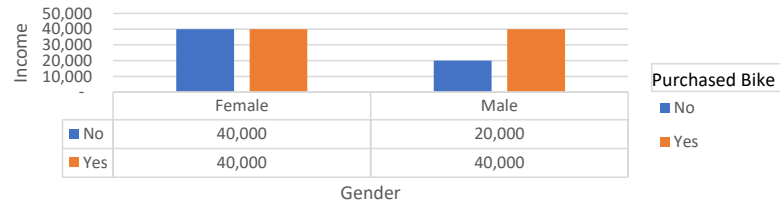
2

4

3

Average Income

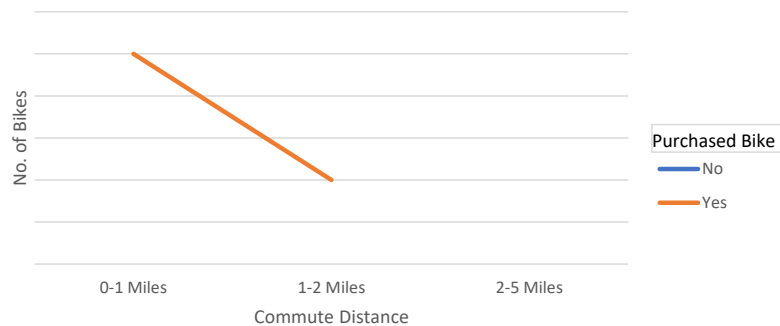
Avg Income Per Purchase by Gender



Gender

Count of Purchased Bike

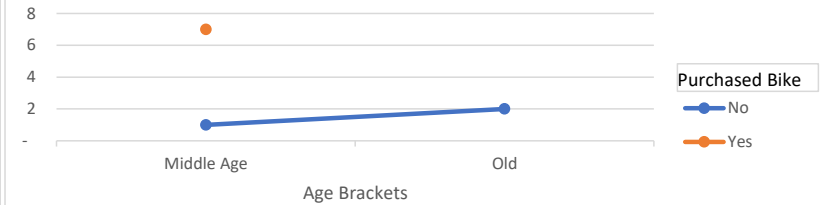
Bikes Purchased by Commute



Commute Distance

Count of Purchased Bike

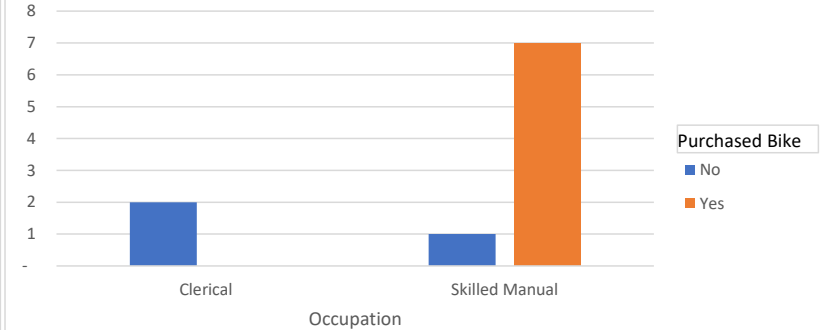
Bikes Purchased by Age



Age Brackets

Count of Purchased Bike

Bikes Purchased by Occupation



Occupation