



BANKING DASHBOARD

LOAN DEPOSIT

DEPOSIT ANALYSIS

Joining Year

2013

2018

2019

2020

2021

Gender

Female

Male

Total Clients

3000



Total Loan

4.38bn



Total Deposit

3.77bn



Checking Accounts

963.28M



Savings Accounts

698.73M



Business Lending

2.60bn



Banking Relationship

Commercial

Insitutional

Private Bank

Retail

Gender

Female

Male

Investment Advisor

All

Total Loan

4.38bn

Bank Loan

1.77bn

Business Lending

2.60bn

CC Balance

9.53M

Bank Loan by BR

Sum of Bank Loans

BR Name

Bank Loan by Occupation

Occupation

Sum of Bank Loans

Bank Loan by Income Band

383.47M (21.61%)

942.49M (53.12%)

448.19M (25.26%)

Income Band

Med

Low

High

Bank Loan by Nationality

Sum of Bank Loans

Nationality

HOME

LOAN ANALYSIS

DEPOSIT ANALYSIS

2013

2018

2019

2020

2021

Banking Relationship

Commercial

Insitutional

Private Bank

Retail

Gender

Female

Male

Investment Advisor

All

Total Deposit

3.77bn

Bank Deposit

2.01bn

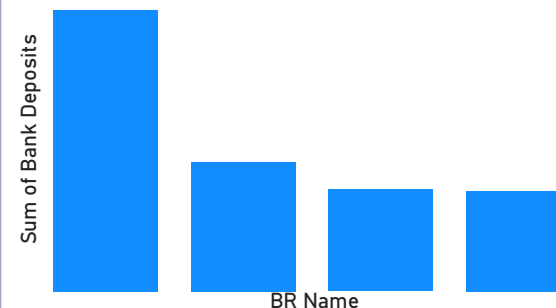
Saving Account Amt

698.73M


Checking Account Amt

963.28M

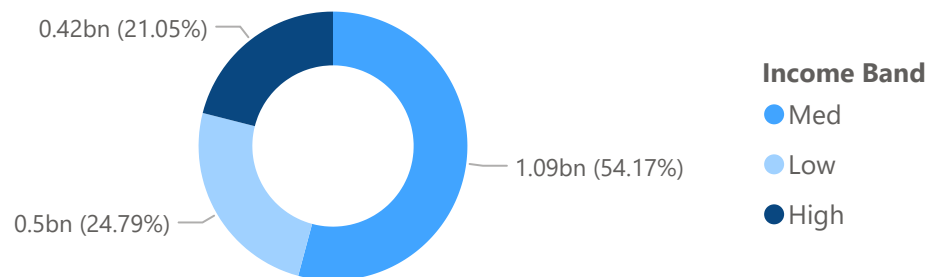
Bank Deposit by BR



Bank Deposit by Occupation



Bank Deposit by Income Band



Bank Deposit by Nationality

