

# Credit Card Transaction Report

Revenue

57M

Amount

45.5M

Total Interest

8.0M

Count

667.2K

Card_Category	Sum of Revenue	Sum of Total_Trans_Amt	Sum of Interest_Earned
Platinum	1135608	953314.0	161629.1
Gold	2533682	2091362.0	384755.2
Silver	5659109	4647596.0	821923.0
Blue	47188612	37840749.0	6614172.6
Total	56517011	45533021.0	7982479.8

Q4

Q3

Q2

Q1

Week Start Date

All

F

M

Gold

Silver

Blue

Platinum

Low

Med

High

Revenue by Use Chip

Swipe

36M

Chip

17M

Online

4M

Revenue by Card Type

Blue

47M

Silver

6M

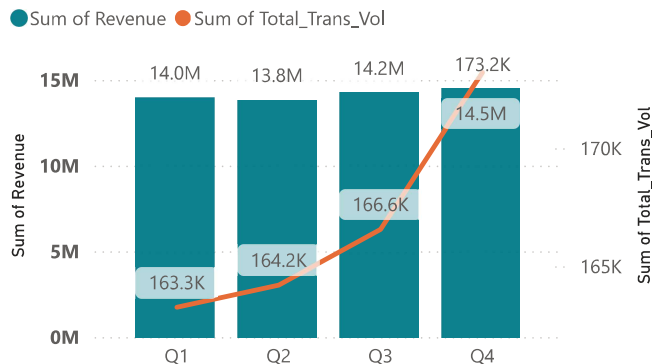
Gold

3M

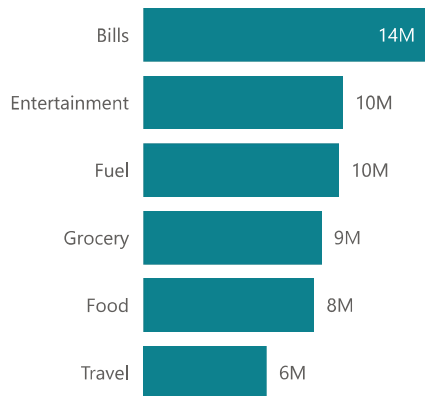
Platinum

1M

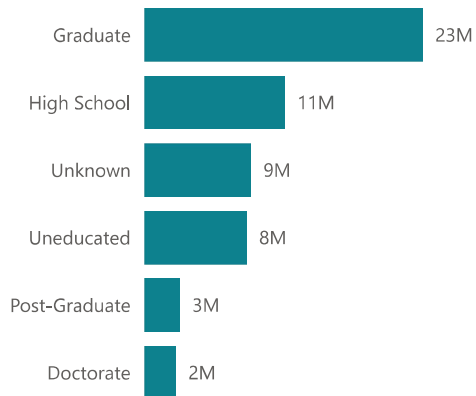
QTR Revenue and Total Trans Count



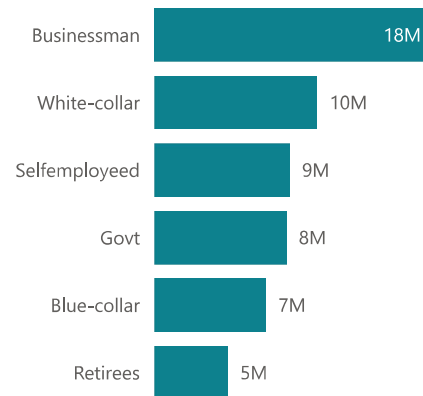
Revenue by Exp Type



Revenue by Education Type



Revenue by Job Type



# Credit Card Customer Report

Revenue

57M

Income

588M

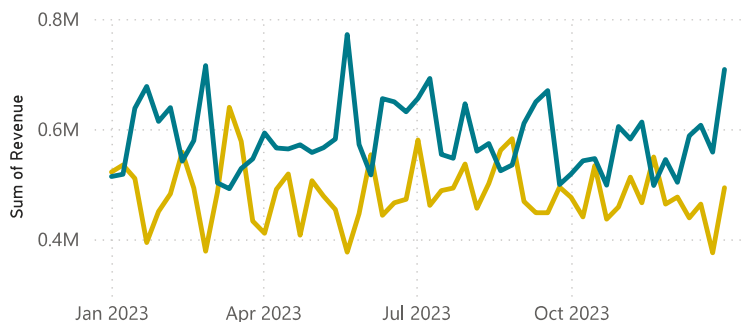
Total Interest

8.0M

CSS

3.19

Revenue by Week



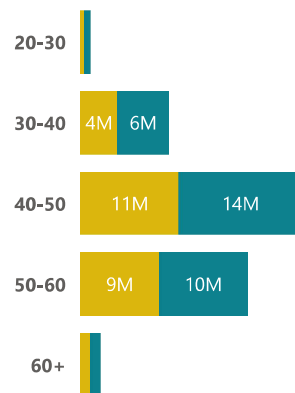
Q4

Q3

Q2

Q1

Revenue by Age Group



M

31M

F

26M

Week Start Date

All

Swipe

Online

Chip

Gold

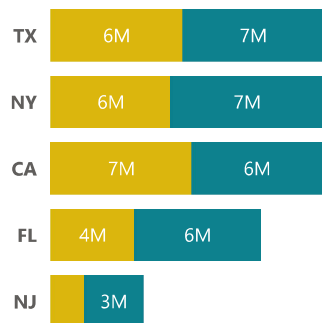
Silver

Blue

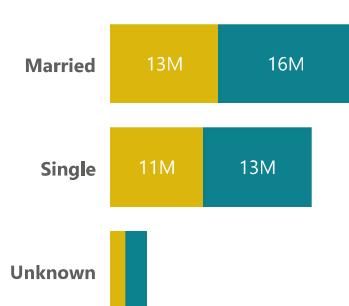
Platinum

Customer_Job	Sum of Revenue	Sum of Income	Sum of Interest_Earned
Retirees	4617448	49619308	641692.2
Blue-collar	7040606	73516911	967751.4
Govt	8335534	90834727	1182230.8
Selfemployed	8542826	77659931	1141510.4
White-collar	10283124	105618475	1464690.9
Total	56517011	587599783	7982479.8

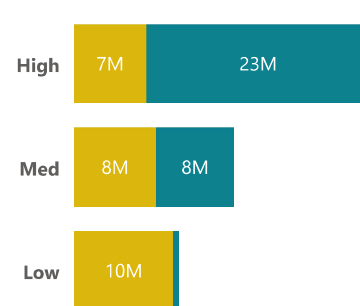
Top 5 States



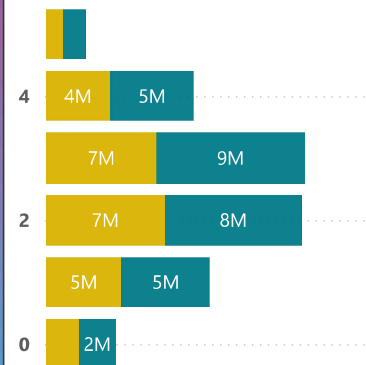
Revenue by Martial Status



Revenue by Income Group



Revenue by Dependent Count



Revenue by Edu Level

