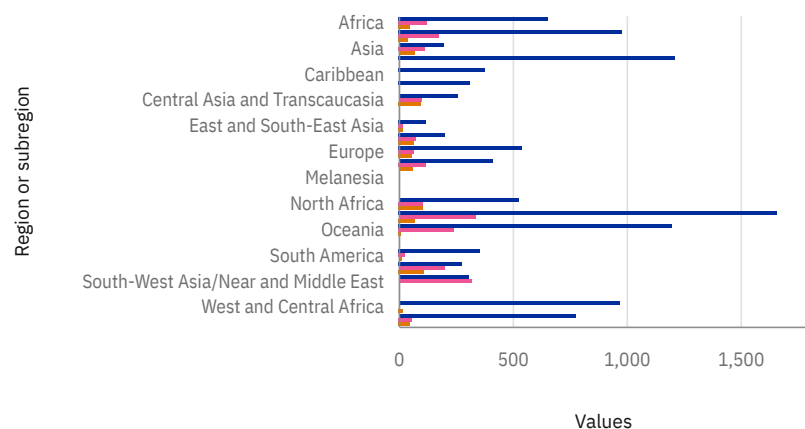


Tab 1

Usage percentage of Cannabis,Opioids,Opiates

Measures

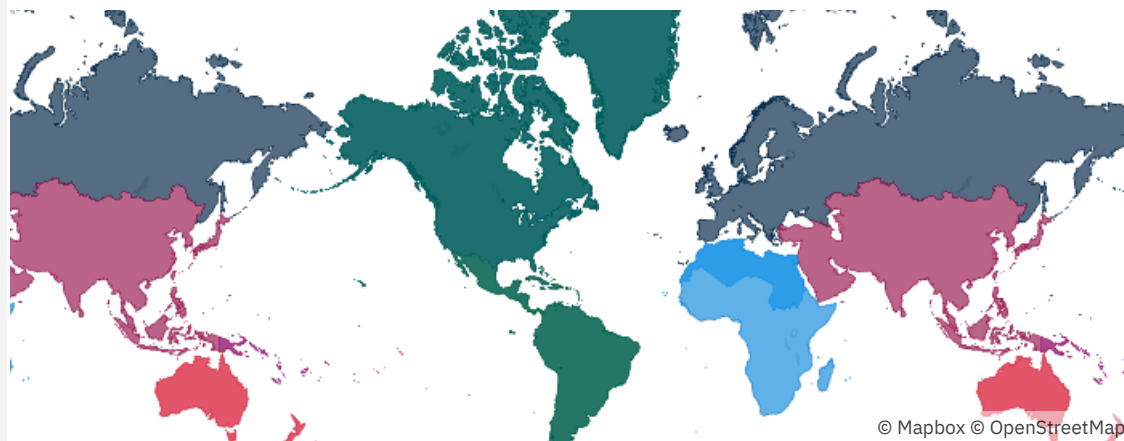
- Prevalence (percentage) Best esti...
- Opioids Prevalence (percentage) ...
- Opiates Prevalence (percentage) ...



Region or subregion for Region or subregion regions

Region or subregion

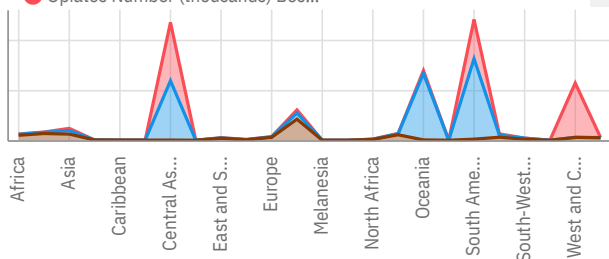
- Africa
- Polynesia
- Australia and New Zealand
- South America
- North Africa
- Micronesia
- Americas
- Asia
- North America
- Oceania
- Europe
- Melanesia



average

Measures

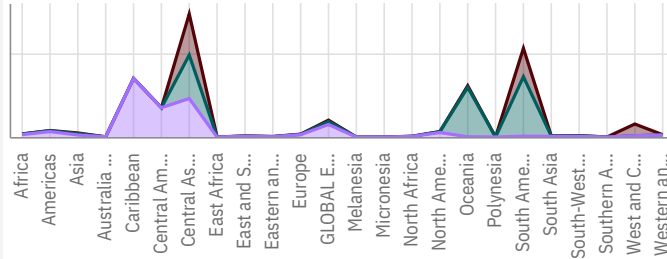
- Cannabis Number (thousands) Be...
- Opioids Number (thousands) Best...
- Opiates Number (thousands) Bes...



lower

Measures

- Cannabis Number (thousands) Lo...
- Opioids Number (thousands) Lower
- Opiates Number (thousands) Lower



upper

Measures

- Cannabis Number (thousands) Up...
- Opioids Number (thousands) Upper
- Opiates Number (thousands) Upper

