

# SALES ANALYTICS DASHBOARD

438K

Sum of Amount

37K

Sum of Profit

5615

Sum of Quantity

121.01K

Sum of AOV

Quarter

Qtr 1

Qtr 2

Qtr 3

Qtr 4

State

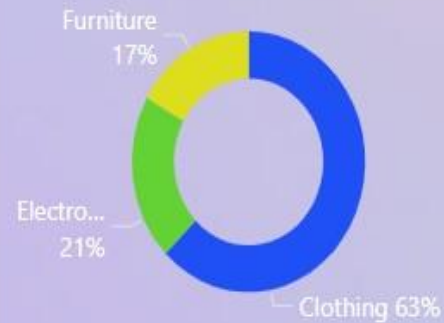
All



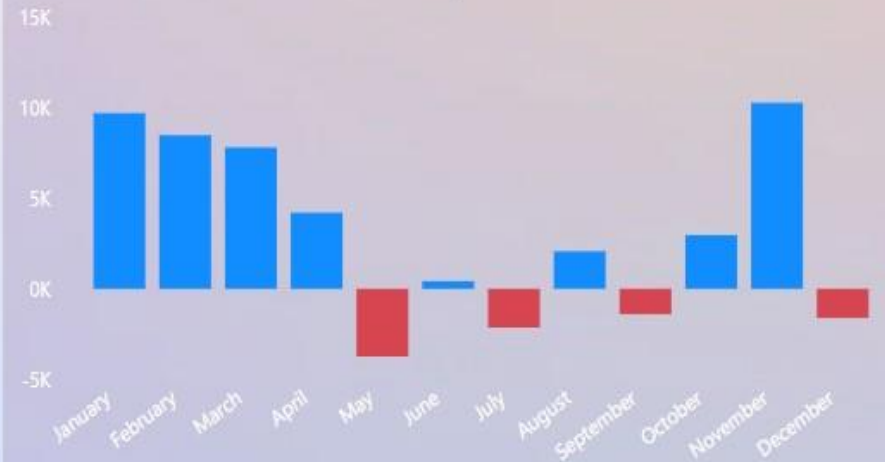
Sum of Profit by State



Sum of Quantity by Category



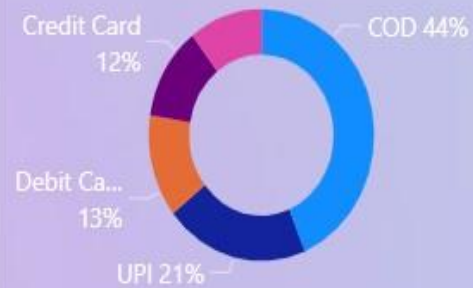
Profit by Month



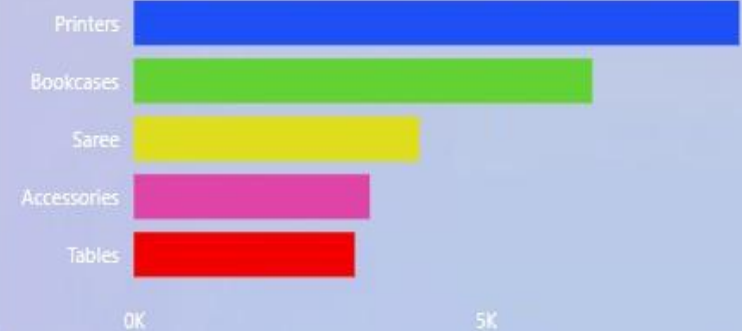
Sum of Amount by CustomerName



Sum of Quantity by PaymentMode



Sum of Profit by Sub-Category



# SALES ANALYTICS DASHBOARD

21K

Sum of Amount

784

Sum of Profit

245

Sum of Quantity

6399

Sum of AOV

Quarter

Qtr 1

Qtr 2

Qtr 3

Qtr 4

State

Maharashtra

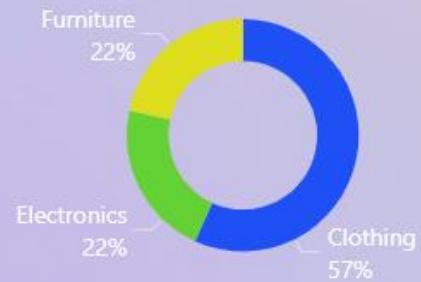
Sum of Profit by State

Maharashtra



0 500

Sum of Quantity by Category



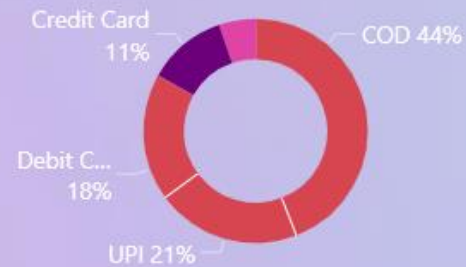
Profit by Month



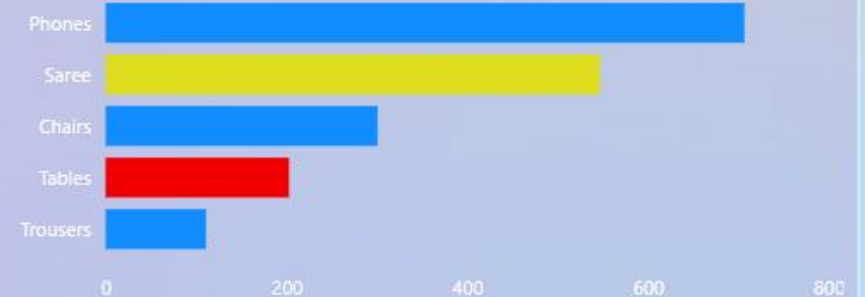
Sum of Amount by CustomerName



Sum of Quantity by PaymentMode



Sum of Profit by Sub-Category



FILTERED FOR MAHARASHTRA STATE QUARTER 2

DESIGNED BY SAMIYA ALAM

