

Full-Stack Quizzes & Announcements Management System

Samar Ali Elsayed

Backend	2
FrontEnd	8

Backend

1. Set up Project

1.1 Install Dependencies: npm install

1.2 Start the Server : npm start

<http://localhost:3000>

1.3 .env file: Create a .env file in the root directory of your project , Add the following environment variables with your SQL database credentials:

```
PORT = 3000
DB_URL =
mongodb+srv://engsamar105:SEQdLv1li8N9lK1l@cluster0.oisswi8.mongodb.net/quizz-
fullstack
apiKey=AIzaSyBrTZoVk9twsQATV0wFcJZwOYpzs5QxdtE
authDomain=fir-upload-47e23.firebaseio.com
projectId=fir-upload-47e23
storageBucket=fir-upload-47e23.appspot.com
messagingSenderId=17198946976
appId=1:317198946976:web:511f1ee0e3bedfca5cefc5
FIREBASE_USER=engsamar105@
```

2. Quiz Endpoints

2.1 Add Quiz

2.1.1 Endpoint: <http://localhost:3000/api/v1/quizzes> (POST)

2.1.2 Request Body (Required Fields):

```
{ "title": "Advanced React Techniques",  
  "course": "Web Development",  
  "topic": "React.js",  
  "date": "2024-11-15T10:30:00.000Z" }
```

2.1.3 Response on Success (Status Code 201):

```
{"status": "success", "message": "Quiz created successfully"}
```

2.1.4 Response on Validation Errors (Status Code 400):

```
{ "message": " Validation error message" }
```

2.1.5 Response on Server Error (Status Code 500):

```
{ "message": " Internal server error message" }
```

2.2 Edit Quiz

2.2.1 Endpoint: <http://localhost:3000/api/v1/quizzes/:id> (PATCH)

2.2.2 Request Body (Optional Fields):

```
{  
  
  "title": "Advanced React Techniques",  
  "course": "Web Development",  
  "topic": "React.js",  
  
  "date": "2024-11-15T10:30:00.000Z"  
  
}
```

2.2.3 Response on Success (Status Code 200):

```
{"status": "success", "message": " Quiz updated successfully",  
 "data": {data To New Quizk Updated}}
```

2.2.4 Response on Validation Errors (Status Code 400):

```
{ "message": " Validation error message" }
```

2.2.5 Response on Server Error (Status Code 500):

```
{ "message": " Internal server error message" }
```

2.3 Get Quizzes

2.3.1 Endpoint: <http://localhost:3000/api/v1/quizzes> (GET)

2.3.2 Response on Success (Status Code 200):

`{"status": "success", "data": [{ Quizzes data}]}`

2.3.3 Response on Not Found Quizzes (Status Code 404):

`{ "message": " Quizes Not Found"}`

2.3.4 Response on Server Error (Status Code 500):

`{ "message": " Internal server error message"}`

2.4 Get Quiz By ID

2.4.1 Endpoint: <http://localhost:3000/api/v1/quizzes/:id> (GET)

2.4.2 Response on Success (Status Code 200):

`{"status": "success", "data": [{ Quiz Data}]}`

2.4.3 Response on Not Found Tasks (Status Code 404):

`{ "message": " Quiz Not Found"}`

2.4.4 Response on Server Error (Status Code 500):

`{ "message": " Internal server error message"}`

2.5 Delete Quiz by ID

2.5.1 Endpoint: <http://localhost:3000/api/v1/quizzes/:id> (Delete)

2.5.2 Response on Success (Status Code 200):

`{"status": "success", message: "Quiz deleted successfully"}`

2.5.3 Response on Not Found Quiz (Status Code 404):

`{ "message": " Quiz Not Found"}`

2.5.4 Response on Server Error (Status Code 500):

`{ "message": " Internal server error message"}`

3. Announcements Endpoints

3.1 Add Quiz

3.1.1 Endpoint: <http://localhost:3000/api/v1/announcements> (POST)

3.1.2 Request Body (Required Fields):

```
"data": {  
  "name": "ffffff",  
  "userName": "marketing_team",  
  "image": type file,  
  "description": "Check out the latest updates and news in our  
November newsletter.",  
  "title": "Monthly Newsletter",  
}
```

3.1.3 Response on Success (Status Code 201):

```
{"status": "success", "message": "Announcement created  
successfully"}
```

3.1.4 Response on Validation Errors (Status Code 400):

```
{ "message": " Validation error message"}
```

3.1.5 Response on Server Error (Status Code 500):

```
{ "message": " Internal server error message"}
```

3.2 Edit Quiz

3.2.1 Endpoint: <http://localhost:3000/api/v1/announcements/:id>
(PATCH)

3.2.2 Request Body (Optional Fields):

```
{  
  "status": "success",  
  "message": " Announcement updated successfully",  
  "data": { updated data }
```

3.2.3 Response on Success (Status Code 200):

```
{"status": "success", "message": " Announcement updated successfully ",data:{data To New Quizk Updated}}
```

3.2.4 Response on Validation Errors (Status Code 400):

```
{ "message": " Validation error message"}
```

3.2.5 Response on Server Error (Status Code 500):

```
{ "message": " Internal server error message"}
```

3.3 Get Announcements

3.3.1 Endpoint: <http://localhost:3000/api/v1/announcements> (GET)

3.3.2 Response on Success (Status Code 200):

```
{"status": "success", "data:[{ Announcements data}]}
```

3.3.3 Response on Not Found Announcement (Status Code 404):

```
{ "message": " Announcements Not Found"}
```

3.3.4 Response on Server Error (Status Code 500):

```
{ "message": " Internal server error message"}
```

3.4 Get Announcement By ID

3.4.1 Endpoint: <http://localhost:3000/api/v1/announcements/:id> (GET)

3.4.2 Response on Success (Status Code 200):

```
{"status": "success", "data:[{ Announcement Data}]}
```

3.4.3 Response on Not Found Announcement (Status Code 404):

```
{ "message": " Announcement Not Found"}
```

3.4.4 Response on Server Error (Status Code 500):

```
{ "message": " Internal server error message"}
```

3.5 Delete Announcement by ID

3.5.1 Endpoint: <http://localhost:3000/api/v1/announcements/:id>
(Delete)

3.5.2 Response on Success (Status Code 200):

```
{"status": "success", message: " Announcement deleted successfully"}
```

3.5.3 Response on Not Found Announcement (Status Code 404):

```
{ "message": " Announcement Not Found"}
```

3.5.4 Response on Server Error (Status Code 500):

```
{ "message": " Internal server error message"}
```

FrontEnd

1. Set up Project

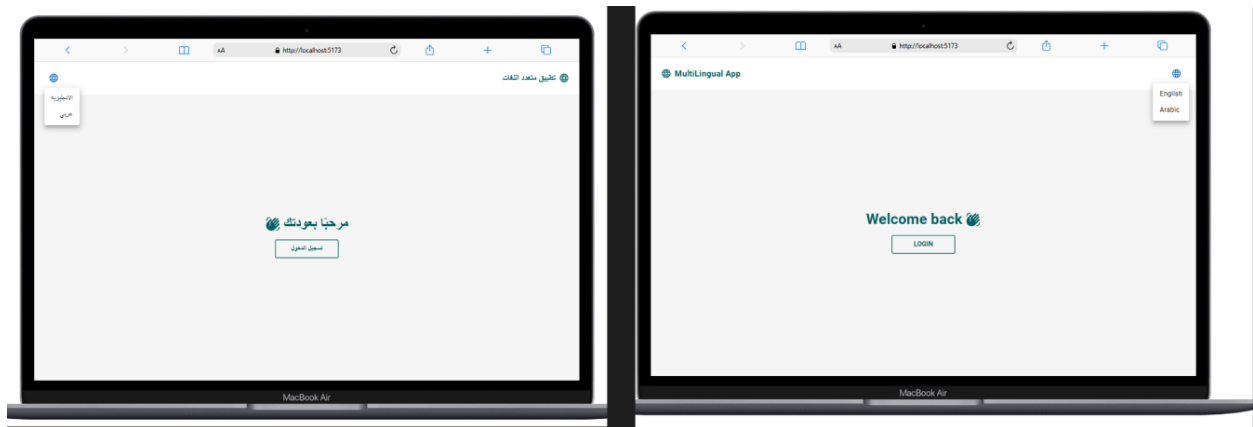
1.1 Install Dependencies: npm install

1.2 Start the Server : npm run start

<http://localhost:5173>

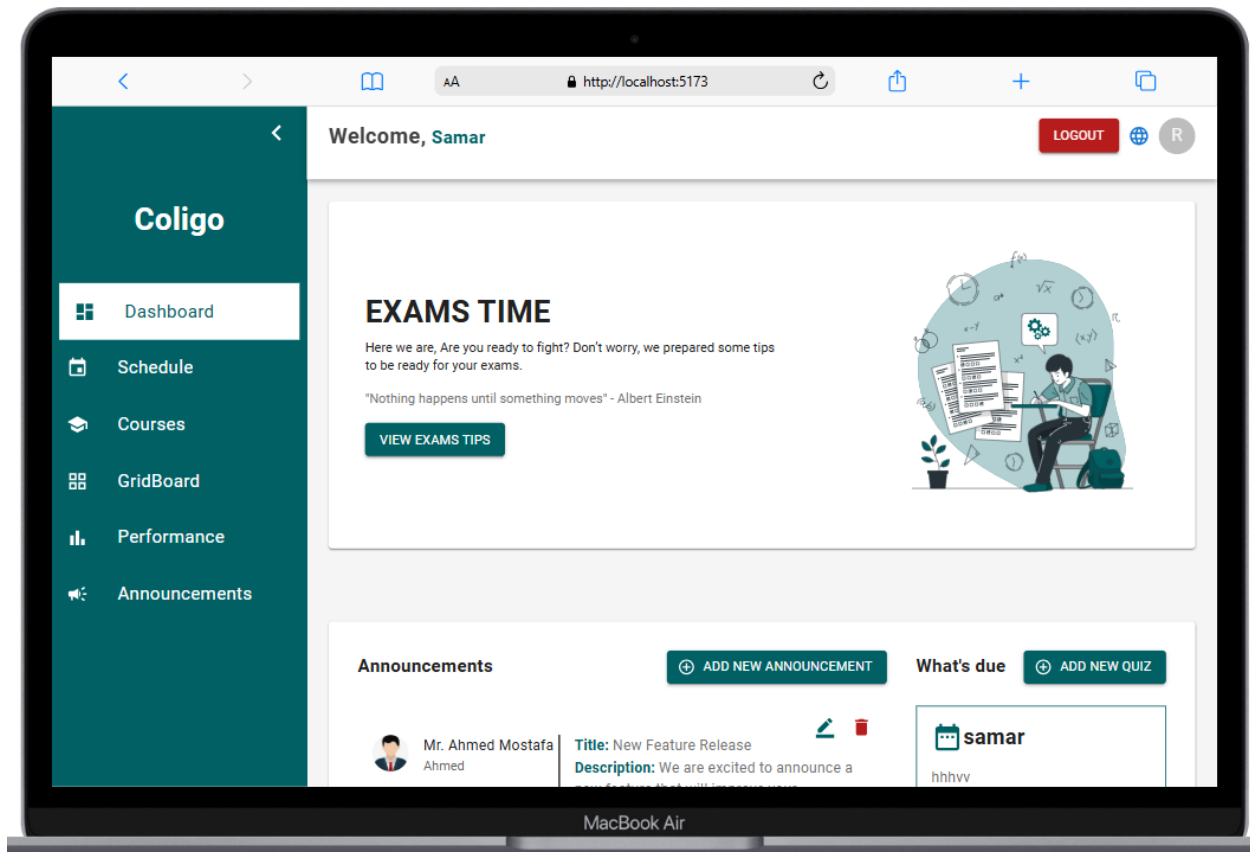
1. Home Page to user not Login

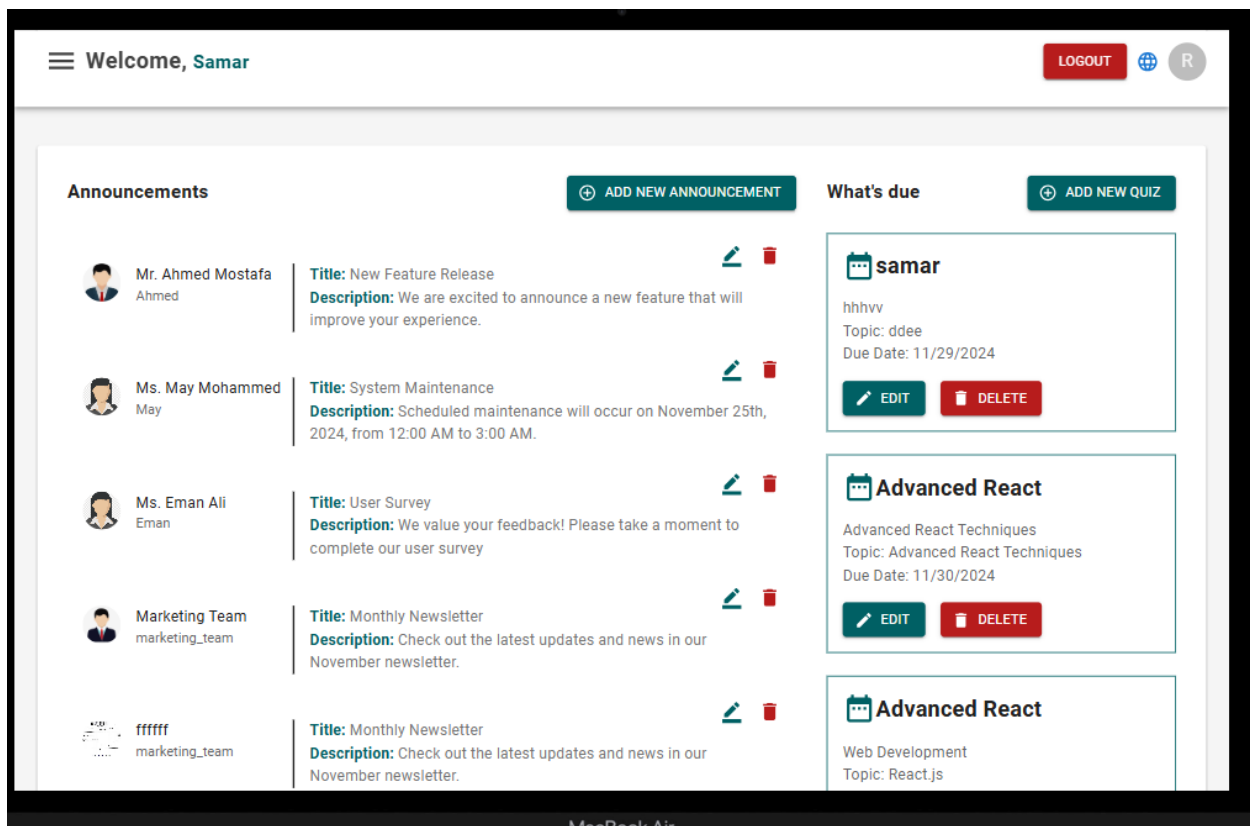
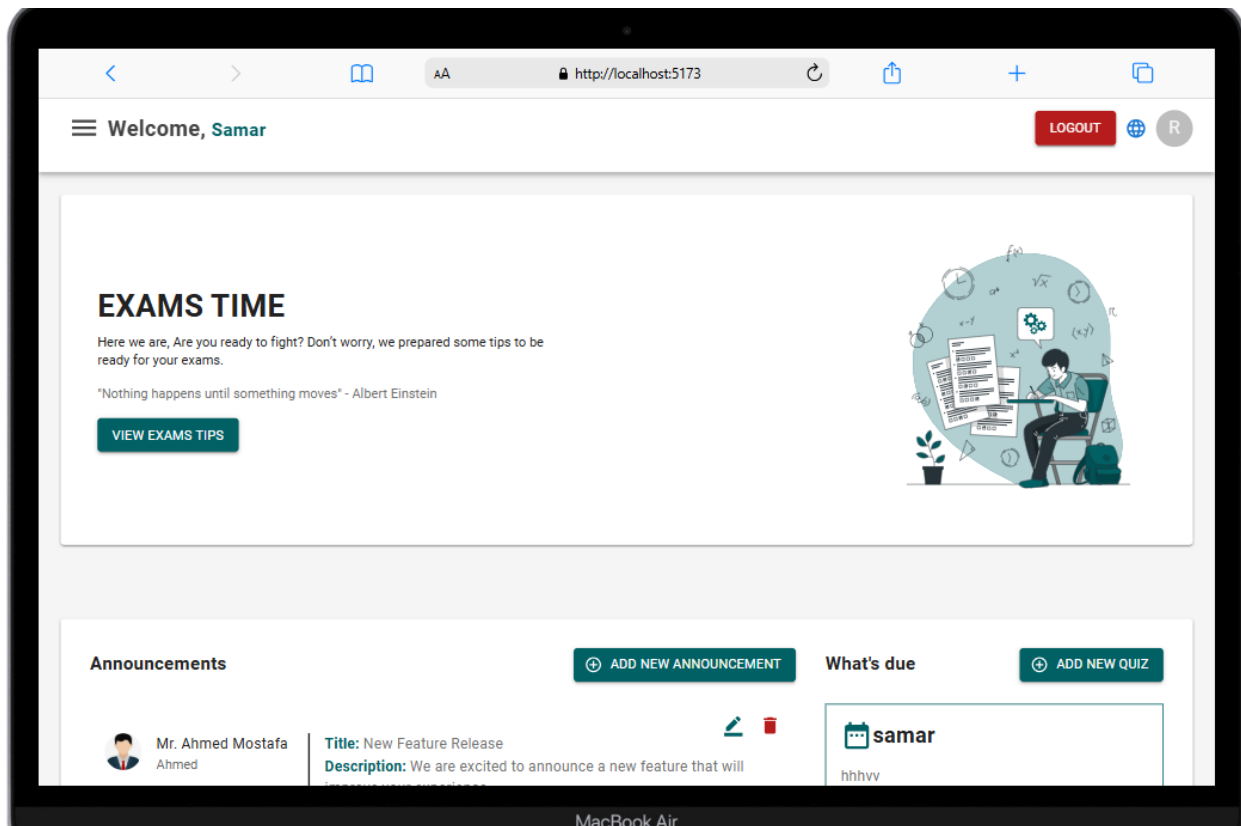
Endpoint: <http://localhost:5173/en/home>



2. Dashboard Page

Endpoint: <http://localhost:5173/en/dashboard>





3. Add Announcement

The 'Add New Announcement' form is displayed over a dashboard background. The form contains the following fields and validation messages:

- Name:** Name is required.
- User Name:** User Name is required.
- Title:** Title is required.
- Description:** Description is required.
- Image:** Image is required.

Buttons at the bottom of the form include 'CANCEL', 'ADD ANNOUNCEMENT', and 'UPLOAD FILES'.

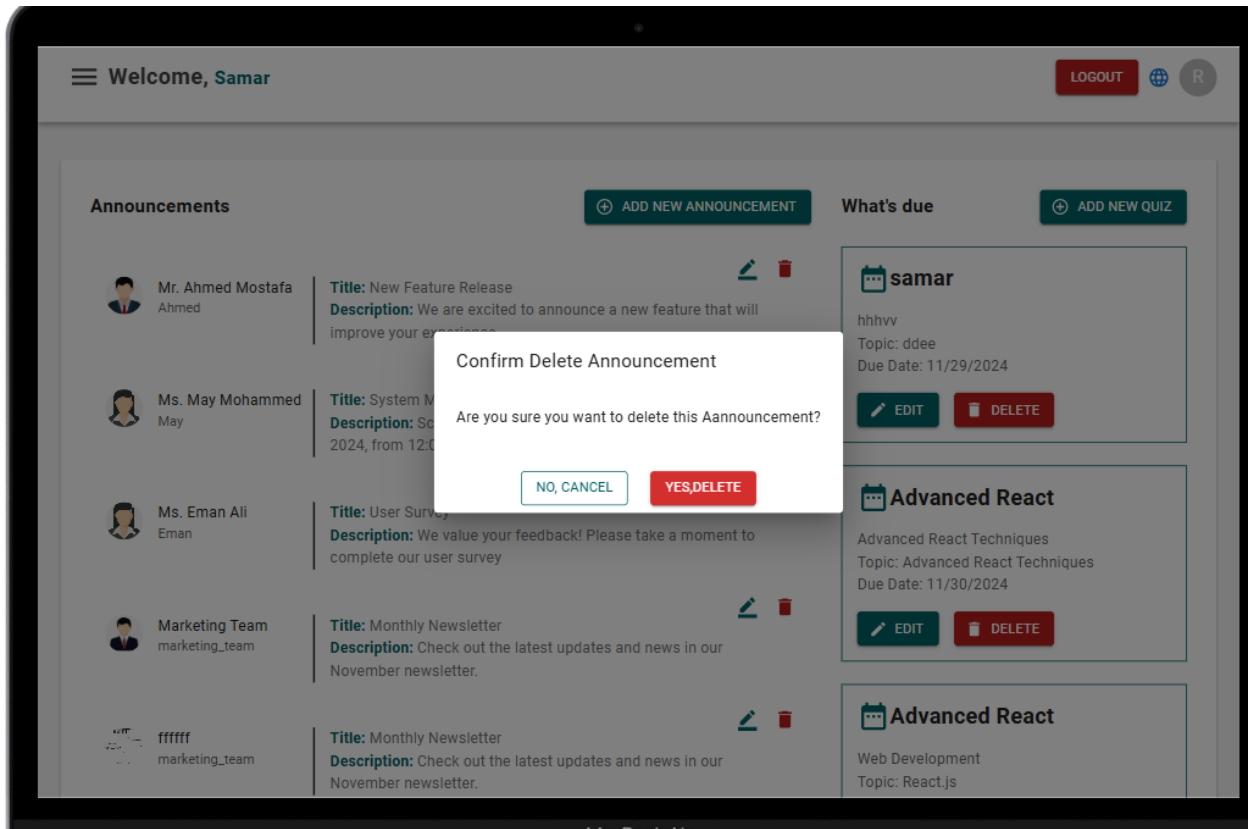
4. Edit Announcement

The 'Edit Announcement' form is displayed over a dashboard background. The form contains the following fields and validation messages:

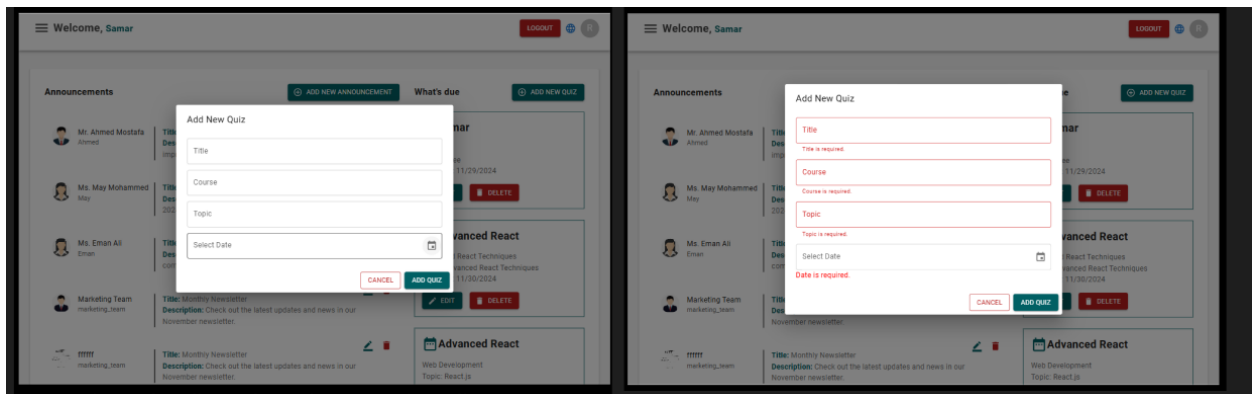
- Name:** Name is required.
- User Name:** User Name is required.
- Title:** Title is required.
- Description:** Description is required.

Buttons at the bottom of the form include 'CANCEL', 'EDIT ANNOUNCEMENT', and 'UPLOAD FILES'.

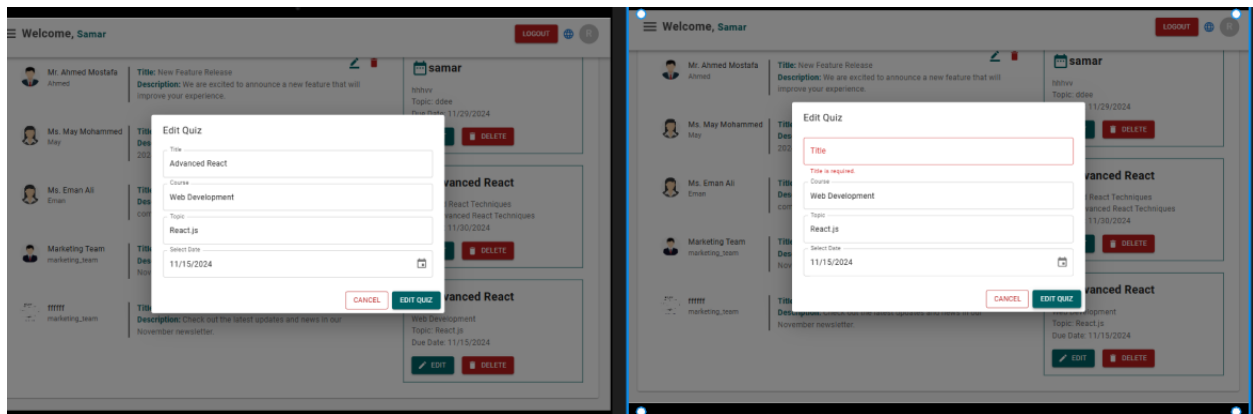
5. Conform Delete



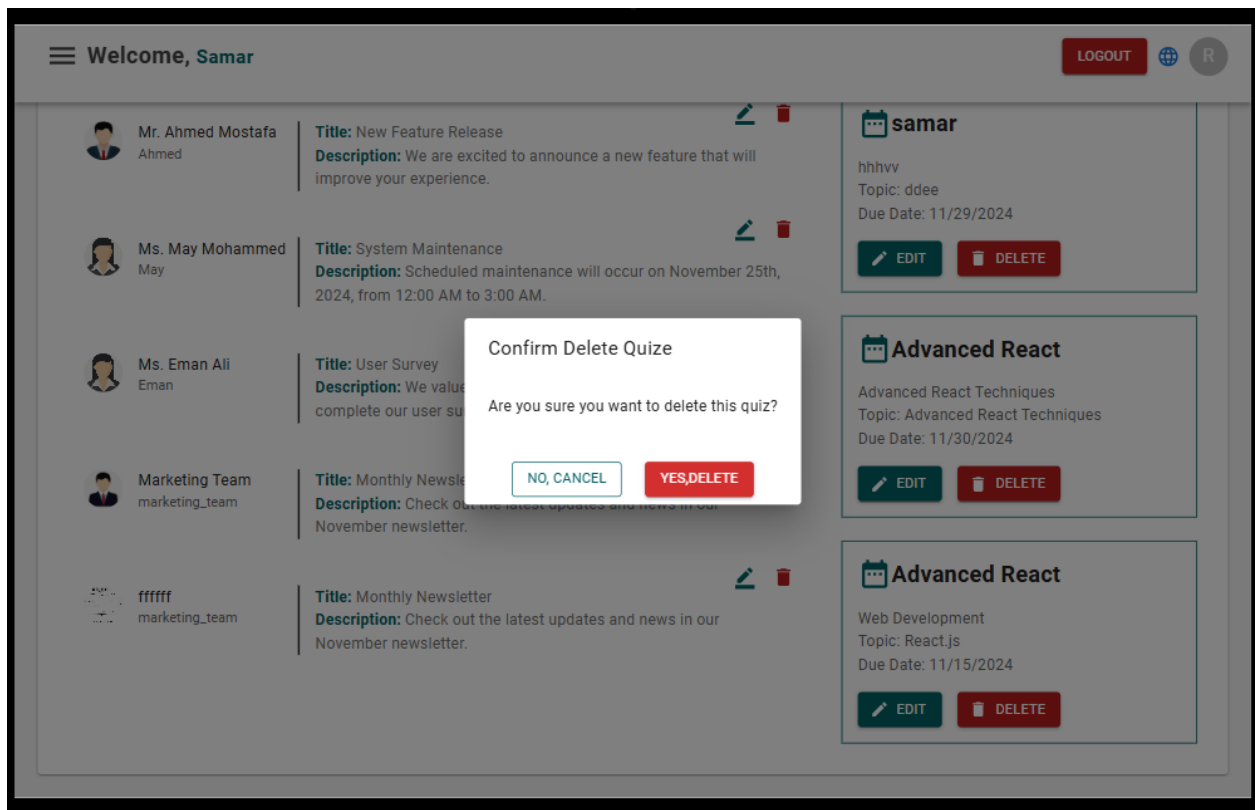
6. Add Quiz



7. Edit Quiz

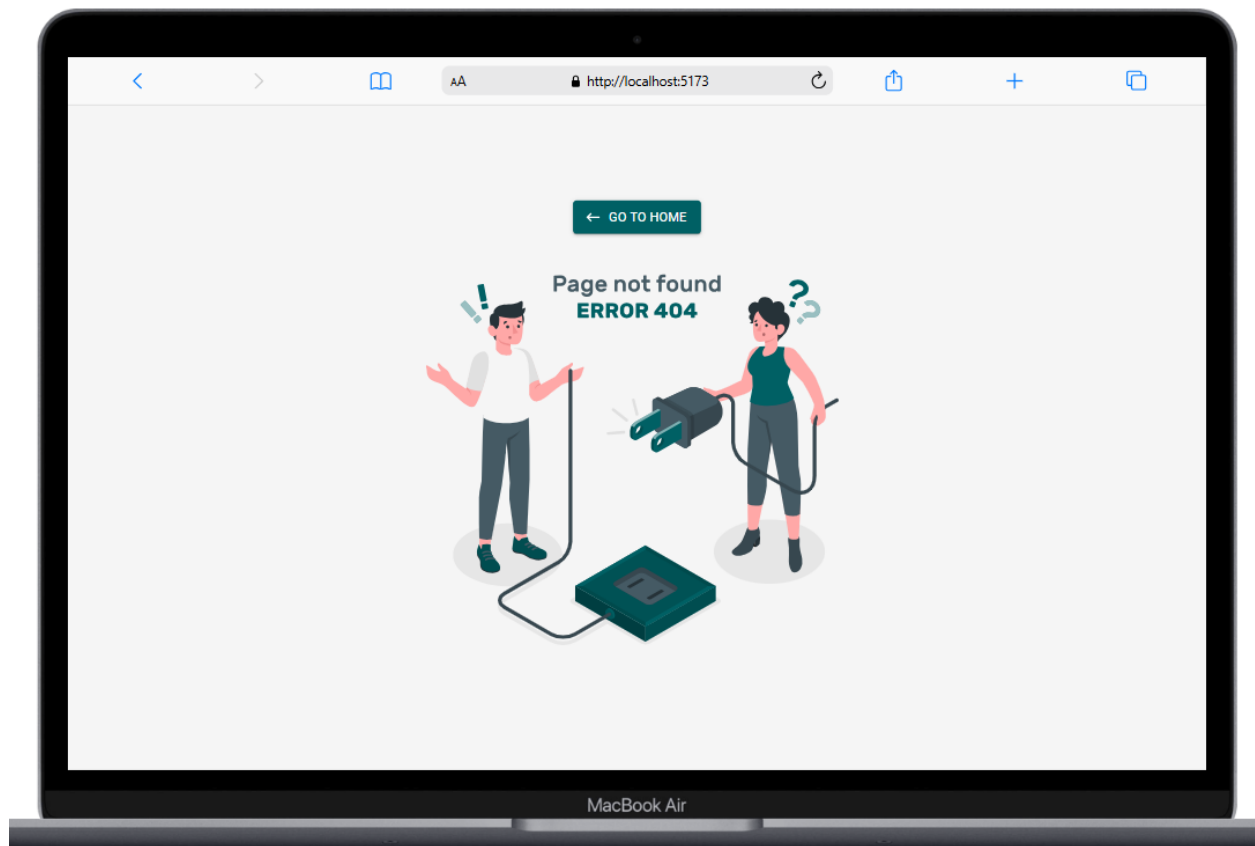


8. Confirm Delete



9. Page Not Found

Endpoint: <http://localhost:5173/not-found>



10. Responsive

