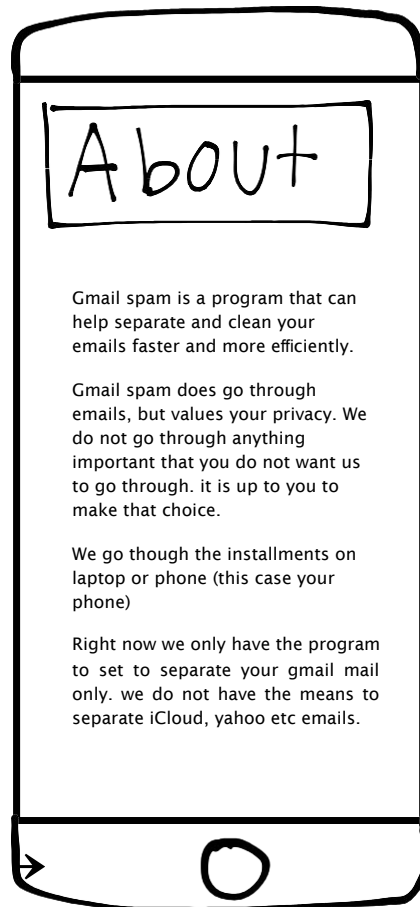
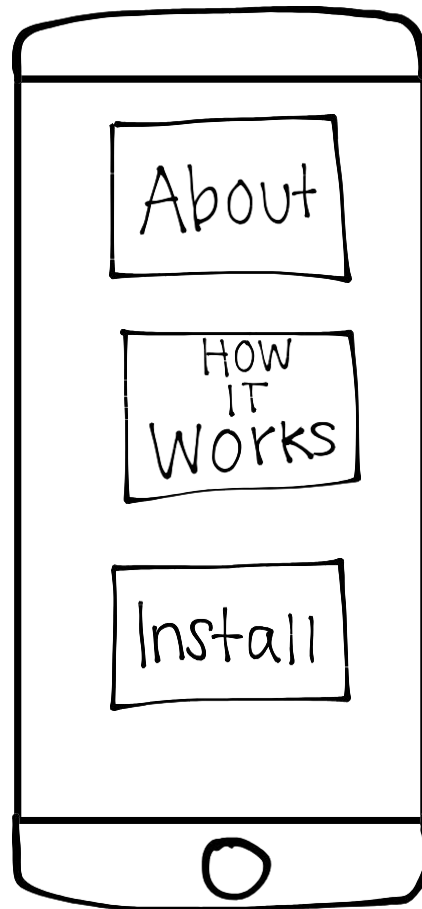

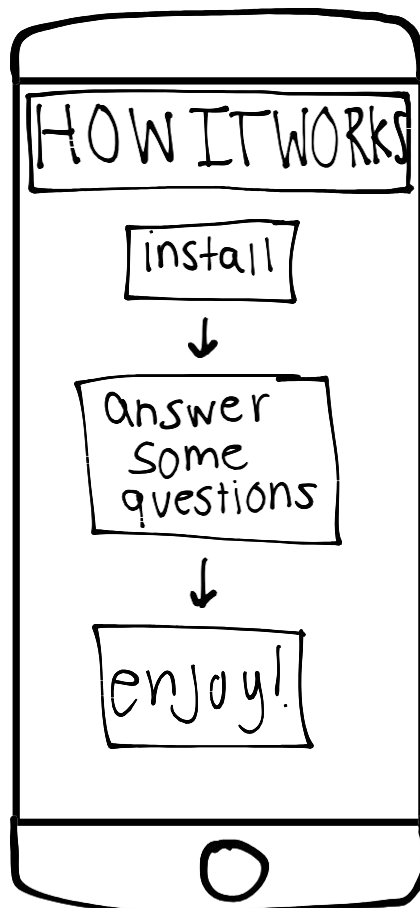
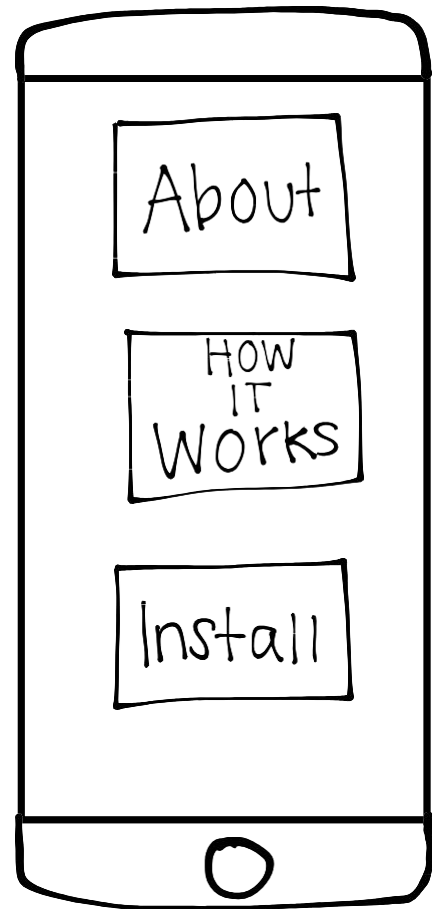



About button


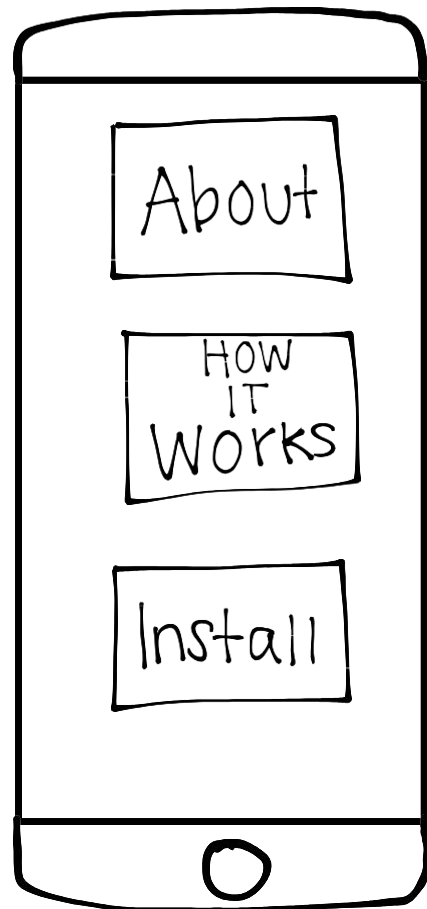



By: Layton Turner


How it works button



install button



It takes you
Straight over to
the gmail app.
It will then start
to ask questions



A notice



GMAIL

Hello,
Welcome to gmail spam.
Please take a moment to
answer these questions to
help us understand what
types of emails we should be
separating while also keeping
in mind privacy issue!

Thank you

NEXT



GMAIL

Personal Info

First name: _____
Last name: _____
DOB: _ / _ / ____
email: _____
Phone number: _____

BACK NEXT

info needed



What emails
would you like to
not prioritize?
Please select or type
below:

☐ Pinterest
☐ Ebay
☐ Tropical Smoothie
☐ Others: _____
↓ _____

Suggest
brands
who email
them the
most



create
as many
lines
as they
want

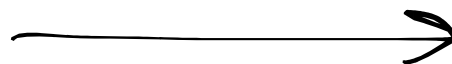



What emails
would you like
to prioritize?
please type
below:

| ...

☐ Doctor office
☐ tax payer
☐ Patient mail

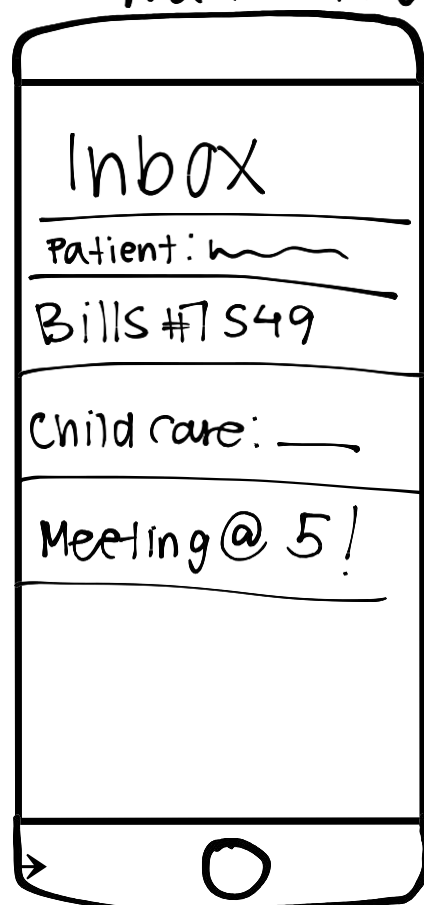
adds a check
box and shows
all the things you
listed out





↖
Final

now shows important
mail only!



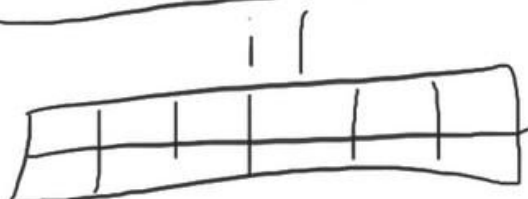
How many emails do
you have?


☐ 200-1000 ☐ 16,000-30,000
☐ 1000-10,000 ☐ 30,000+




Choose Your Needs

- ☒ Separate Junk mail
- ☐ Organize email
- ☒ Unsubscribe from advertisements
- ☐ Delete Spam









Filtered

Junk

ad
spw
store
ad
ofc
ofc

MESS

Ngil	(S)
mess	
junk	
random	
dump	
etc	
etc	

