

Bank Loan Report | SUMMARY

SUMMARY

Overview

Details

Purpose

All

Grade

All

State

All

Total Loan Applications

MTD 4.3K 38.6K MoM 6.91%

Total Funded Amount

MTD \$54M \$435.8M MoM 13.04%

Total Received Amount

MTD 58M \$473.1M MoM 15.84%

Average Interest rate

MTD 12.4% 12.0% MoM 3.5%

Average DTI

MTD 13.7% 13.3% MoM 2.7%

Good Loans

5K (13.82%)

86.2%

33K (86.18%)

Good Loan Application

33.2K

Good Loan Funded Amount

\$370.2M

Good Loan Received Amount

\$435.8M

Bad Loans

5K (13.82%)

13.8%

33K (86.18%)

Bad Loan Application

5.3K

Bad Loan Funded Amount

\$65.5M

Bad Loan Received Amount

\$37.3M

| Loan Status | | | | | | | |
|-------------|-------------------------|---------------------|-----------------------|-------------------|---------------------|----------------------|-------------|
| loan_status | Total Loan Appplication | Total Funded Amount | Total received Amount | MTD Funded Amount | MTD Received Amount | Average Intrest Rate | Average DTI |
| Charged Off | 5333 | \$6,55,32,225 | \$3,72,84,763 | \$87,32,775 | 5324211 | 13.88% | 14.00% |
| Current | 1098 | \$1,88,66,500 | \$2,41,99,914 | \$39,46,625 | 4934318 | 15.10% | 14.72% |
| Fully Paid | 32145 | \$35,13,58,350 | \$41,15,86,256 | \$4,13,02,025 | 47815851 | 11.64% | 13.17% |
| Grand Total | 38576 | \$43,57,57,075 | \$47,30,70,933 | \$5,39,81,425 | 58074380 | 12.05% | 13.33% |

Bank Loan Report | OVERVIEW

| |
|----------|
| SUMMARY |
| Overview |
| Details |

good Vs Bad Loans

All

Grade

All

State

All

Total Loan Applications

MTD 4.3K MoM 38.6K 6.91%

Total Funded Amount

MTD \$54M MoM \$435.8M 13.04%

Total Received Amount

MTD 58M MoM \$473.1M 15.84%

Average Interest rate

MTD 12.4% MoM 12.0% 3.5%

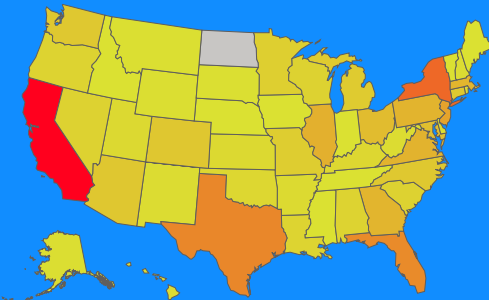
Average DTI

MTD 13.7% MoM 13.3% 2.7%

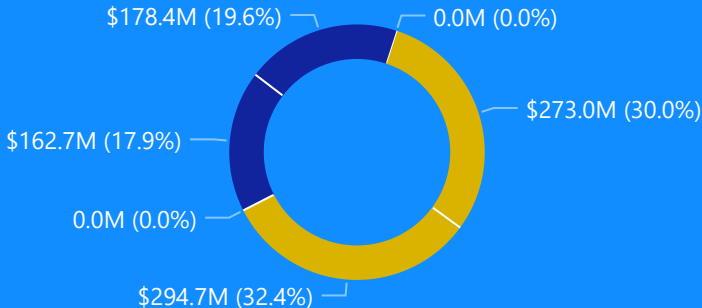
Total Loan Application, Total Funded Amount and Total received Amount by Month



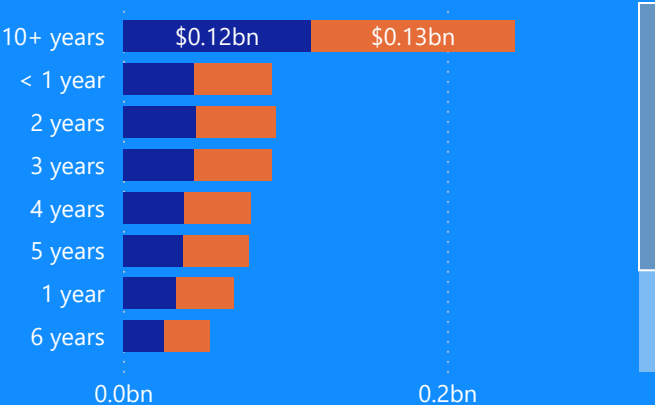
Total Funded Amount by State



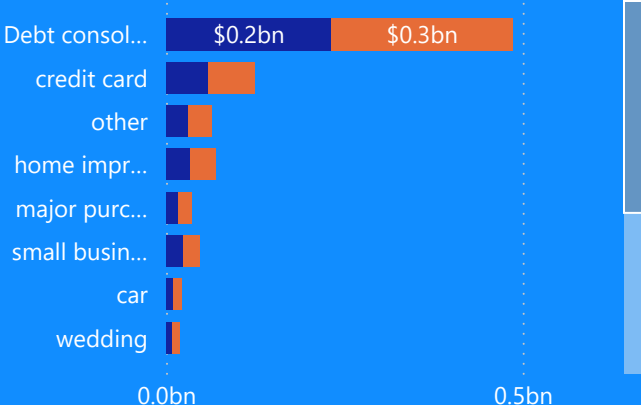
Total Funded Amount by Term



Total Loan Application, Total Funded Amount and Total received Amount by emp_length



Total Loan Application, Total Funded Amount and Total received Amount by purpose



Total Loan Application, Total Funded Amount and Total received Amount by Home Onwership

| MORTGAGE | | RENT | |
|--------------------|------------------|--------------------|------------------|
| | | | |
| Total received ... | Total Funded ... | Total received ... | Total Funded ... |
| | | OWN | |

Bank Loan Report | Details

SUMMARY

Overview

Details

good Vs Bad Loans

All

Grade

All

State

All

Total Loan Applications

MTD 4.3K 38.6K MoM 6.91%

Total Funded Amount

MTD \$54M \$435.8M MoM 13.04%

Total Received Amount

MTD 58M \$473.1M MoM 15.84%

Average Interest rate

MTD 12.4% 12.0% MoM 3.5%

Average DTI

MTD 13.7% 13.3% MoM 2.7%

| id | Home Ownership | Purpose | Grade | Funded Amount | int_rate | Installment | Issue Date | Loan Status | Collected Amount |
|-------|----------------|--------------------|-------|---------------|----------|-------------|-------------------|-------------|------------------|
| 54734 | RENT | Debt consolidation | B | \$25,000 | 0.12 | 829.10 | 09 August 2021 | Fully Paid | \$29,330 |
| 55742 | RENT | credit card | B | \$7,000 | 0.11 | 228.22 | 08 May 2021 | Fully Paid | \$8,216 |
| 57245 | OWN | Debt consolidation | C | \$1,200 | 0.13 | 40.50 | 10 March 2021 | Fully Paid | \$1,458 |
| 57416 | RENT | Debt consolidation | C | \$10,800 | 0.14 | 366.86 | 09 November 2021 | Fully Paid | \$13,208 |
| 58915 | RENT | Debt consolidation | B | \$7,500 | 0.10 | 162.34 | 08 April 2021 | Fully Paid | \$5,844 |
| 59006 | MORTGAGE | credit card | C | \$3,000 | 0.14 | 102.92 | 09 September 2021 | Fully Paid | \$3,705 |
| 61390 | MORTGAGE | credit card | A | \$4,000 | 0.08 | 125.13 | 10 February 2021 | Fully Paid | \$4,452 |
| 61419 | RENT | Debt consolidation | D | \$5,600 | 0.15 | 194.02 | 10 February 2021 | Charged Off | \$6,475 |
| 62102 | RENT | Debt consolidation | B | \$3,200 | 0.10 | 103.08 | 10 April 2021 | Fully Paid | \$3,414 |
| 65426 | MORTGAGE | car | B | \$4,000 | 0.11 | 131.22 | 09 August 2021 | Charged Off | \$2,755 |
| 65640 | MORTGAGE | home improvement | C | \$5,000 | 0.11 | 87.19 | 08 May 2021 | Fully Paid | \$3,154 |
| 66431 | RENT | Debt consolidation | B | \$2,525 | 0.12 | 84.12 | 09 February 2021 | Fully Paid | \$3,028 |
| 66749 | MORTGAGE | Debt consolidation | C | \$10,625 | 0.13 | 360.43 | 08 December 2021 | Fully Paid | \$12,975 |
| 66943 | RENT | Debt consolidation | B | \$2,800 | 0.11 | 61.57 | 10 August 2021 | Fully Paid | \$3,144 |
| 66964 | MORTGAGE | Debt consolidation | D | \$7,500 | 0.13 | 253.58 | 08 June 2021 | Fully Paid | \$9,129 |
| 67503 | MORTGAGE | Debt consolidation | A | \$10,000 | 0.09 | 316.11 | 09 October 2021 | Fully Paid | \$11,280 |
| 68163 | MORTGAGE | small business | A | \$3,000 | 0.07 | 92.82 | 10 February 2021 | Fully Paid | \$3,342 |
| 68381 | RENT | Debt consolidation | A | \$6,625 | 0.09 | 209.54 | 08 March 2021 | Fully Paid | \$7,542 |
| 68817 | MORTGAGE | major purchase | C | \$10,000 | 0.11 | 327.53 | 08 March 2021 | Fully Paid | \$11,709 |
| 68926 | RENT | moving | D | \$2 300 | 0.13 | 77.69 | 08 August 2021 | Fully Paid | \$2 797 |