

Year

2014

2015

2016

2017

Month

All

Quater

1

2

3

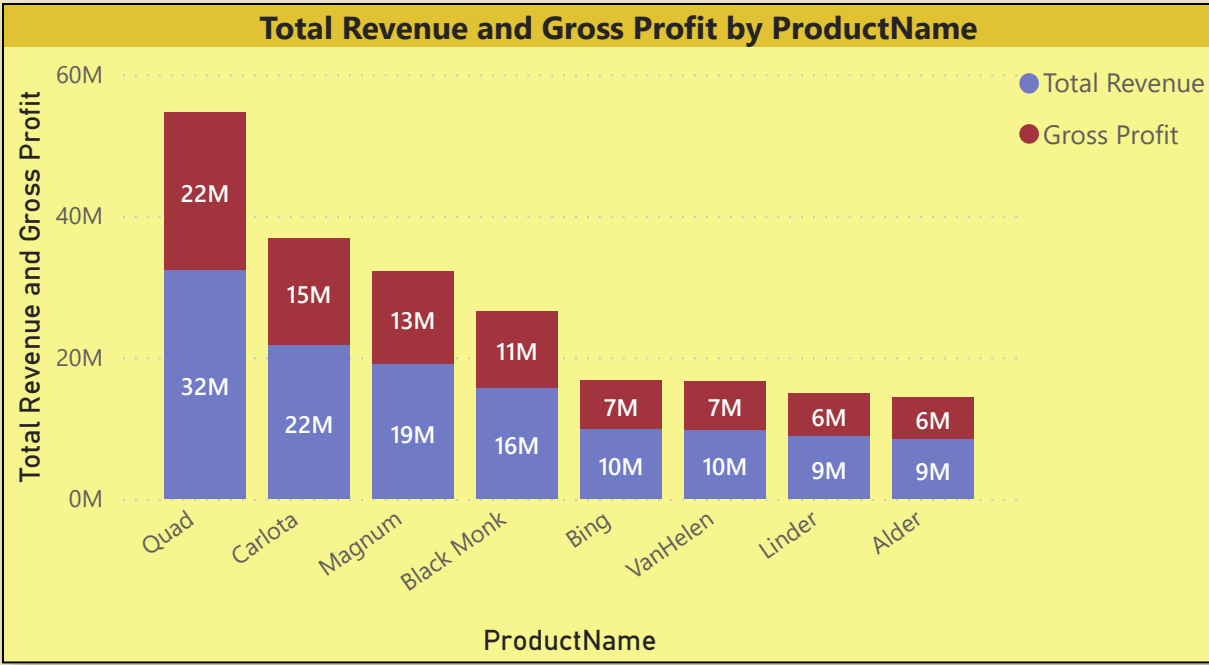
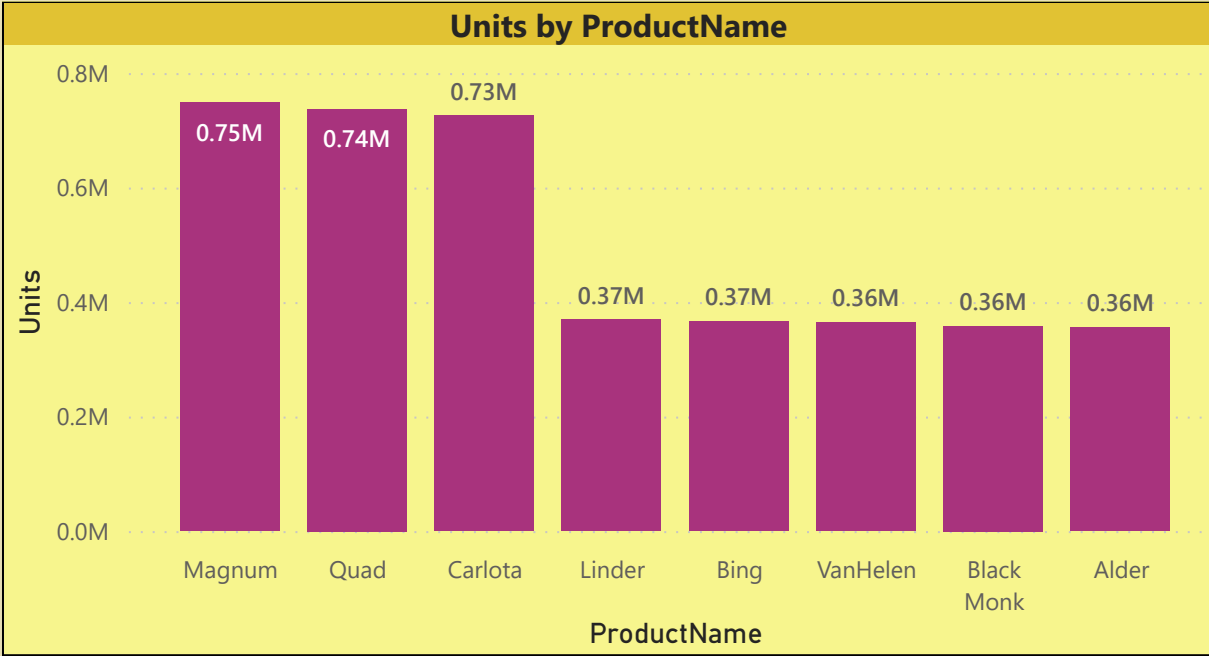
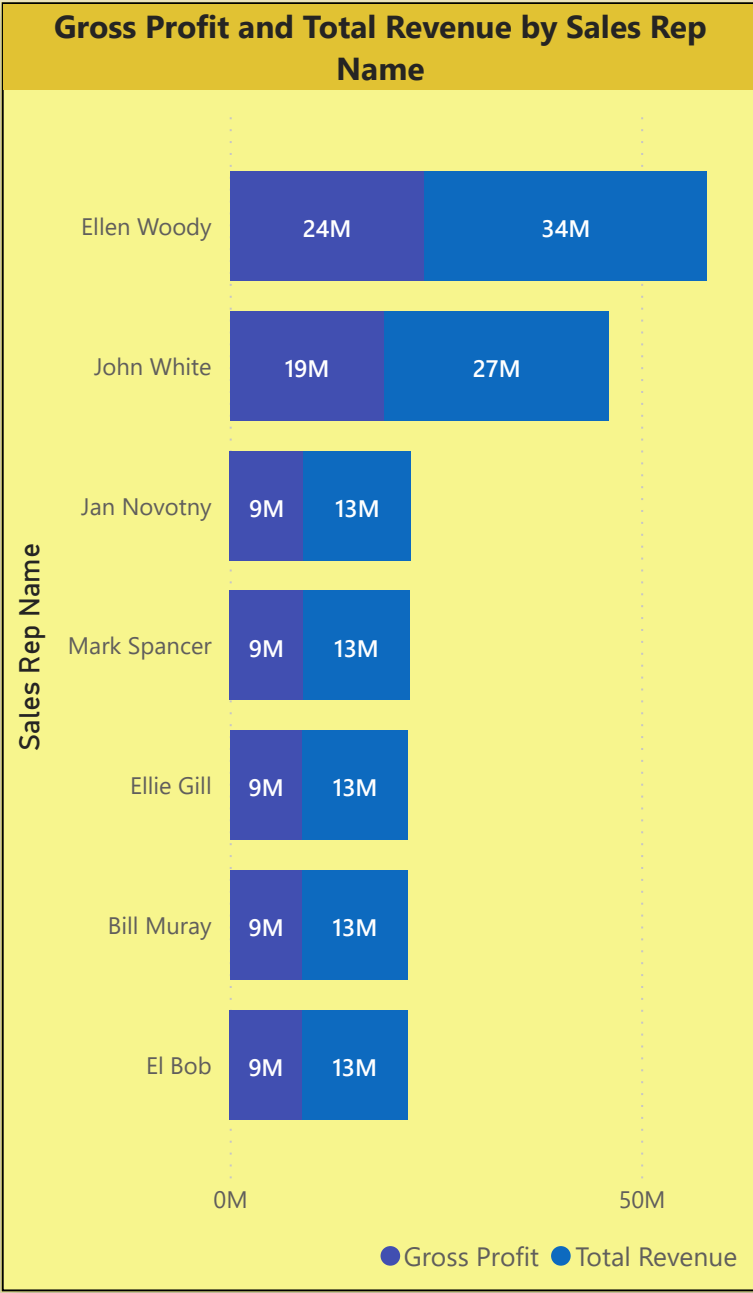
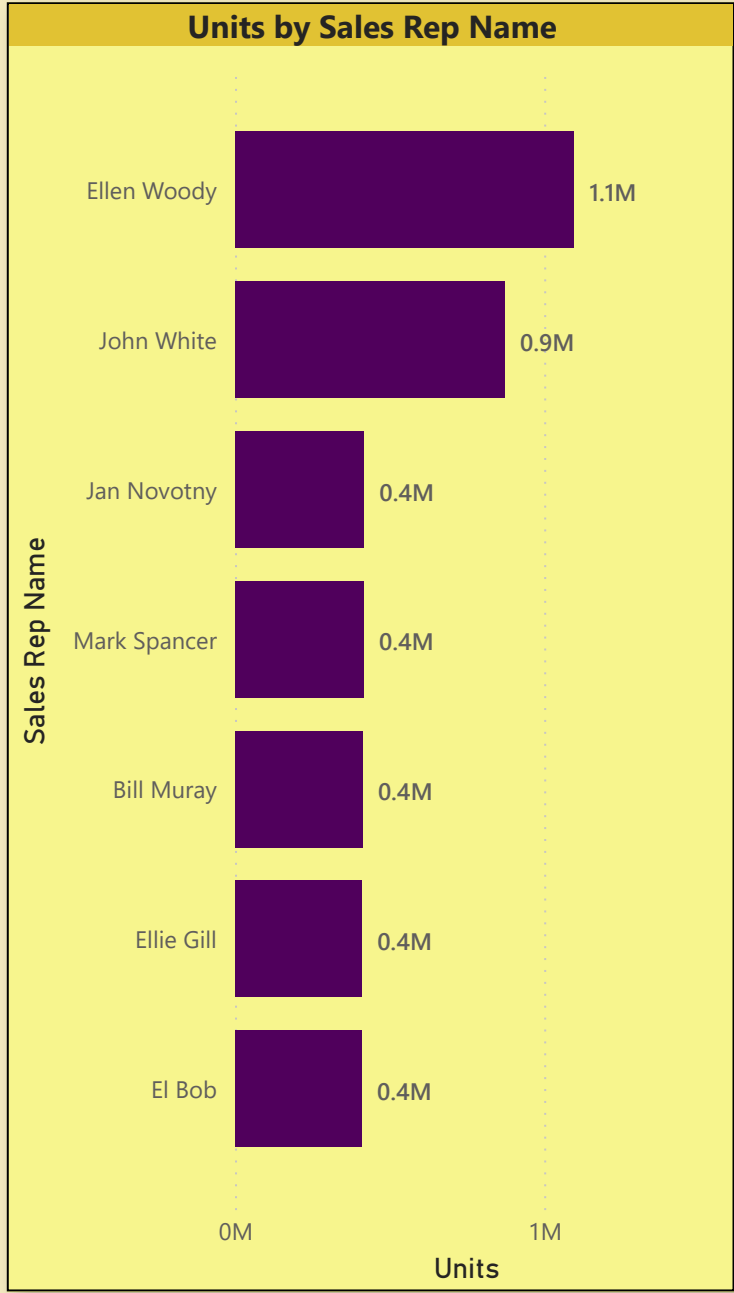
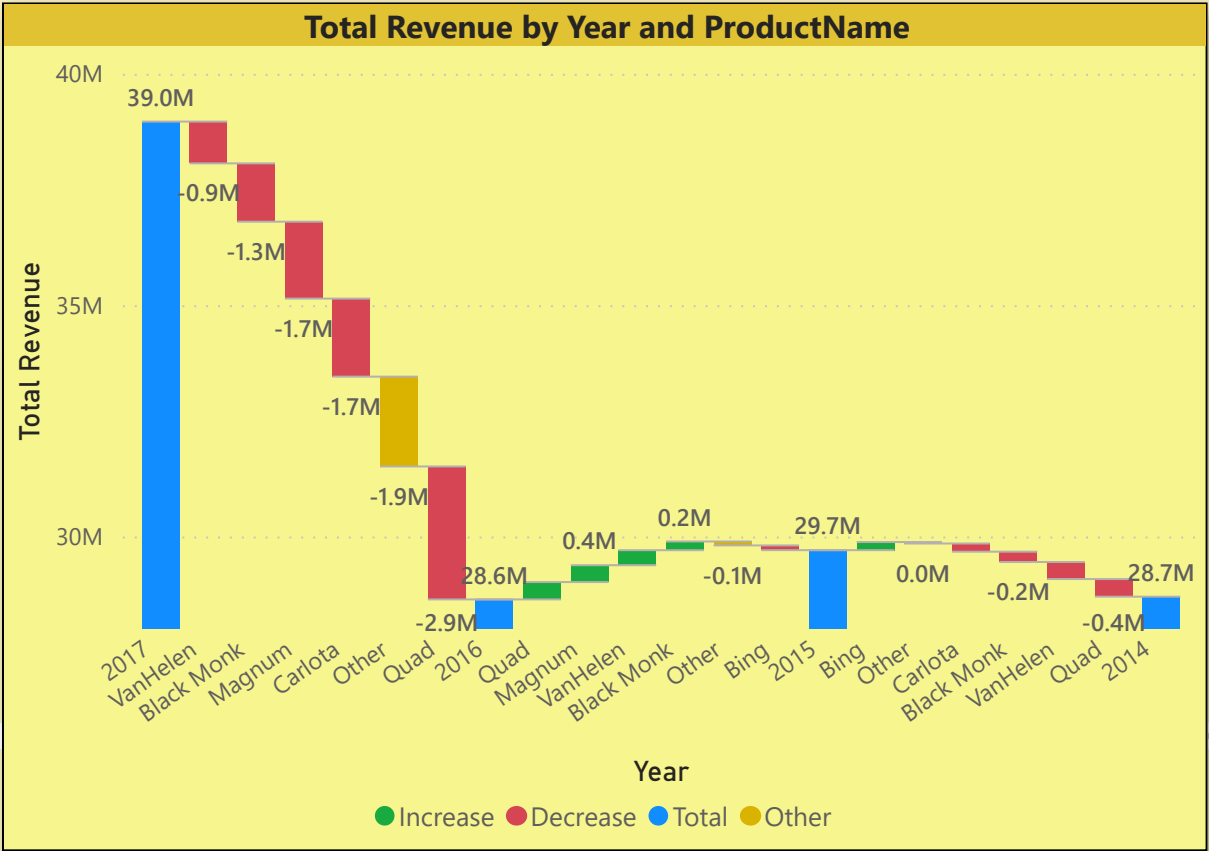
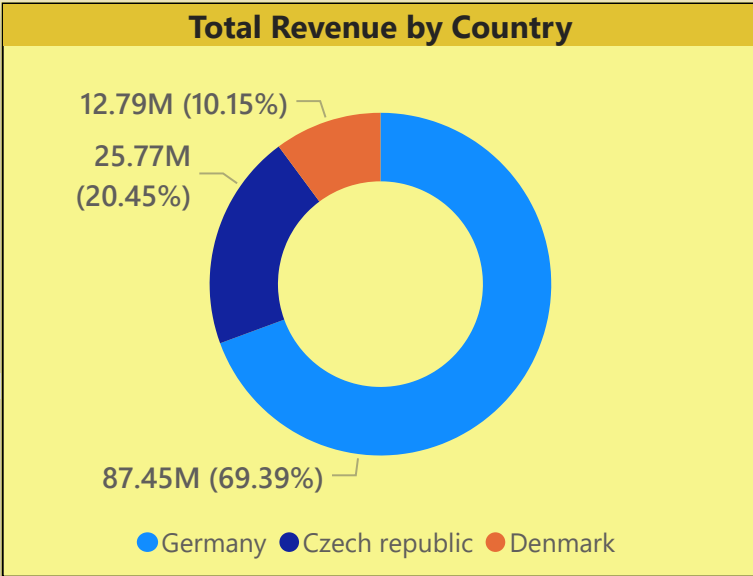
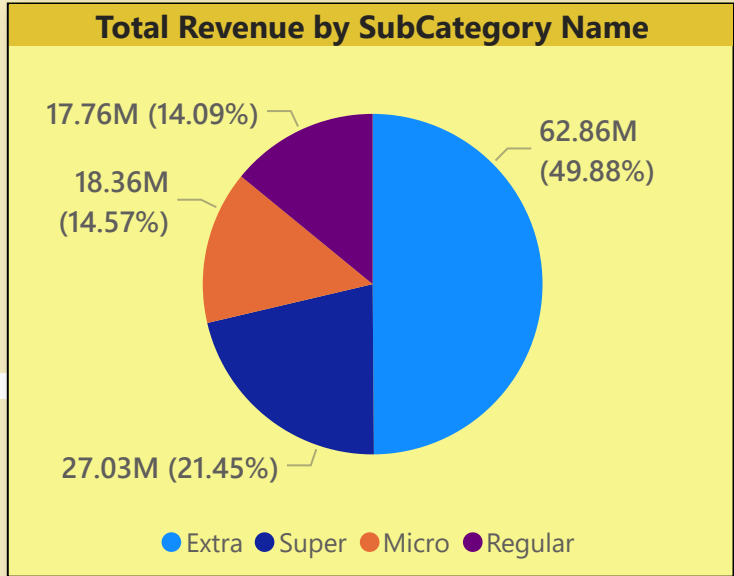
4

Category

General

Special

Quad 22262292.4



← Year	Quater	Total Revenue	Prev Qtr	QoQ Growth
2014	1	71,11,215.30		Infinity
2017	1	94,90,990.40	69,44,515.30	36.67%
2015	3	79,15,738.55	70,81,957.65	11.77%
2016	2	73,34,374.65	67,41,970.15	8.79%
2014	2	75,47,612.20	71,11,215.30	6.14%
2016	3	76,19,455.60	73,34,374.65	3.89%
2015	1	72,91,740.65	70,29,059.30	3.74%
2017	2	97,17,648.65	94,90,990.40	2.39%
2017	3	98,55,950.75	97,17,648.65	1.42%
2017	4	99,03,900.35	98,55,950.75	0.49%
2014	4	70,29,059.30	70,12,245.75	0.24%
2015	2	70,81,957.65	72,91,740.65	-2.88%
2015	4	74,15,636.90	79,15,738.55	-6.32%
2014	3	70,12,245.75	75,47,612.20	-7.09%
Total		12,60,14,012.15		Infinity

Year	Month name	Gross Profit	Priv month	M-M growth
2014	January	16,55,209.60		Infinity
2017	January	22,80,971.20	16,62,761.80	37.18%
2016	March	17,22,203.00	13,17,999.70	30.67%
2014	March	18,29,450.30	14,18,857.10	28.94%
2015	December	18,00,167.20	14,46,110.40	24.48%
2014	October	17,53,017.60	14,54,128.20	20.55%
2014	December	16,90,493.80	14,03,476.90	20.45%
2015	July	20,47,150.00	17,34,819.50	18.00%
2016	May	17,77,079.90	15,71,480.20	13.08%
2014	July	18,96,424.50	16,97,036.00	11.75%
2015	September	17,76,826.30	16,33,850.30	8.75%
2015	June	17,34,819.50	15,99,531.70	8.46%
2016	December	16,62,761.80	15,40,732.60	7.92%
2017	August	23,50,872.90	21,82,624.40	7.71%
Total		8,68,87,854.40		Infinity

Date	Average of Total Revenue
02 January 2014	2,789.19
03 January 2014	1,987.53
04 January 2014	2,637.82
07 January 2014	2,277.31
08 January 2014	2,083.87
09 January 2014	2,218.79
10 January 2014	2,343.57
11 January 2014	2,217.82
13 January 2014	1,886.92
14 January 2014	2,423.83
15 January 2014	2,416.10
16 January 2014	2,421.60
17 January 2014	2,252.59
21 January 2014	2,351.10
22 January 2014	2,694.64
23 January 2014	2,599.59
24 January 2014	2,563.77
28 January 2014	2,758.09
29 January 2014	2,297.37
30 January 2014	2,230.52
31 January 2014	2,507.94
01 February 2014	2,760.84
04 February 2014	2,397.17
05 February 2014	2,472.18
06 February 2014	2,636.92
07 February 2014	2,584.55
11 February 2014	2,525.07
12 February 2014	2,421.81
13 February 2014	2,362.58
14 February 2014	2,104.85
15 February 2014	2,335.23
Total	2,310.91

