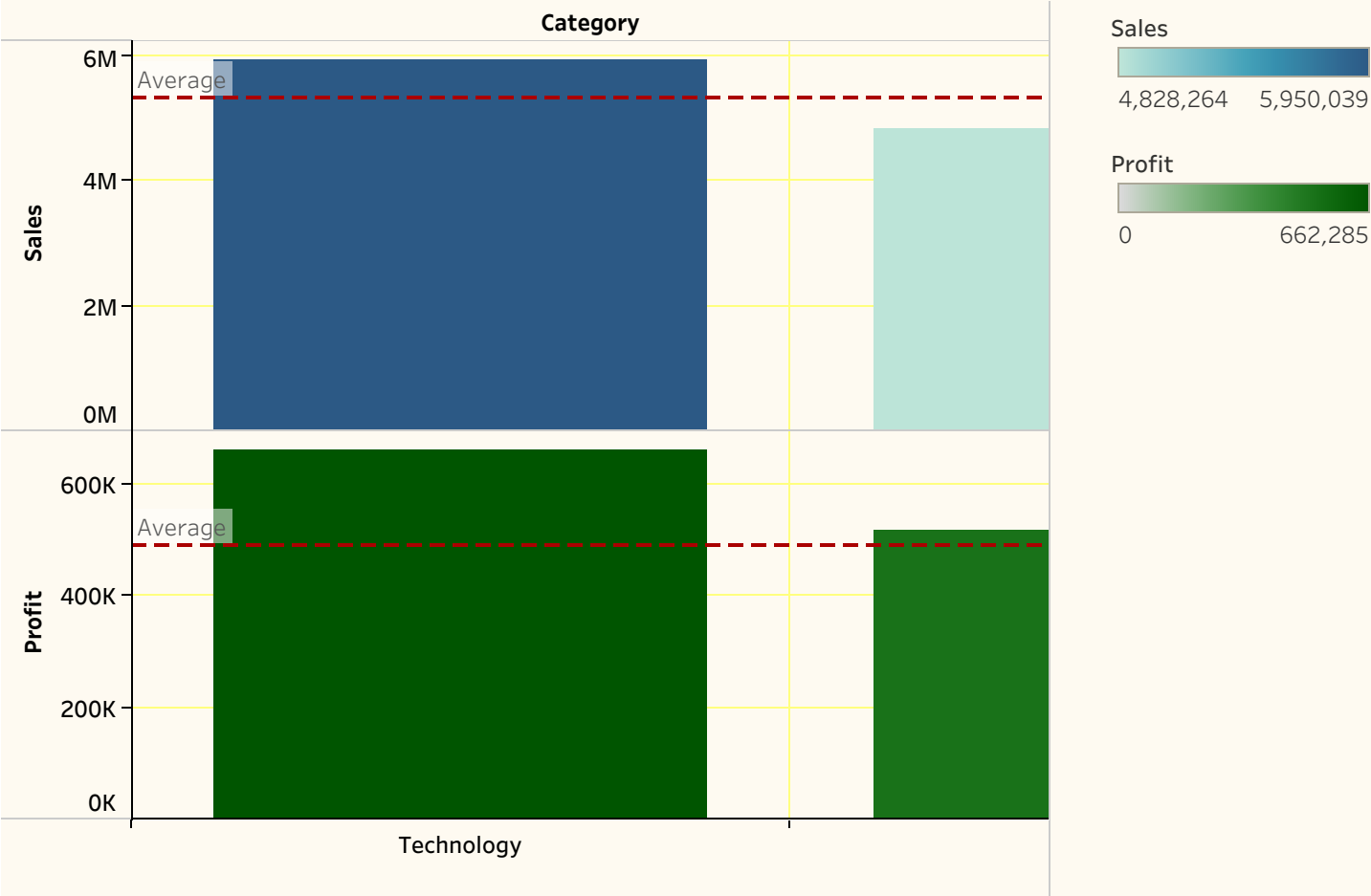
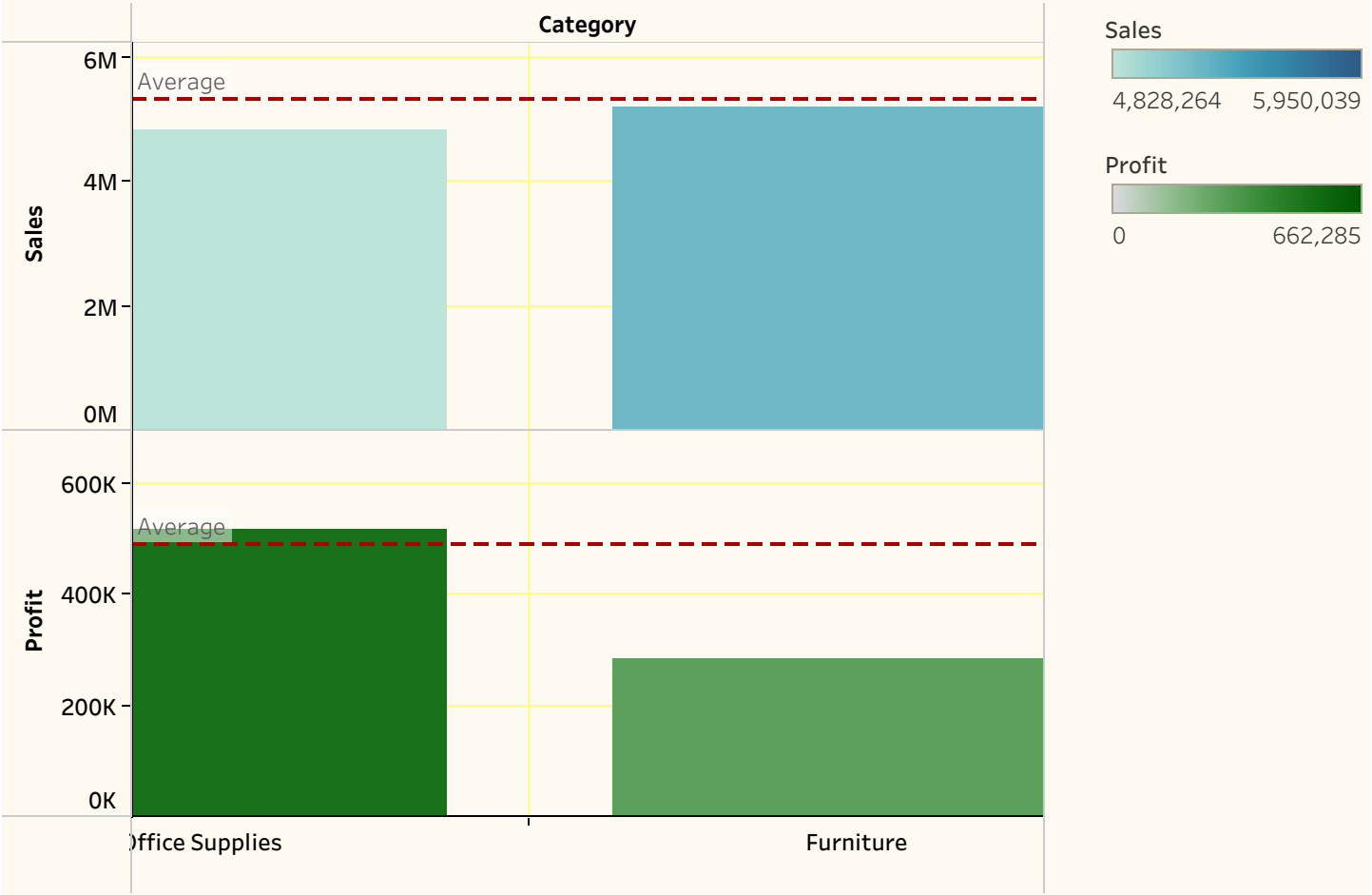



Category-wise Sales and Profit analysis



Category-wise Sales and Profit analysis



Category-wise Sales and Profit analysis



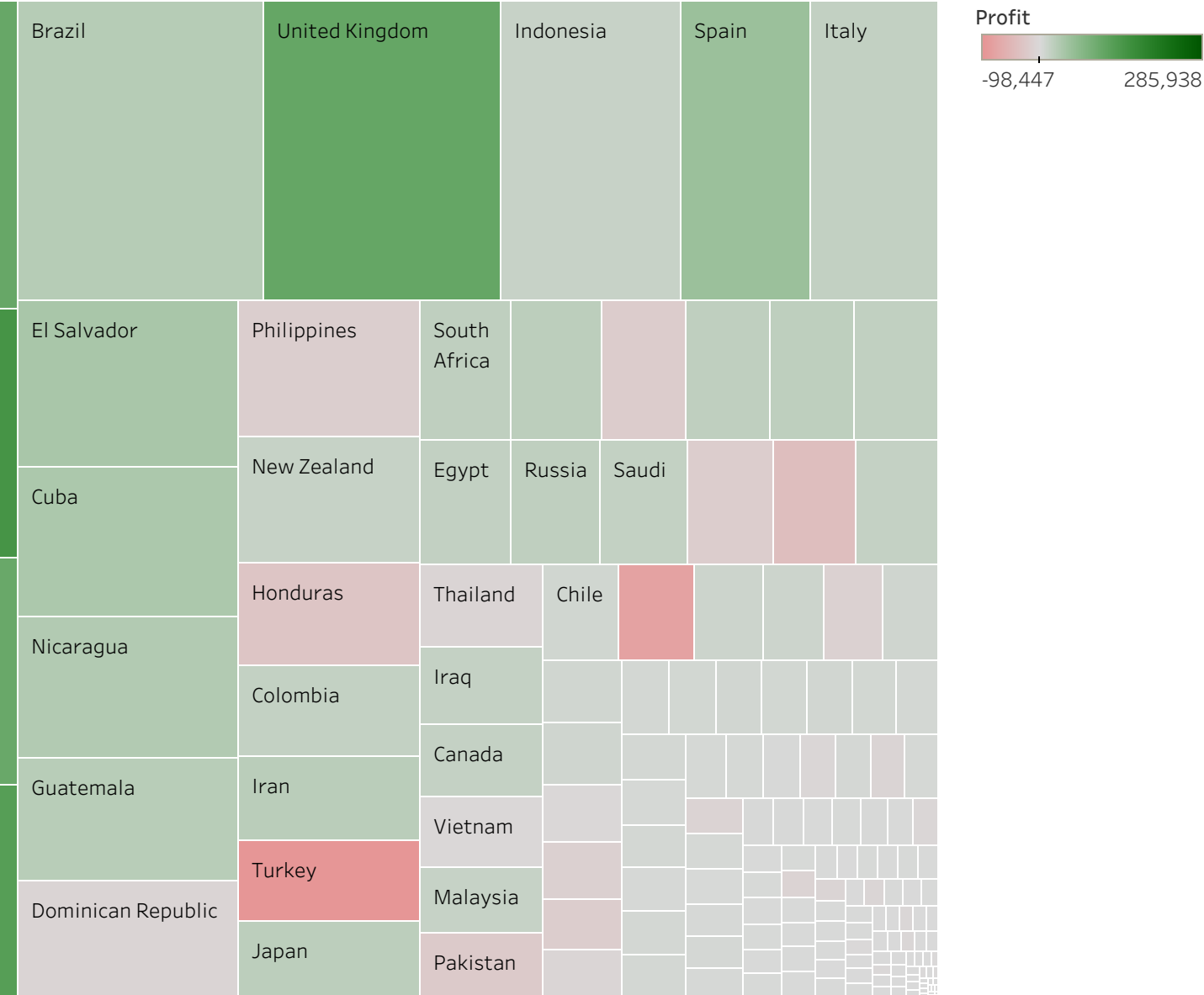
No. of Orders	Sales	Profit
25,725	15,982,927	

Profit	Discount
1,465,538	14.3%

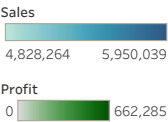
Country wise Sales and Profits



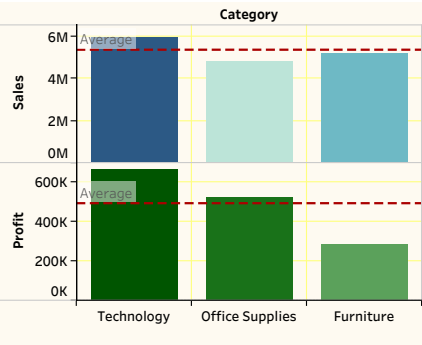
Country wise Sales and Profits



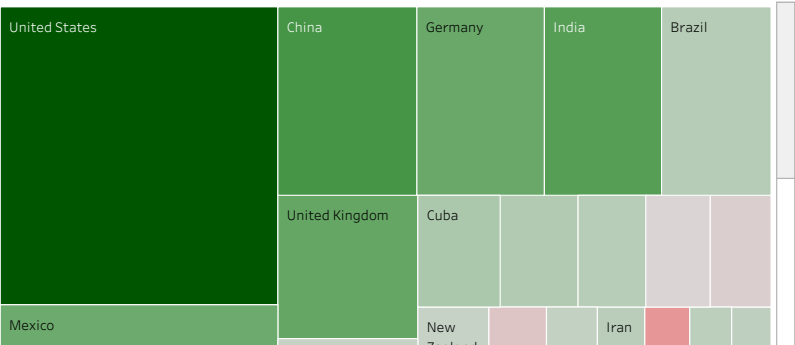
No. of Orders	Sales	Profit	Discount
25,725	15,982,927	1,465,538	14.3%



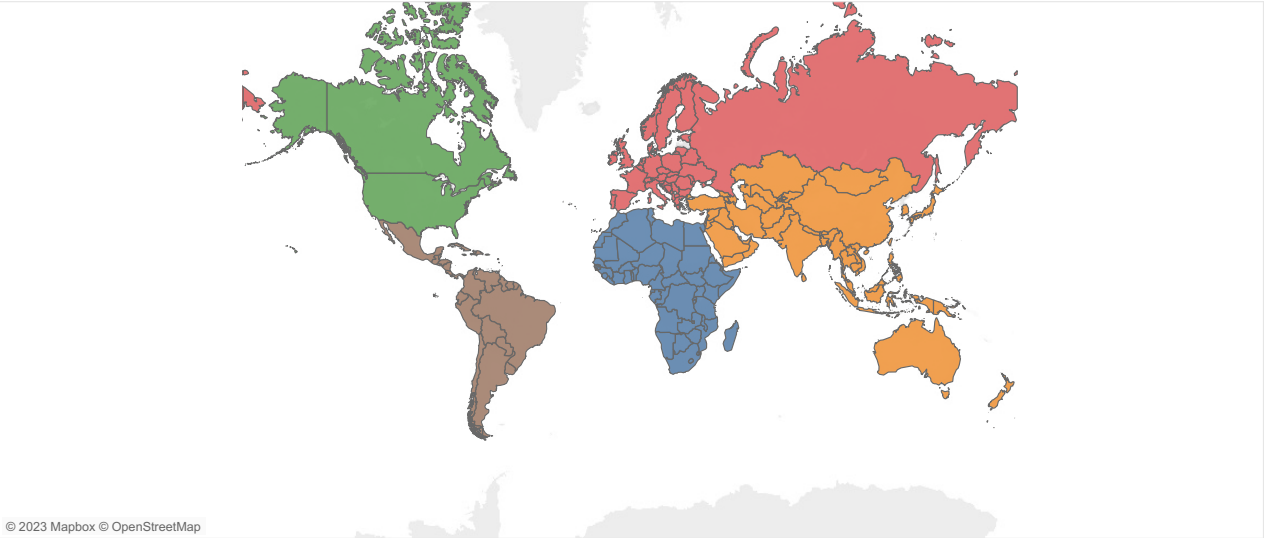
Category-wise Sales and Profit analysis



Country wise Sales and Profits



Countries map

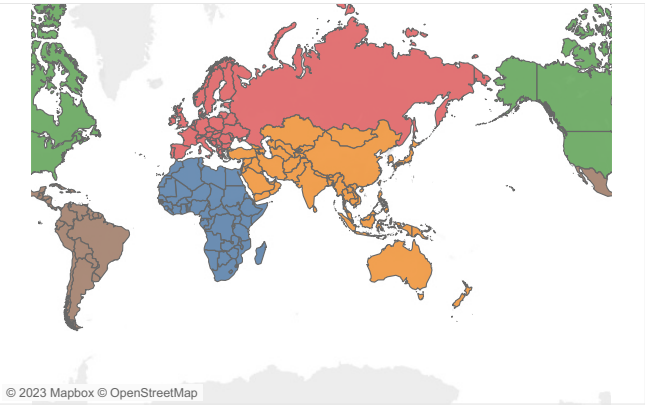


		No. of Orders	Sales
Furniture	Bookcases	2,285	1,89
	Chairs	3,195	1,94
	Furnishings	2,956	475
	Tables	835	896
Office Supplies	Appliances	1,676	1,24
	Art	4,393	478
	Binders	5,431	582
	Envelopes	2,272	222
	Fasteners	2,480	160
	Labels	2,460	97
	Paper	3,199	299
	Storage	4,565	1,43
	Supplies	2,274	308
Technology	Accessories	2,893	945
	Copiers	2,124	1,93
	Machines	1,426	892
	Phones	3,140	2,17

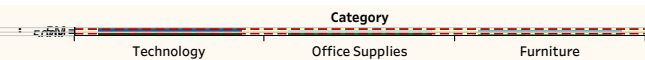
		Sales	Profit
Furniture	Bookcases	1,688	161,904
	Chairs	0,757	140,317
	Furnishings	5,300	46,785
	Tables	5,878	-63,538
Office Supplies	Appliances	3,055	141,370
	Art	3,511	57,606
	Binders	2,007	72,309
	Envelopes	2,784	28,841
	Fasteners	0,531	13,777
	Labels	,567	14,983
	Paper	9,850	58,068
	Storage	5,223	108,272
	Supplies	3,737	22,559
Technology	Accessories	5,395	129,550
	Copiers	7,606	258,568
	Machines	2,113	58,759
	Phones	4,925	215,408

		Discount
Furniture	Bookcases	15.4%
	Chairs	16.3%
	Furnishings	15.1%
	Tables	29.0%
Office Supplies	Appliances	14.2%
	Art	11.8%
	Binders	17.9%
	Envelopes	13.3%
	Fasteners	13.7%
	Labels	12.1%
	Paper	11.0%
	Storage	13.9%
	Supplies	12.8%
Technology	Accessories	12.0%
	Copiers	11.7%
	Machines	17.0%
	Phones	14.6%

Countries map



Category-wise Sales and Profit analysis



		No. of Orders	Sales	Profit	Discou..
Furnitu..	Bookcases	2,285	1,891,688	161,904	15.4%
	Chairs	3,195	1,940,757	140,317	16.3%
	Furnishings	2,956	475,300	46,785	15.1%
	Tables	835	896,878	-63,538	29.0%
Office Supplies	Appliances	1,676	1,243,055	141,370	14.2%
	Art	4,393	478,511	57,606	11.8%
	Binders	5,431	582,007	72,309	17.9%
	Envelopes	2,272	222,784	28,841	13.3%
	Fasteners	2,480	160,531	13,777	13.7%
	Labels	2,460	97,567	14,983	12.1%
	Paper	3,199	299,850	58,068	11.0%

Market

- Africa
- Asia Pacif..
- Europe
- LATAM
- USCA

Sales

5M 6M

Profit

0 662K