

CREDIT CARD TRANSACTION REPORT

Q4

Q3

Q2

Q1

Gold

Silver

Blue

Platinum

Low Income

Medium Income

High Income

F

M

Total Revenue

57M

Total Transaction Amount

45.5M

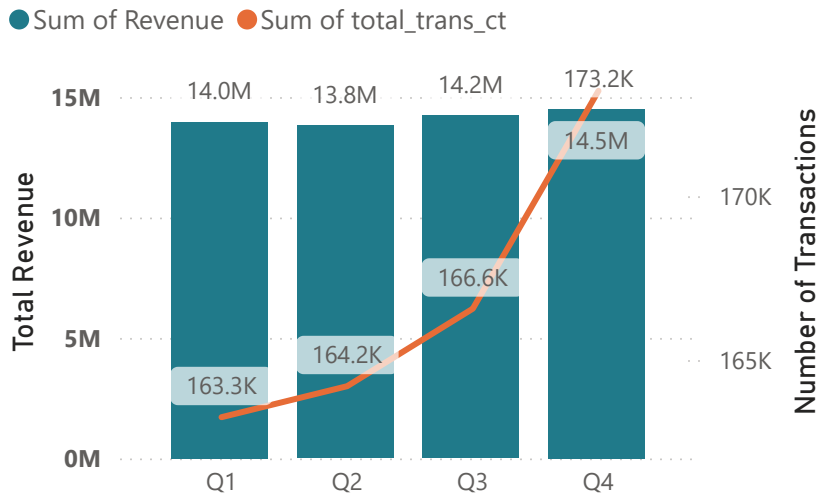
Total Interest Earned

8.0M

Number of Transactions

667K

QTR Revenue and total transactions count



Sort By Week

All

Card Category	Revenue	No. of Transactions	Total Interest Earned
---------------	---------	---------------------	-----------------------

Blue	47188612	37840749	6614173
------	----------	----------	---------

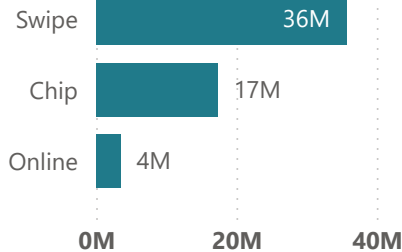
Silver	5659109	4647596	821923
--------	---------	---------	--------

Gold	2533682	2091362	384755
------	---------	---------	--------

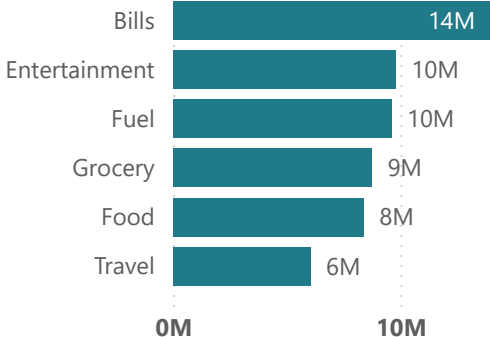
Platinum	1135608	953314	161629
----------	---------	--------	--------

Total	56517011	45533021	7982480
--------------	-----------------	-----------------	----------------

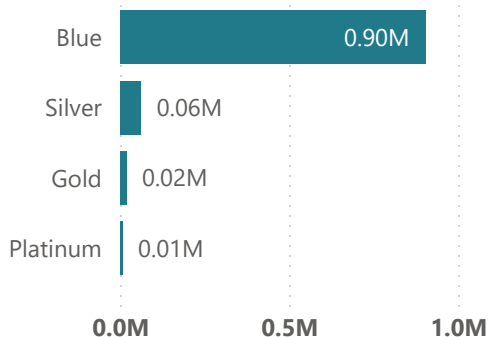
Revenue By Use



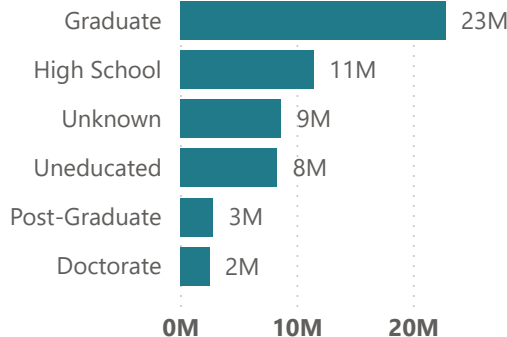
Revenue By Type of Expenditure



Customer Acquisition Cost



Revenue By Education Level



Revenue By Type Of Customer

