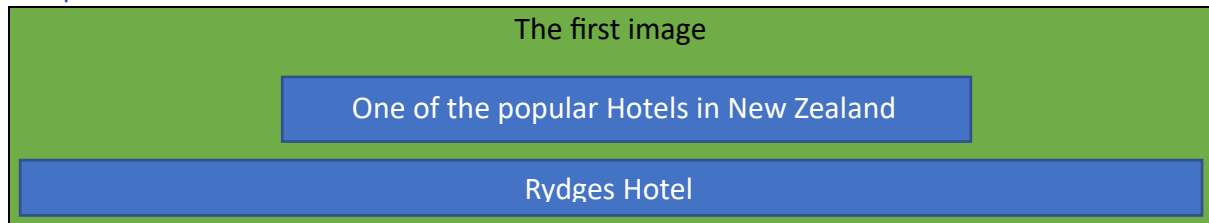


Storyboard – Banner

Home Page: <https://samboy2002.github.io/ISCG6420-P1/index.html>

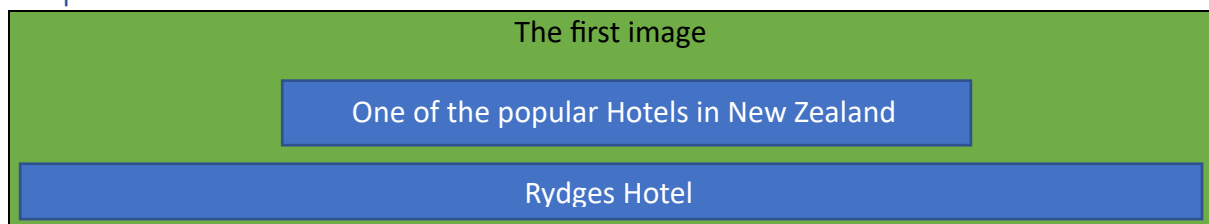
Sequence 1



Description: Display the first image of Rydges Hotel, the hotel's name, and the advertising slogan.

1. Element: image
Position: left 0, top 0
Animation: move from the right to the left.
Duration: 2s
2. Element: Text (advertising slogan)
Position: the center of the image
Animation: move from the right to the left.
Duration 2s
3. Element: Text (hotel's name)
Position: the bottom of the image
Animation: move from the right to the left
Duration: 2s

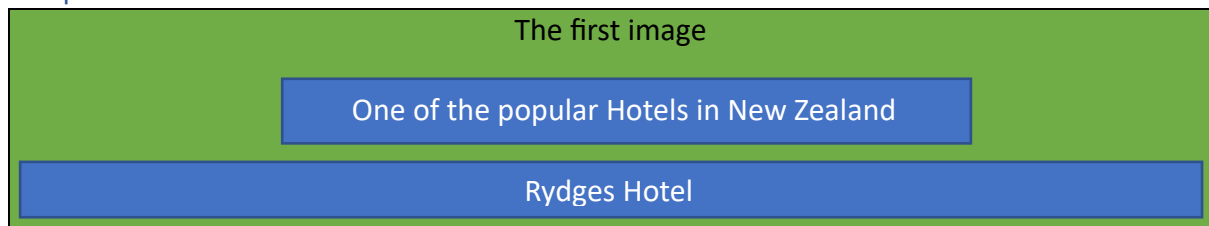
Sequence 2



Description: Text Translation

1. Element: Text (advertising slogan)
Position: the center of the image
Animation: Horizontal translation
Duration: 4s
2. Element: Text (hotel's name)
Position: the bottom of the image
Animation: Flash
Duration: 5s

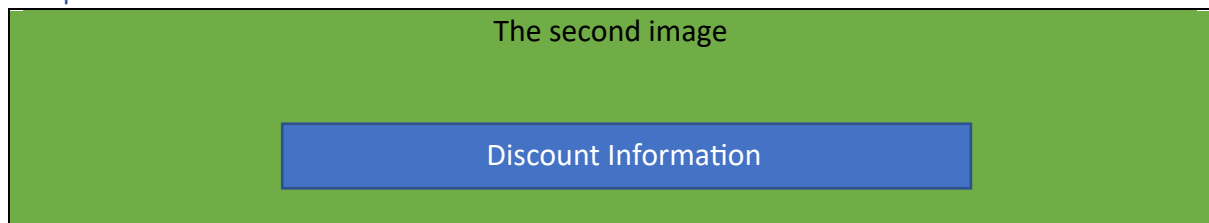
Sequence 3



Description: The first image, advertising slogan, and hotel's name are fading.

1. Element: Image
Position: left 0, top 0
Animation: Fading
Duration: 3s
2. Element: Text (advertising slogan)
Position: the center of the image
Animation: Fading
Duration: 3s
3. Element: Text (hotel's name)
Position: the bottom of the image
Animation: Fading
Duration: 3s

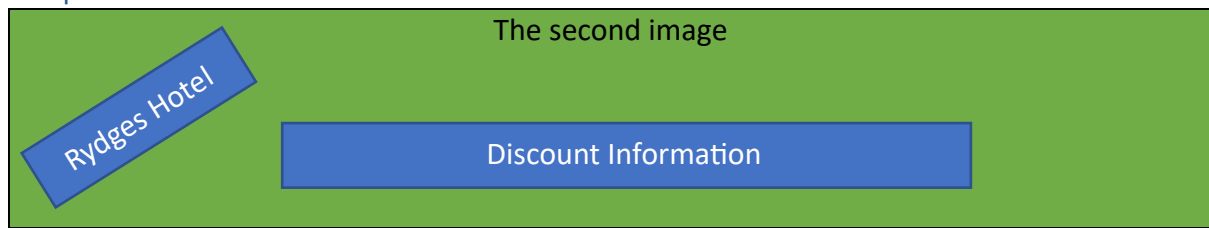
Sequence 4



Description: The second image move from the bottom and cover the first image.

1. Element: Image (the second image)
Position: left 0, top 0
Animation: Movement from the bottom to the top
Duration: 2s
Delay: 7s
2. Element: Text (discount information)
Position: the center of the second image
Animation: Movement from the bottom
Duration: 2s
Delay: 7s

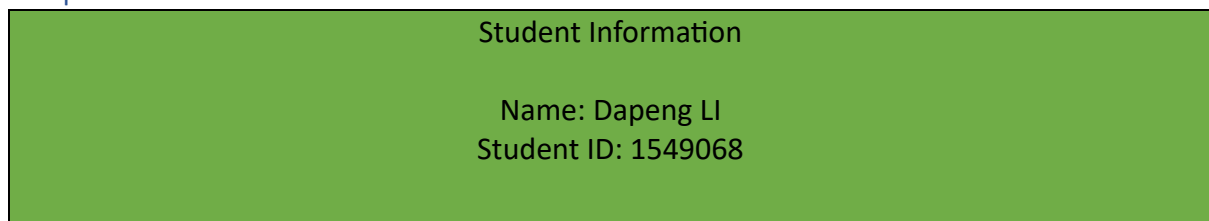
Sequence 5



Description: two words Rydges Hotel translate to another word Luxury and change the color of the text.

1. Element: Text (Rydges Hotel)
Position: the left of the second image
Rotate: -30deg
Animation: Change the font size from 100px to 25px and change the font color from dark red to white, then red.
Duration: 4s
Iteration Count: 2
Delay: 10s
2. Element: Text (Luxury)
Position: the left of the second image
Rotate: -30deg
Animation: Change the font size from 100px to 25px and change the font color from dark red to white, then red.
Duration: 4s
Iteration Count: 2
Delay: 13s

Sequence 6



Description: Display student information

Element: DIV (contain the information)

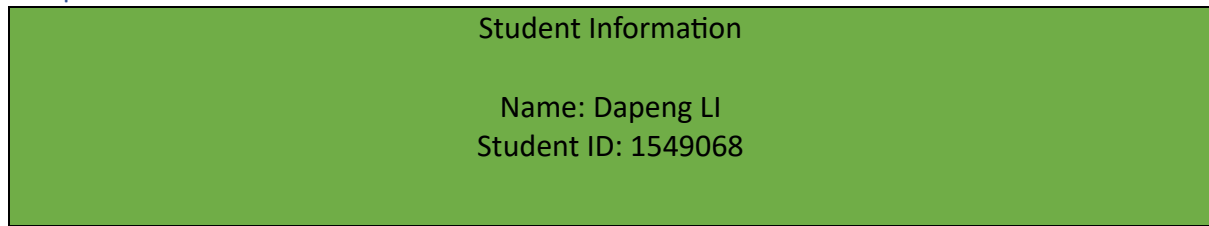
Position: left 0, top 0

Animation: Movement from the bottom to the top

Duration: 3s

Delay: 24s

Sequence 7



Description: Transform the text of the name and the student id

1. Element: Text (Name)
Position: the center of the DIV
Animation: translate from left to right and its opacity from 0 to 1
Duration: 3s
Iteration Count: 2
Delay: 27s
2. Element Text (Student ID)
Position: the center of the DIV
Animation: translate from right to left and its opacity from 0 to 1
Duration: 3s
Iteration Count: 2
Delay: 27s