



*Home*

*Demographics*

*Accounts*

*Loans*

*Cards*

*Transactions*

## CZECHOSLOVAKIA BANKING DATA

About



The Czechoslovakia bank has provided a dataset containing information about its financial activities for the past five years.

Total Count of  
Distinct Distrriacts

77

Total Count of  
Distinct Cities

11

Total Count of  
Distinct Account  
Id

4500

Total Count of  
Client

5369



Home

Demographics

Accounts

Loans

Cards

Transactions

## Overview of Accounts

Years

(Blank)

2016

2017

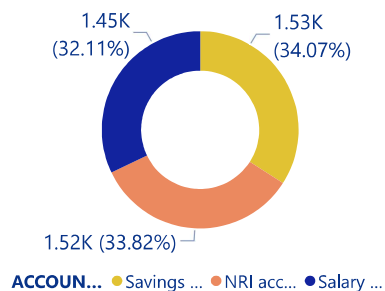
2018

2019

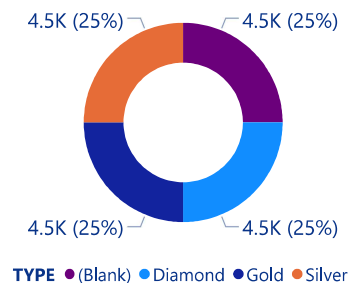
2020

Clear all slicers

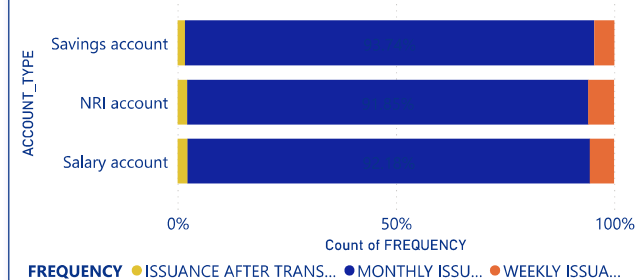
ACCOUNT ID by ACCOUNT TYPE



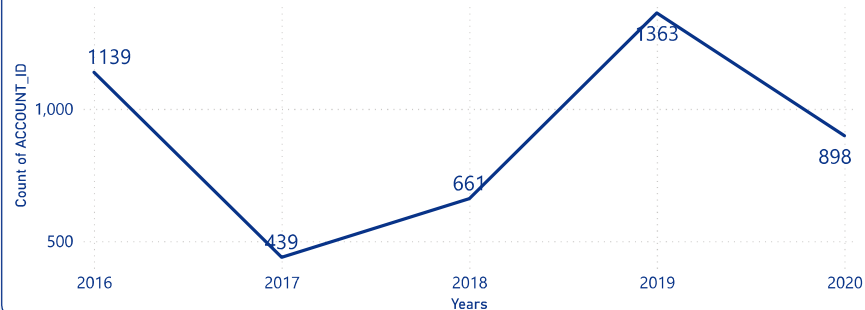
Count of ACCOUNT ID by TYPE



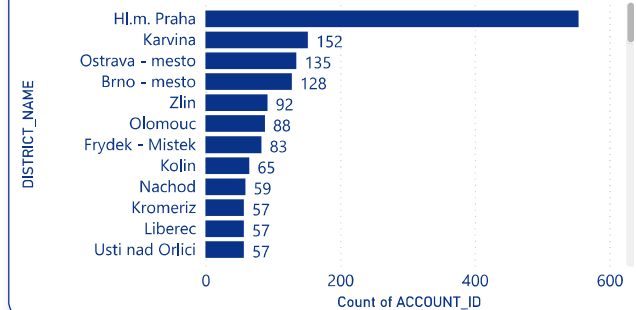
FREQUENCY by ACCOUNT TYPE and FREQUENCY



Count of ACCOUNT ID by Years



Count of ACCOUNT ID by DISTRICT NAME





Home

Demographics

Accounts

Loans

Cards

Transactions

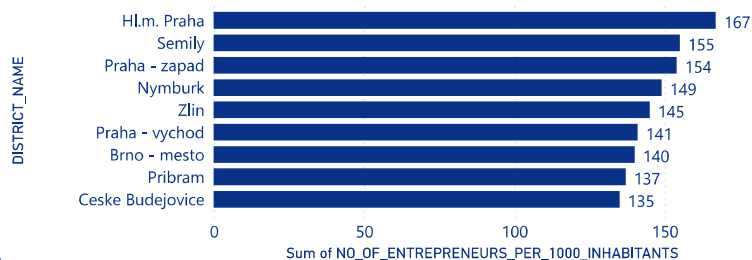
## Overview of Demographics

Average Salary  
**9.03K**

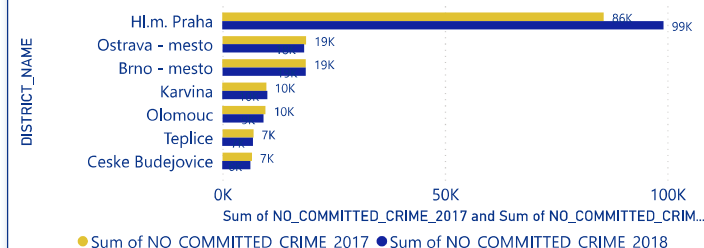
Number of Cities  
**11**

Clear all slicers

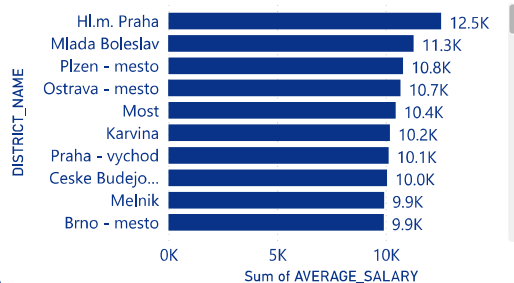
Sum of NO\_OF ENTREPRENEURS PER 1000 INHABITANTS by DISTRICT NAME



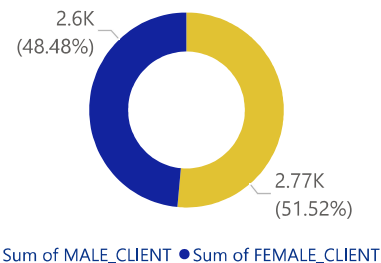
Sum of NO COMMITTED CRIME 2017 and Sum of NO COMMITTED CRIME 2018 by DISTRICT NAME



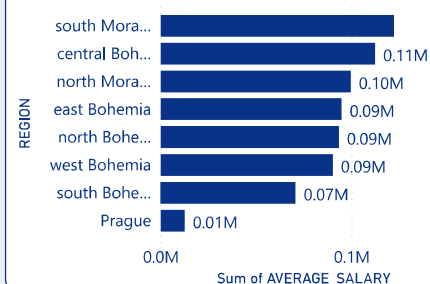
Sum of AVERAGE SALARY by DISTRICT NAME



Sum of MALE CLIENT and Sum of FEMALE CLIENT



Sum of AVERAGE SALARY by REGION





Home

Demographics

Accounts

Loans

Cards

Transactions

## Overview of Loans

Year

(Blank)

2016

2017

2018

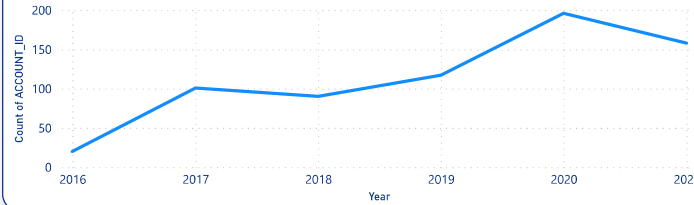
2019

2020

2021

Clear all slicers

Count of ACCOUNT\_ID by Year



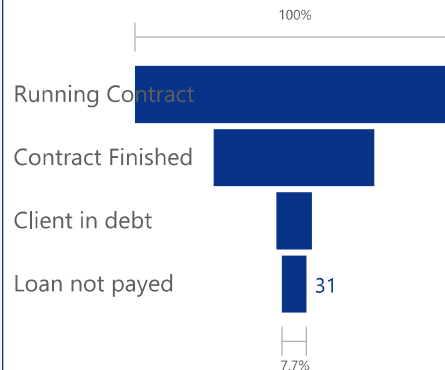
Total number of  
borrowers

682

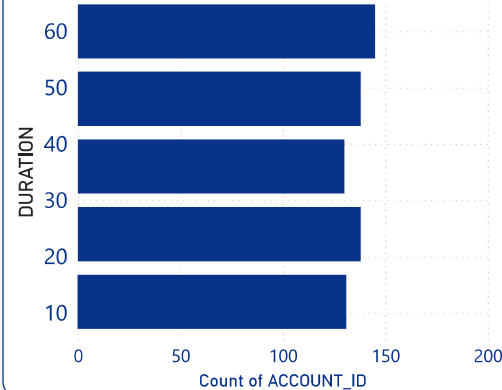
Total amount of Loan  
Disburst

103.26M

Count of ACCOUNT\_ID by STATUS



Count of ACCOUNT\_ID by DURATION



ACCOUNT_ID	Sum of AMOUNT	Sum of DURATION	STATUS
37.00	318,480.00	60.00	Client in debt
103.00	265,320.00	36.00	Client in debt
426.00	252,060.00	60.00	Client in debt
442.00	357,840.00	48.00	Client in debt
472.00	196,800.00	24.00	Client in debt
808.00	215,616.00	48.00	Client in debt
1,247.00	99,696.00	48.00	Client in debt
1,583.00	388,512.00	48.00	Client in debt
2,051.00	293,880.00	60.00	Client in debt
2,236.00	139,464.00	36.00	Client in debt
Total	103,261,740.00	24,888.00	



Home

Demographics

Accounts

Loans

Cards

Transactions

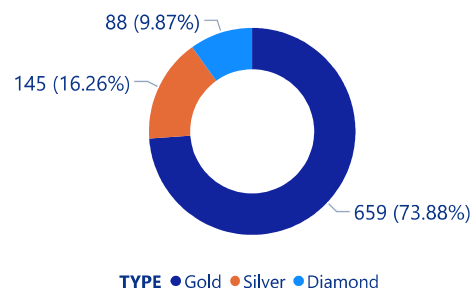
## Overview of Cards

Year

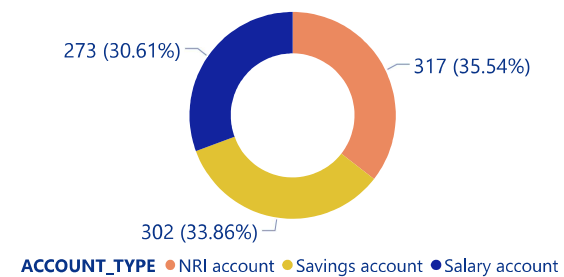
(Blank)	2016	2017	2018	2019	2020
---------	------	------	------	------	------

Clear all slicers

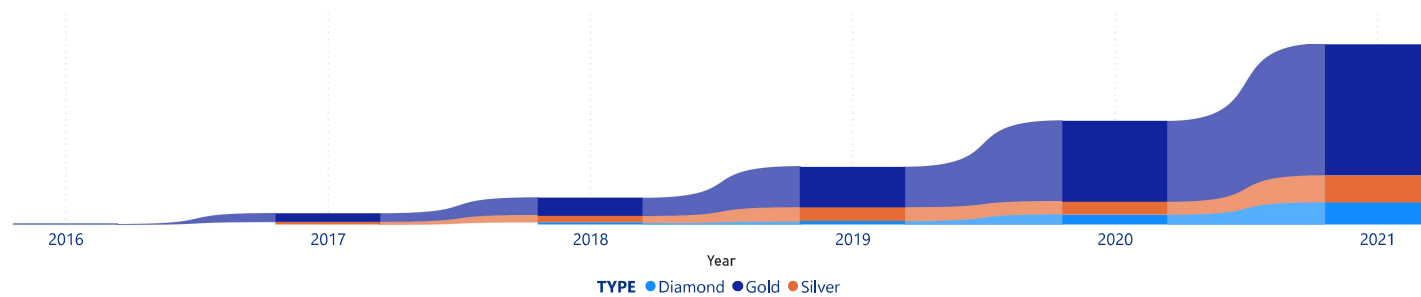
Count of CARD ID by TYPE



Count of CARD ID by ACCOUNT TYPE



Count of CARD ID by Year and TYPE





Home

Demographics

Accounts

Loans

Cards

Transactions

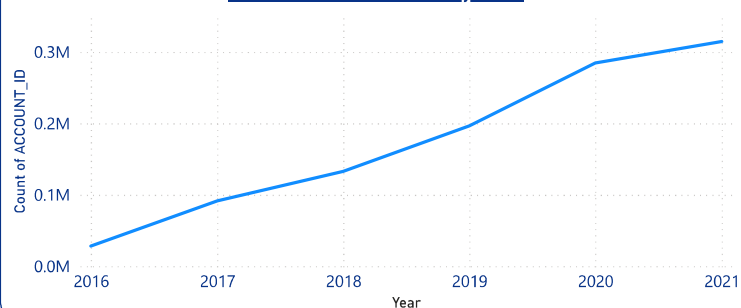
## Overview of Transaction

TXN\_YEAR

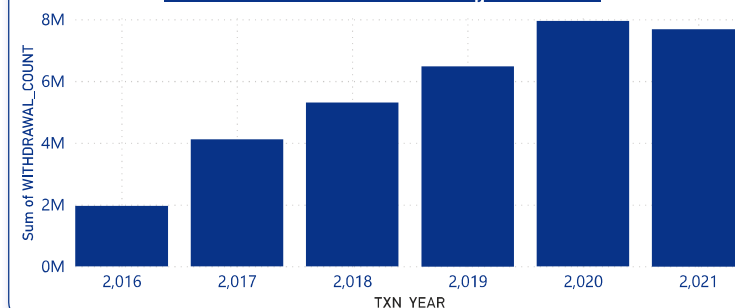
2,016.00	2,017.00	2,018.00	2,019.00	2,020.00	>
----------	----------	----------	----------	----------	---

Clear all slicers

Count of ACCOUNT\_ID by Year



Sum of WITHDRAWAL\_COUNT by TXN\_YEAR



Sum of AVG\_BALANCE by TXN\_YEAR and BANK

