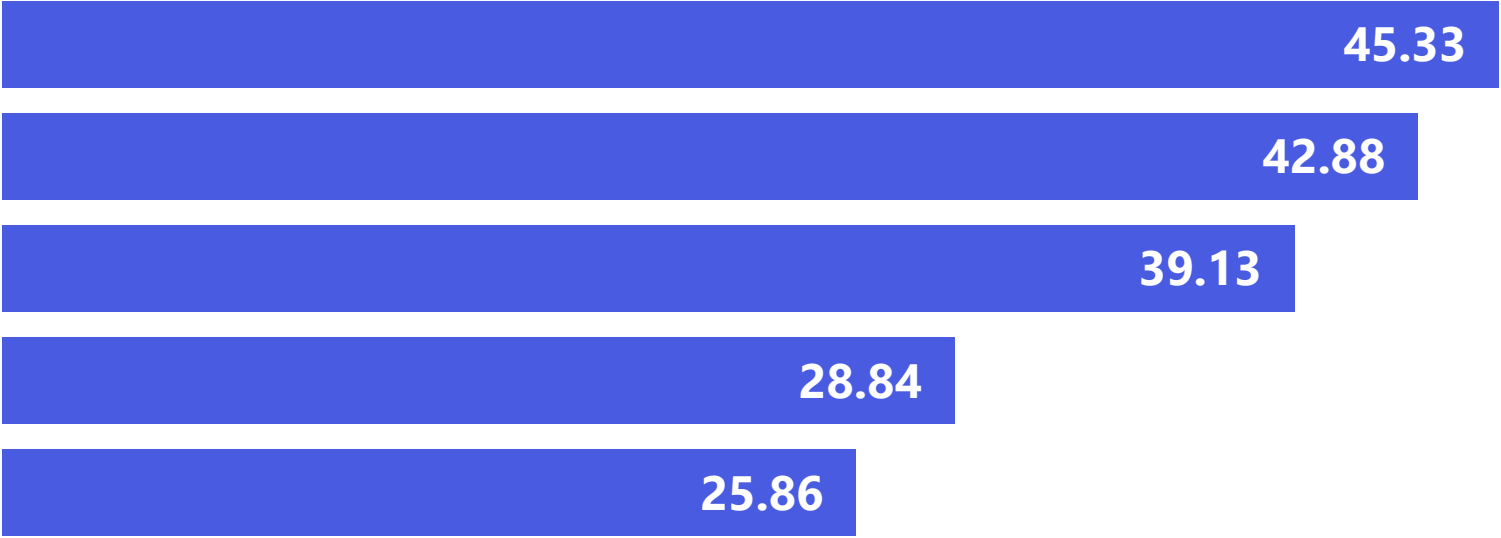



2014 - Election



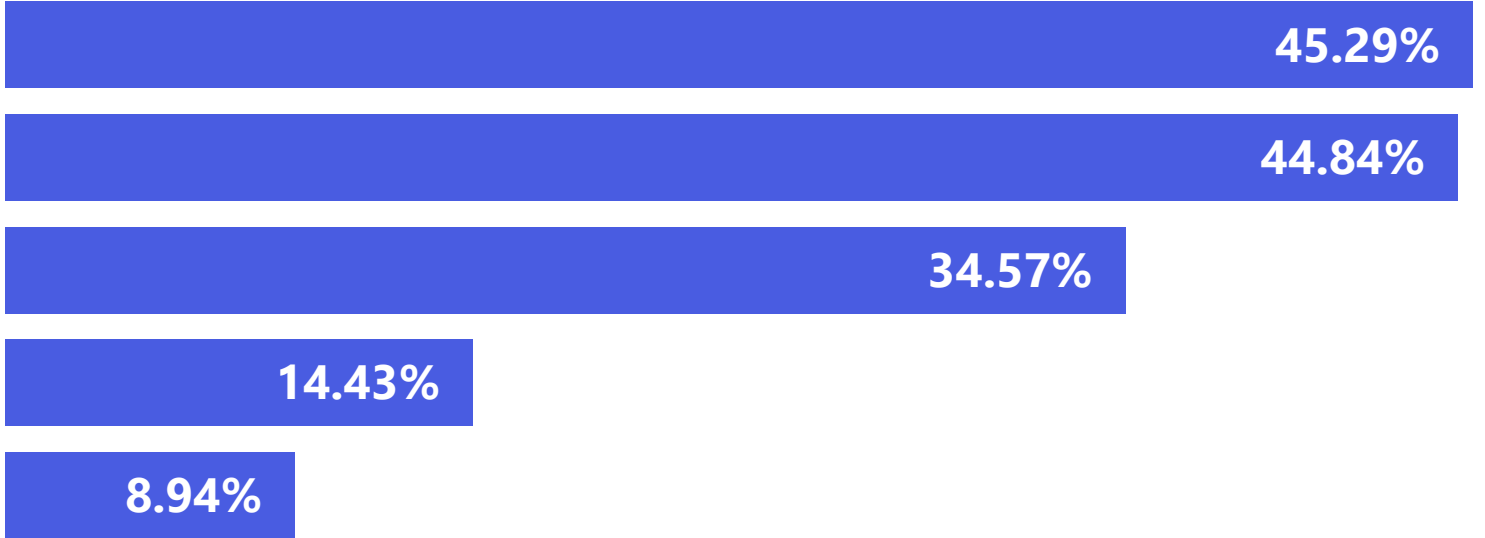
2014 Top State Turnout %

States	turnout%
Nagaland L	87.82%
Lakshadweep K D	86.61%
Tripura R	84.72%
Dadra & Nagar Haveli	84.07%
Sikkim K	83.33%

2014 Bottom State Turnout %

States	turnout%
Madhya Pradesh	61.59%
Maharashtra H	60.29%
Uttar Pradesh	58.42%
Bihar R	56.25%
Jammu & Kashmir	49.66%

2019 - Election



2019 Top State Turnout %

State	Turnout%
Lakshadweep K D	85.18%
Nagaland L	82.91%
Manipur N	82.54%
Tripura R	82.35%
West Bengal	81.72%

2019 State Bottom Turnout %

State	Turnout%
Maharashtra H	60.96%
NCT OF Delhi	60.58%
Uttar Pradesh	59.18%
Bihar R	57.30%
Jammu & Kashmir	44.84%

2014 / 2019 Party Vote Share at National Level

Party	2014_Vote Share	2019_Vote Share
BJP	30.97%	37.30%
INC	18.58%	19.46%
BSP	4.31%	3.62%
AITC	4.08%	4.06%
SP	3.58%	2.55%
ADMK	3.48%	1.35%
IND	3.06%	2.70%
TDP	2.71%	2.04%
YSRCP	2.69%	2.53%
AAAP	2.12%	0.44%
SHS	1.97%	2.09%
DMK	1.85%	2.34%
NCP	1.66%	1.38%
RJD	1.43%	1.08%
TRS	1.30%	1.25%
JD(U)	1.15%	1.45%
NOTA	1.05%	1.06%
CPI	0.81%	0.58%
JD(S)	0.72%	0.56%
SAD	0.70%	0.62%
INLD	0.54%	0.04%
AIUDF	0.45%	0.23%
LJP	0.44%	0.52%
DMDK	0.40%	0.15%
PMK	0.35%	0.37%

Non - Consecutive Elected Party

Constituency	2014_party	2019_party	2019-2014 % Difference
Alipurduars - WB	AITC	BJP	24.77%
Autonomous District - AS	INC	BJP	22.49%
Kanniyakumari - TN	BJP	INC	22.19%
Puducherry - PY	AINRC	INC	21.70%
Bhagalpur - BR	RJD	JD(U)	21.56%
Sambhal - UP	BJP	SP	21.52%
Jhanjharpur - BR	BJP	JD(U)	21.16%
Chikkballapur - KA	INC	BJP	20.15%
Ghazipur - UP	BJP	BSP	20.09%
Supaul - BR	INC	JD(U)	19.48%

Consecutive Elected Party

Constituency	Party	2019_wining_party_Vote%
Kokrajhar - AS	IND	32.75%
Kishanganj - BR	INC	33.32%
Ladakh - J&K	BJP	33.94%
Maldaha Dakshin - WB	INC	34.73%
Ludhiana - PB	INC	36.66%
Pathanamthitta - KL	INC	37.11%
Sangrur - PB	AAAP	37.40%
Jalandhar - PB	INC	37.85%
Kaushambi - UP	BJP	39.31%
Bathinda - PB	SAD	41.04%

2014 Top 5 Candidate Based on Margin Difference with Runner-Up

Constituency	winner candidate	Runnup candidate	winner's vote	runnup's vote	margin diff
Vadodara - GJ	NARENDRA MODI	MISTRI MADHUSUDAN DEVRAM	845,464	275336	570,128
Ghaziabad - UP	VIJAY KUMAR SINGH	RAJ BABBAR	758,482	191222	567,260
Navsari - GJ	C. R. PATIL	MAKSUD MIRZA	820,831	262715	558,116
Jaipur - RJ	RAMCHARAN BOHARA	DR. MAHESH JOSHI	863,358	324013	539,345
Surat - GJ	DARSHANA VIKRAM JARDOSH	DESAI NAISHADHBHAI BHUPATBHAI	718,412	185222	533,190

2019 Top 5 Candidate Based on Margin Difference with Runner-Up

Constituency	winner candidate	runnup candidate	winner's vote	runnup's vote	margin diff
Navsari - GJ	C. R. Patil	Patel Dharmeshbhai Bhimbhai	972,739	283071	689,668
Karnal - HR	Sanjay Bhatia	Kuldip Sharma	911,594	255452	656,142
Faridabad - HR	Krishan Pal	Avtar Singh Bhadana	913,222	274983	638,239
Bhilwara - RJ	Subhash Chandra Baheria	Ram Pal Sharma	938,160	326160	612,000
Vadodara - GJ	Ranjanben Bhatt	Prashant Patel (Tiko)	883,719	294542	589,177

% Split of Party Vote 2014 at State Level

state	Sum of party vote share %
[-] Manipur N	
INC	41.69%
NPF	19.90%
CPI	13.98%
BJP	11.91%
NCP	4.37%
AITC	3.73%
IND	3.04%
AAAP	0.54%
NOTA	0.53%
MDPF	0.14%
IMRD	0.10%

% Split of Party Vote 2019 at State Level

state	Sum of party vote share %
[+] Daman & Diu	100.00%
[+] Mizoram Z	100.00%
[+] Tripura R	100.00%
[-] Arunachal Pradesh	
BJP	58.22%
INC	20.69%
JD(S)	9.18%
PPA	4.25%
NPEP	4.16%
IND	2.06%
NOTA	1.14%
AIEP	0.20%

Most Nota Voted Constituency 2014

Constituency	most nota voted
Nilgiris - TN	46,559
Banswara - RJ	34,404
Dahod - GJ	32,305
RATLAM - MP	30,364
Samastipur (SC) - BR	29,211

Most Nota Voted Constituency 2019

Constituency	most nota voted
Gopalganj (SC) - BR	51,660
Aruku - AP	47,977
Paschim Champaran - BR	45,699
Nabarangpur - OD	44,582
BASTAR - CG	41,667

BJP's Top 5 Constituency Where They Have Gained Vote share in 2019 as Compared to 2014

Constituency	Party	2014 Vote Shares	2019 Vote Shares	% Vote Share Gained
Tripura West - TR	BJP	5.10%	51.77%	46.67%
Purulia - WB	BJP	7.16%	49.30%	42.14%
Tripura East - TR	BJP	6.37%	46.12%	39.74%
Ranaghat - WB	BJP	17.27%	52.78%	35.51%
Jhargram - WB	BJP	9.74%	44.56%	34.82%

BJP's Top 5 Constituency Where They Have Lost Vote share in 2019 as Compared to 2014

Constituency	Party	2014 Vote Shares	2019 Vote Shares	% vote share losses
Sangli - MH	BJP	58.43%	42.77%	15.66%
Daman & diu - D&D	BJP	53.83%	42.98%	10.85%
Bhongir - TL	BJP	15.12%	5.40%	9.72%
Muzaffarnagar - UP	BJP	59.00%	49.46%	9.54%
Warangal - TL	BJP	15.93%	7.89%	8.04%

INC's Top 5 Constituency Where They Have Gained Vote share in 2019 as Compared to 2014

Constituency	Party	INC 2014_vote_share	INC 2019_vote_share	Gained Vote shares
Arani - TN	INC	2.53%	54.00%	51.48%
Karur - TN	INC	2.91%	63.06%	60.15%
Krishnagiri - TN	INC	3.64%	52.64%	49.00%
Thiruvallur - TN	INC	3.50%	54.49%	50.98%
Tiruchirappalli - TN	INC	5.21%	59.28%	54.06%

INC's Top 5 Constituency Where They Have Lost Vote share in 2019 as Compared to 2014

Constituency	Party	INC 2014_vote_share	INC 2019_vote_share	Losses vote shares ▼
Ratnagiri - sindhudurg - MH	INC	38.27%	7.02%	31.25%
Aurangabad - MH	INC	36.51%	7.66%	28.85%
ARUNACHAL WEST - AP	INC	38.02%	14.22%	23.80%
Raiganj - WB	INC	28.50%	6.55%	21.95%
Outer manipur - MN	INC	38.45%	17.77%	20.68%



Constituency who elected candidate with less then 10% vote share at state level

State	Constituency	Candidate	Party	party % at state
Assam S	Dhubri - AS	Badruddin Ajmal	AIUDF	7.80%
Assam S	Kokrajhar - AS	Naba Kumar Sarania	IND	4.83%
Bihar R	Hajipur (SC) - BR	Pashu Pati Kumar Paras	LJP	7.86%
Bihar R	Jamui (SC) - BR	Chirag Kumar Paswan	LJP	7.86%
Bihar R	Khagaria - BR	Choudhary Mehboob Ali Kaiser	LJP	7.86%
Bihar R	Kishanganj - BR	Dr. Mohammad Jawed	INC	7.70%
Bihar R	Nawada - BR	Chandan Singh	LJP	7.86%
Bihar R	Samastipur (SC) - BR	Ramchandra Paswan	LJP	7.86%
Bihar R	Vaishali - BR	Veena Devi (W/O Dinesh Prasad Singh)	LJP	7.86%
Jammu & Kashmir	Anantnag - J&K	Hasnain Masoodi	JKN	7.89%
Jammu & Kashmir	Baramulla - J&K	Mohammad Akbar Lone	JKN	7.89%
Jammu & Kashmir	Srinagar - J&K	Farooq Abdullah	JKN	7.89%
Jharkhand H	Giridih - JH	Chandra Prakash Choudhary	AJSUP	4.33%
Karnataka A	Hassan - KA	Prajwal Revanna	JD(S)	9.67%
Karnataka A	Mandya - KA	Sumalatha Ambareesh	IND	3.89%
Kerala L	Kollam - KL	N.K.Premachandran	RSP	2.45%
Kerala L	Kottayam - KL	Thomas Chazhikadan	KEC(M)	2.07%
Kerala L	Malappuram - KL	P.K. Kunhalikutty	IUML	5.45%
Kerala L	Ponnani - KL	E. T. Mohammed Basheer	IUML	5.45%
Maharashtra H	Amravati - MH	Navnit Ravi Rana	IND	3.68%
Maharashtra H	Aurangabad - MH	Imtiaz Jaleel Syed	AIMIM	0.72%
Punjab B	Gurdaspur - PB	Sunny Deol	BJP	9.63%
Punjab B	Hoshiarpur - PB	Som Parkash	BJP	9.63%
Punjab B	Sangrur - PB	Bhagwant Mann	AAP	7.28%

# Constituency who elected candidate with less then 10% vote share at state level

State	Constituency	Candidate	Party	Party % at state
Assam S	Kokrajhar - AS	NABA KUMAR SARANIA (HIRA)	IND	9.52%
Bihar R	Hajipur (SC) - BR	RAMVILAS PASWAN	LJP	6.40%
Bihar R	Jahanabad - BR	DR. ARUN KUMAR	BLSP	3.01%
Bihar R	Jamui (SC) - BR	CHIRAG KUMAR PASWAN	LJP	6.40%
Bihar R	Karakat - BR	UPENDRA KUSHWAHA	BLSP	3.01%
Bihar R	Katihar - BR	TARIQ ANWAR	NCP	1.20%
Bihar R	Khagaria - BR	CHOUDHARY MAHBOOB ALI KAISER	LJP	6.40%
Bihar R	Kishanganj - BR	MOHAMMAD ASRARUL HAQUE	INC	8.42%
Bihar R	Munger - BR	VEENA DEVI	LJP	6.40%
Bihar R	Samastipur (SC) - BR	RAM CHANDRA PASWAN	LJP	6.40%
Bihar R	Sitamarhi - BR	RAM KUMAR SHARMA	BLSP	3.01%
Bihar R	Supaul - BR	RANJEET RANJAN	INC	8.42%
Bihar R	Vaishali - BR	RAMA KISHORE SINGH	LJP	6.40%
Jharkhand K	Dumka - JK	SHIBU SOREN	JMM	9.28%
Jharkhand K	Rajmahal - JK	VIJAY KUMAR HANSDAK	JMM	9.28%
Kerala L	Kollam - KL	N.K.PREMACHANDRAN	RSP	2.27%
Kerala L	Kottayam - KL	JOSE K. MANI	KEC(M)	2.36%
Kerala L	Malappuram - KL	E. AHAMED	IUML	4.54%
Kerala L	Ponnani - KL	E. T. MOHAMMED BASHEER	IUML	4.54%
Kerala L	Thrissur - KL	C. N. JAYADEVAN	CPI	7.59%
Maharashtra H	Hatkanangle - MH	RAJU SHETTY	SWP	2.27%
Punjab B	Gurdaspur - PB	VINOD KHANNA	BJP	8.73%
Punjab B	Hoshiarpur - PB	VIJAY SAMPLA	BJP	8.73%
Tamil Nadu	Dharmapuri - TN	ANBUMANI RAMADOSS	DMK	4.44%