

ECOMMERCE SALES DASHBOARD

Quarter

Qtr 1 Qtr 2 Qtr 3

STATES

State

All

438K

Sum of Amount

36.96K

Sum of Profit


5615

Sum of Quantity

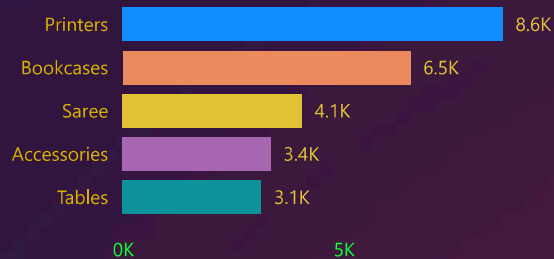
121.01K

Sum of AOV

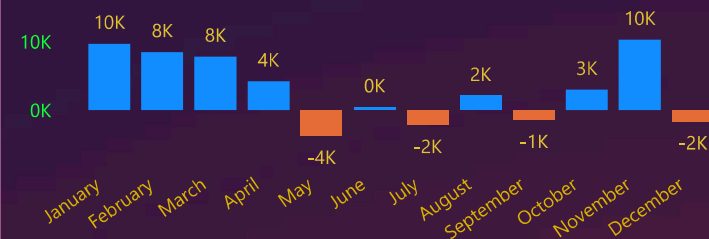
Sum of Amount by State



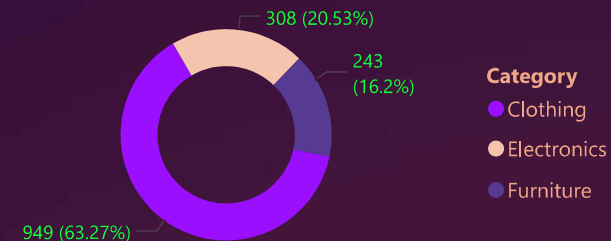
Profit by Sub-Category



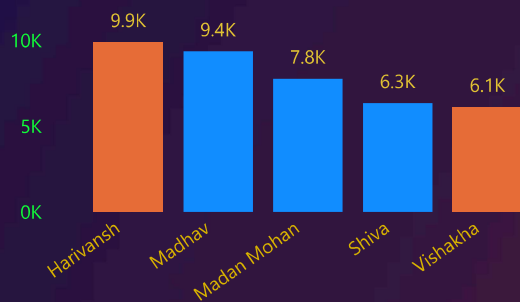
Profit by Month



Quantity by Category



Sum of Amount by CustomerName



Sum of Profit by Month



Quantity by PaymentMode

