

Task 1

Bug ID	#1
Title	Incorrect indication in step progress bar
Reporter	Muhammad Sami Khan
Submit Date	21/01/2023
Platform	IOS 14.3
Browser	Safari v14.0.2
Latest Version	1.30.0
Affected Version	Enter the affected version
Severity	Low
Assigned to	Product owner decides
Priority	Product owner decides

Descriptions

Steps to reproduce:

- 1.Open vehicle model selection page.
- 2.Look at the step progress bar.

Observed behaviour:

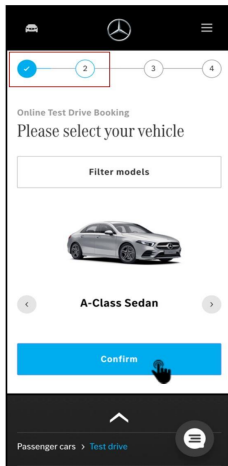
"First step is marked as ticked by default and the second step in the progress bar is auto selected".

Expected behaviour:

"First step is marked as 1 before proceeding to the next step and the second step is not auto selected".

Visual Proof:

Please see the below screenshot



ID number	#2
Title	Incorrect numbering in step progress bar
Reporter	Muhammad Sami Khan
Submit Date	21/01/2023
Platform	IOS 14.3
Browser	Safari v14.0.2
Latest Version	1.30.0
Severity	Low
Assigned to	Product owner decides
Priority	Product owner decides

Descriptions

Steps to reproduce:

- 1.Open vehicle model selection page.
2. Select the model and click on “**CONFIRM**” CTA button
3. Select ‘show as list’ CTA button and look at the step progress bar.

Observed behaviour: ●

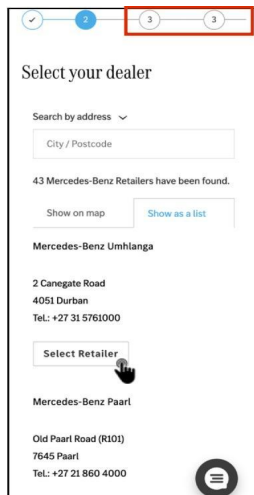
“Incorrect numbering will be shown on the step progress bar (3 is shown twice) ”.

Expected behaviour: ●

“Correct numbering should be shown in the step progress bar”.

Visual Proof:

Please see the below screenshot



ID number	#3
Title	Irregular spacing between the Telephone number and capitalisation error in telephone spelling i.e “TeL”
Reporter	Muhammad Sami Khan
Submit Date	21/01/2023
Platform	IOS 14.3
Browser	Safari v14.0.2
Latest Version	1.30.0
Severity	Low
Assigned to	Product owner decides
Priority	Product owner decides

Descriptions

Steps to reproduce:

1. Open vehicle model selection page.
2. Select the model and click on the “**CONFIRM**” CTA button.
3. Select the 'show as list' button and look at the two given telephone numbers.
4. Also look at the TeL spelling.

Observed behaviour: ❌ ●

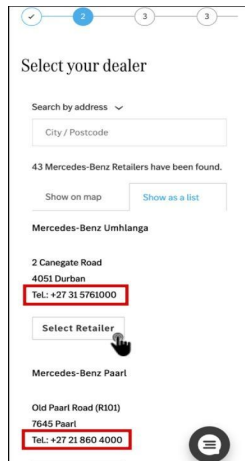
1. Two different formats of telephone numbers are displayed.
2. Capitalization error in Telephone spelling i.e TeL.

Expected behaviour: ✅ ●

1. Telephone numbers are shown in the same format”.
2. No capitalization error in Telephone spelling.

Visual Proof:

Please refer to below attached screenshots



ID number	#4
Title	Fuel and Transmission filters are selected by default and dropdown arrow is missing in Transmission and Model container
Reporter	Muhammad Sami Khan
Submit Date	21/01/2023
Platform	IOS 14.3
Browser	Safari v14.0.2
Latest Version	1.30.0
Severity	Low
Assigned to	Product owner decides
Priority	Product owner decides

Descriptions

Case 1 (Fuel and Transmission filters are selected by default)

Steps to reproduce:

1. Open vehicle model selection page.
2. Select the model and click on the **"CONFIRM"** CTA button.
3. Select the dealer and proceed to the next step.
4. Look at the Fuel and Transmission Filters.

Observed behaviour: ●

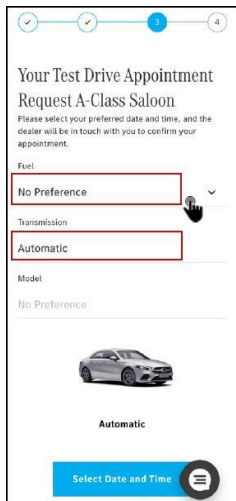
"Fuel and transmission are selected as **"No preference"** and **"Automatic"** by default".

Expected behaviour: ●

"Fuel and transmission should not be selected by default".

Visual Proof:

Please refer to below attached screenshot



Case 2: (Missing dropdown menu arrow)

Steps to reproduce:

1. Open vehicle model selection page.
2. Select the model and click on the **"CONFIRM"** CTA button.
3. Select the dealer and proceed to the next step.
4. Look at the Transmission and Model containers.

Observed behaviour: ●

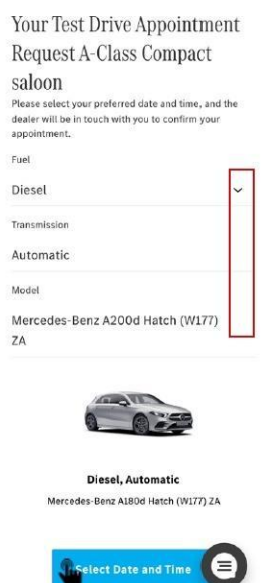
"Dropdown menu arrow in Transmission and Model filters are missing".

Expected behaviour: ●

"Dropdown menu arrow is shown in front of Transmission and Model"

Visual Proof:

Please refer to below attached screenshot



ID number	#5
Title	Step progress bar is missing
Reporter	Muhammad Sami Khan
Submit Date	21/01/2023
Platform	IOS 14.3
Browser	Safari v14.0.2
Latest Version	1.30.0
Severity	Low
Assigned to	Product owner decides
Priority	Product owner decides

Descriptions

Steps to reproduce:

1. Open vehicle model selection page.
2. Select the model and click on the “**CONFIRM**” CTA button.
3. Select the dealer and proceed to the next step.
4. Click on fuel preference as “Diesel” and transmission as “Automatic” and in the header step progress bar will disappear.

Observed behaviour:

“Once you click on your preferences the step progress bar will disappear”.

Expected behaviour:

“After selecting the preferences the step progress bar should not disappear”.

Visual Proof:

Please refer to below attached screenshot

Your Test Drive Appointment

Request A-Class Compact saloon

Please select your preferred date and time, and the dealer will be in touch with you to confirm your appointment.

Fuel

Diesel

Transmission

Automatic

Model

Mercedes-Benz A200d Hatch (W177)
ZA



Diesel, Automatic

Mercedes-Benz A180d Hatch (W177) ZA

Select Date and Time

ID number	#6
Title	Incorrect year in calendar view
Reporter	Muhammad Sami Khan
Submit Date	21/01/2023
Platform	IOS 14.3
Browser	Safari v14.0.2
Latest Version	1.30.0
Severity	Medium
Assigned to	Product owner decides
Priority	Product owner decides

Descriptions

Steps to reproduce:

1. Open vehicle model selection page.
2. Now select the model and click on the **"CONFIRM"** CTA button.
3. Select the dealer and proceed to the next step.
4. Next in the filter selection view, select your desired filters in fuel, transmission and model filters.
5. Now choose the desired Date and Time

Observed behaviour: ●

"Result shows us a different year from the selected one".

Expected behaviour: ●

"Date and time should be same in results as selected from calendar view"

Visual Proof:

Please refer to the attached screenshot



ID number	#7
Title	"Mar" is shown in calendar view while selecting Date and Time
Reporter	Muhammad Sami Khan
Submit Date	21/01/2023
Platform	IOS 14.3
Browser	Safari v14.0.2
Latest Version	1.30.0
Severity	Low
Assigned to	Product owner decides
Priority	Product owner decides

Descriptions

Steps to reproduce:

1. Open vehicle model selection page.
2. Select the model and click on the "**CONFIRM**" CTA button.
3. Select the dealer and proceed to the next step.
4. Next in the filter selection view, select your desired filters in fuel, transmission and model filters.
5. Now choose the desired Date and Time.

Observed behaviour: ●

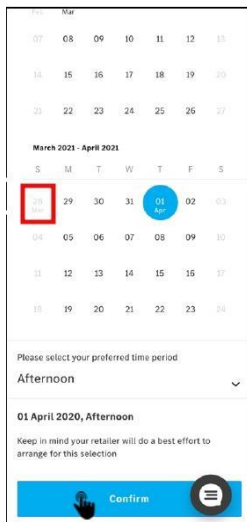
"Mar" is shown below the 28 in the calendar".

Expected behaviour: ●

"Mar is not shown below 28 in the calendar".

Visual Proof:

Please refer to the attached screenshot



ID number	#8
Title	Irregular vertical spacing between the textboxes of personal details.
Reporter	Muhammad Sami Khan
Submit Date	21/01/2023
Platform	IOS 14.3
Browser	Safari v14.0.2
Latest Version	1.30.0
Severity	Low
Assigned to	Product owner decides
Priority	Product owner decides

Descriptions

Steps to reproduce:

1. Open vehicle model selection page.
2. Select the model and click on the “**CONFIRM**” CTA button.
3. Select the dealer and proceed to the next step.
4. Next in the filter selection view, select your desired filters in fuel, transmission and model filters.
5. Now click on the Date and Time CTA button.
6. Choose your desired date and time and proceed to the next step by clicking on the **Confirm** button
7. Then the personal details page appears.
8. Look at the vertical spaces between the textboxes.

Observed behaviour: ●

“Irregular vertical spacing between the textboxes of personal details are observed”.

Expected behaviour: ●

“No irregular vertical spacing between the boxes of the personal details field”.

Visual Proof:

Please see attached below screenshot

Progress bar: 1. 2. 3. 4. (Active)

Your Personal Details

Title: Mr.

First name: Tobias

Last name: Hoffmann

Email: tobias.hoddmann@lemo.de

Phone: +4991758467390

Driver's License Number (Optional)

Additional Information (Optional)

Declaration of Consent

I consent to Mercedes-Benz South Africa Limited

ID number	#9
Title	'Driver licence number' textbox background colour is faded in Personal Details page
Reporter	Muhammad Sami Khan
Submit Date	21/01/2023
Platform	IOS 14.3
Browser	Safari v14.0.2
Latest Version	1.30.0
Severity	Low
Assigned to	Product owner decides
Priority	Product owner decides

Descriptions

Steps to reproduce:

1. Open vehicle model selection page.
2. Select the model and click on the “**CONFIRM**” CTA button.
3. Select the dealer and proceed to the next step.
4. Next in the filter selection view, select your desired filters in fuel, transmission and model filters
5. Now click on the Date and Time CTA button.

6. Choose your desired date and time and proceed to the next step b
7. Then the personal details page appears.
8. Enter personal details till phone.

Observed behaviour: ●

“Driver licence number textbox background colour is faded.”.

Expected behaviour: ●

“Driver licence number background colour should be the same as other textboxes”.

Visual Proof:

Please see the attached evidence below.

ID number	#10
Title	Auto selected checkbox in Declaration of Consent textblock
Reporter	Muhammad Sami Khan
Submit Date	21/01/2023
Platform	IOS 14.3
Browser	Safari v14.0.2
Latest Version	1.30.0
Severity	Low
Assigned to	Product owner decides
Priority	Product owner decides

Descriptions

Steps to reproduce:

1. Open vehicle model selection page.

2. Select the model and click on the “**CONFIRM**” CTA button.
3. Select the dealer and proceed to the next step.
4. Next in the filter selection view, select your desired filters in fuel, transmission and model filters.
5. Now click on the Date and Time CTA button.
6. Then the “**Your Personal Details**” page will appear.
7. Fill your details and scroll down to the **Declaration of Consent** block.
8. Select the **Yes** checkbox.

Observed behaviour: ●

“No checkbox is auto selected”.

Expected behaviour: ●

“Only **Yes** checkbox is selected”.

Visual Proof:

Please refer to attached evidence below

Phone
+4991758467390

Driver's License Number (Optional)

Additional Information (Optional)

Declaration of Consent

I consent to Mercedes-Benz South Africa Limited, the Daimler Group of Companies, Dealership network and agents, using my personal details and information provided to contact me about group products, financial services, special offers, customer services, events or for the purposes of research and analysis.

☒ Yes
☐ No

Information and availability of the vehicle are subject to change and without notice. Images shown are a general indication of the model and therefore some features / equipment / colours may not be available in your country.

Submit

ID number	#11
Title	Incorrect information displayed in booking summary page
Reporter	Muhammad Sami Khan
Submit Date	21/01/2023
Platform	IOS 14.3
Browser	Safari v14.0.2

Latest Version	1.30.0
Severity	Medium
Assigned to	Product owner decides
Priority	Product owner decides

Descriptions

Steps to reproduce:

1. Open vehicle model selection page.
2. Select the model and click on the **"CONFIRM"** CTA button.
3. Select the dealer whose address is **"2 Cagnete Road, 4051 Durban"** and proceed to the next step.
4. Next in the filter selection view, select Diesel as fuel type, Automatic as Transmission type and Mercedes-Benz A200d Hatch (W177) ZA as model of car.
5. Now click on the Date and Time CTA button.
6. Choose the desired date and time as **01 April 2021, afternoon** and click on the **Submit** button.
7. Then the **"Your Personal Details"** page will appear.
8. Enter your details and scroll down to the **Declaration of Consent** block.
9. Select the **Yes** checkbox and proceed to the next step by clicking on the Submit button.
10. Booking summary page is shown.

Observed behaviour: ●

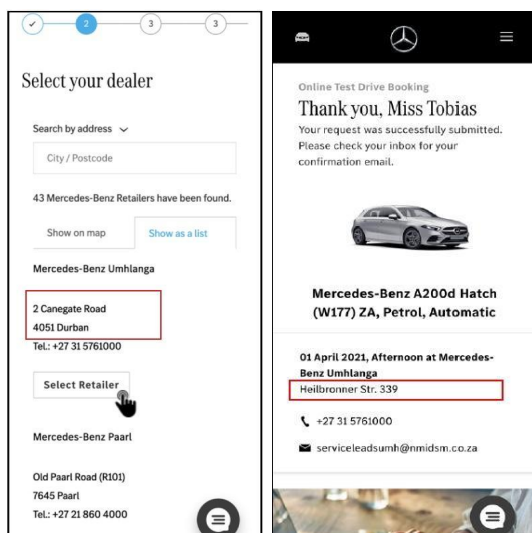
"Wrong retailer address and fuel type are shown"

Expected behaviour: ●

"Selected retailer address and fuel type are shown correctly".

Visual Proof:

Please see the screenshots of selected and shown filters below.



Your Test Drive Appointment Request A-Class Compact saloon

Please select your preferred date and time, and the dealer will be in touch with you to confirm your appointment.

Fuel

Diesel

Transmission

Automatic

Model

Mercedes-Benz A200d Hatch (W177)
ZA



Diesel, Automatic

Mercedes-Benz A180d Hatch (W177) ZA

Select Date and Time



Online Test Drive Booking

Thank you, Miss Tobias

Your request was successfully submitted.
Please check your inbox for your
confirmation email.



**Mercedes-Benz A200d Hatch
(W177) ZA, Petrol, Automatic**

**01 April 2021, Afternoon at Mercedes-
Benz Umhlanga**
Heilbronner Str. 339

+27 31 5761000

serviceleadsumh@nmidsm.co.za

