

Cucumber Report

Feb 27, 2025, 7:12:41 PM

Start : Feb 27, 7:12:00.023 PM

End : Feb 27, 7:12:39.695 PM

Duration : 39.672 s

Features

Scenarios

Steps

PASSED - 0
FAILED - 1
SKIPPED - 0

PASSED - 0
FAILED - 1
SKIPPED - 0

PASSED - 1
FAILED - 1
SKIPPED - 1



Feature		Scenario				Step			
Name	Duration	T	P	F	S	T	P	F	S
<u>Registration Page-Static Heade</u>	39.672 s	1	0	1	0	3	1	1	1

#	Feature Name	Scenario Name
1	<u>Registration Page-Static Heade</u>	<u>Verify wishlist option displays in the header and after clicking the wishlist the user can see user's wishlist</u>

TAG	Scenario				Feature			
Name	T	P	F	S	T	P	F	S
@Verify_wishlist_option_displays_in_the_header_and_after_clicking_the_wishlist_the_user_can_see_user's_wishlist	1	0	1	0	1	0	1	0
@TC_0014	1	0	1	0	1	0	1	0
@RegistartionPageStaticHeader	1	0	1	0	1	0	1	0





#	Feature Name	T	P	F	S	Duration
1	<u>Registration Page-Static Heade</u>	1	0	1	0	39.672 s

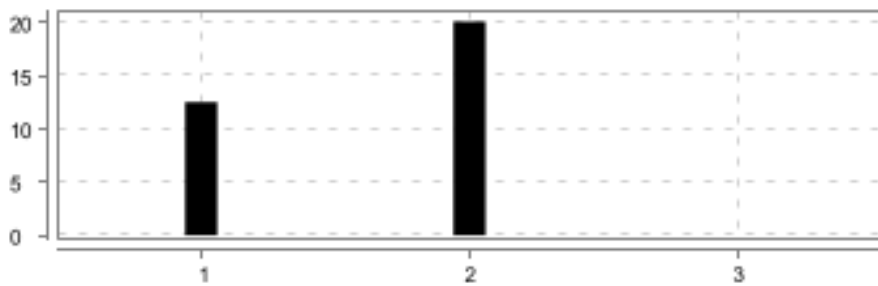



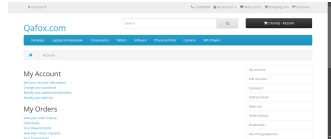
#	Feature Name	Scenario Name	T	P	F	S	Duration
1	<u>Registration Page-Static Heade</u>	<u>Verify wishlist option displays in the header and after clicking the wishlist the user can see user's wishlist</u>	3	1	1	1	39.659 s

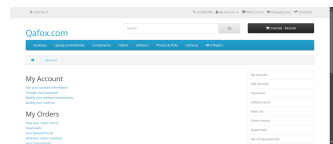
Registration Page-Static Heade

FAILED	DURATION - 39.672 s	Scenarios Total - 1 Pass - 0 Fail - 1 Skip - 0		Steps Total - 3 Pass - 1 Fail - 1 Skip - 1	
/ 7:12:00.023 PM // 7:12:39.695 PM /					

Verify wishlist option displays in the header and after clicking the wishlist the user can see user's wishlist

FAILED	DURATION - 39.659 s		Steps Total - 3 Pass - 1 Fail - 1 Skip - 1	
/ 7:12:00.036 PM // 7:12:39.695 PM /				
Registration Page-Static Heade @Verify_wishlist_option_displays_in_the_header_and_ - after_clicking_the_wishlist_the_user_can_see_user's_w- ishlist@TC_0014 @RegistartionPageStaticHeader				

#	Step / Hook Details	Status	Duration
1	Given I Log in with valid credentials	PASSED	12.528 s
	AFTER_STEP - com.pdl.hooks.Hooks.takeScreenshot(io.cucumber.java.Scenario)	PASSED	0.427 s
			
2	Then I Click the "Wishlist" option in the header	FAILED	20.110 s
	<p>org.openqa.selenium.NoSuchElementException: no such element: Unable to locate element: {"method":"xpath","selector":"//span[text()='Wish List (0)']"} (Session info: chrome=133.0.6943.142) For documentation on this error, please visit: https://www.selenium.dev/documentation/webdriver/troubleshooting/errors/#no-such-element-exception Build info: version: '4.11.0', revision: '040bc5406b' System info: os.name: 'Windows 10', os.arch: 'amd64', os.version: '10.0', java.version: '23.0.2' Driver info: org.openqa.selenium.chrome.ChromeDriver Command: [90053274ed81f4c3c4ed06756bc4769, findElement {using=xpath, value=//span[text()='Wish List (0)']}] Capabilities {acceptInsecureCerts: false, browserName: chrome, browserVersion: 133.0.6943.142, chrome: {chromedriverVersion: 133.0.6943.141 (2a5d6da0d61..., userDataDir: C:\Users\Admin\AppData\Loca...}, fedcm:accounts: true, goog:chromeOptions: {debuggerAddress: localhost:52430}, networkConnectionEnabled: false, pageLoadStrategy: normal, platformName: windows, proxy: Proxy(), se.cdp: ws://localhost:52430/devtoo..., se.cdpVersion: 133.0.6943.142, setWindowRect: true, strictFileInteractability: false, timeouts: {implicit: 0, pageLoad: 300000, script: 30000},</p>		

#	Step / Hook Details	Status	Duration
	<p>unhandledPromptBehavior: dismiss and notify, webauthn:extension:credBlob: true, webauthn:extension:largeBlob: true, webauthn:extension:minPinLength: true, webauthn:extension:prf: true, webauthn:virtualAuthenticators: true} Session ID: 900553274ed81f4c3c4ed06756bc4769</p> <p>at java.base/jdk.internal.reflect.DirectConstructorHandleAccessor.newInstance(DirectConstructorHandleAccessor.java:62) at java.base/java.lang.reflect.Constructor.newInstanceWithCaller(Constructor.java:501) at java.base/java.lang.reflect.Constructor.newInstance(Constructor.java:485) at org.openqa.selenium.remote.codec.w3c.W3CHttpResponseCodec.createException(W3CHttpResponseCodec.java:200) at org.openqa.selenium.remote.codec.w3c.W3CHttpResponseCodec.decode(W3CHttpResponseCodec.java:133) at org.openqa.selenium.remote.codec.w3c.W3CHttpResponseCodec.decode(W3CHttpResponseCodec.java:52) at org.openqa.selenium.remote.HttpCommandExecutor.execute(HttpCommandExecutor.java:191) at org.openqa.selenium.remote.service.DriverCommandExecutor.invokeExecute(DriverCommandExecutor.java:196) at org.openqa.selenium.remote.service.DriverCommandExecutor.execute(DriverCommandExecutor.java:171) at org.openqa.selenium.remote.RemoteWebDriver.execute(RemoteWebDriver.java:518) at org.openqa.selenium.remote.ElementLocation\$ElementFinder\$2.findElement(ElementLocation.java:165) at org.openqa.selenium.remote.ElementLocation.findElement(ElementLocation.java:59) at org.openqa.selenium.remote.RemoteWebDriver.findElement(RemoteWebDriver.java:355) at org.openqa.selenium.remote.RemoteWebDriver.findElement(RemoteWebDriver.java:349) at org.openqa.selenium.support.pagefactory.DefaultElementLocator.findElement(DefaultElementLocator.java:68) at org.openqa.selenium.support.pagefactory.internal.LocatingElementHandler.invoke(LocatingElementHandler.java:38) at jdk.proxy2/jdk.proxy2.\$Proxy42.click(Unknown Source) at com.pdl.pages.LoginPage_Quafox.Verify_Wishlist_option_shouldBeClickable_andRedirect_me_to_the_right_page(LoginPage_Quafox.java:45) at com.pdl.step_definitions. A1_TCS7_21_RegistrationStaticHeader_QA2.i_click_the_wishlist_option_in_the_header(A1_TCS7_21_RegistrationStaticHeader_QA2.java:127) at ?.I Click the "Wishlist" option in the header(file:///C:/Users/Admin/Documents/Git_Project/PDLConnect_Automation_Testing/src/test/resources/features/1_TCS7_21_RegistrationStaticHeader_QA2.feature:49) * Not displayable characters are replaced by '?'. </p>		
	<p>AFTER_STEP - com.pdl.hooks.Hooks.takeScreenshot(io.cucumber.java.Scenario)</p> <p>image</p> 	PASSED	0.197 s
3	And I Verify that the wishlist page displays all the items added by the user	SKIPPED	0.003 s