

Department

Human Resources

Research & Development

Sales

JobRole

Healthcare Representative

Human Resources

Laboratory Technician

Manager

MaritalStatus

Divorced

Married

Single

BusinessTravel

Non-Travel

Travel\_Frequently

Travel\_Rarely

EducationField

Human Resources

Life Sciences

Marketing

Medical

Gend...

Female

Male

OverTime

No

Yes

51

36.88

9

7.07K

0.04

7.22

Total Employees

Avg Age

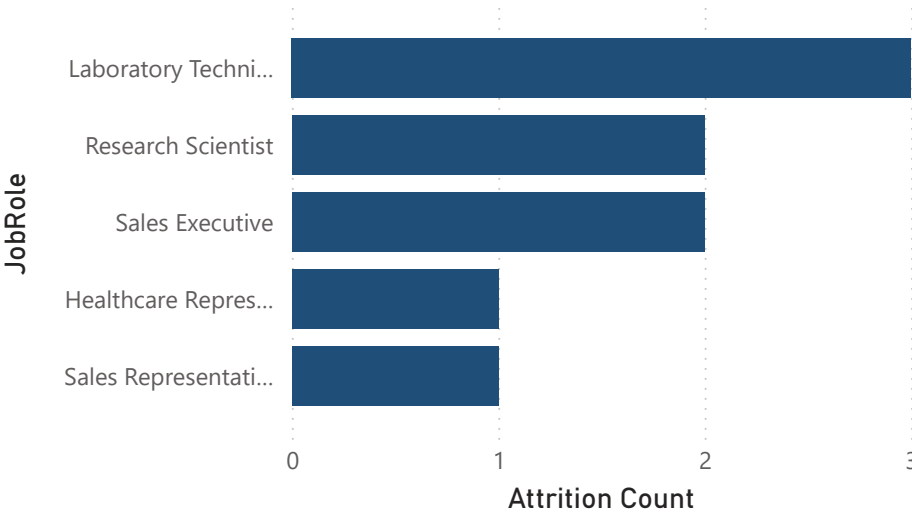
Attrition Count

Avg Monthly Income

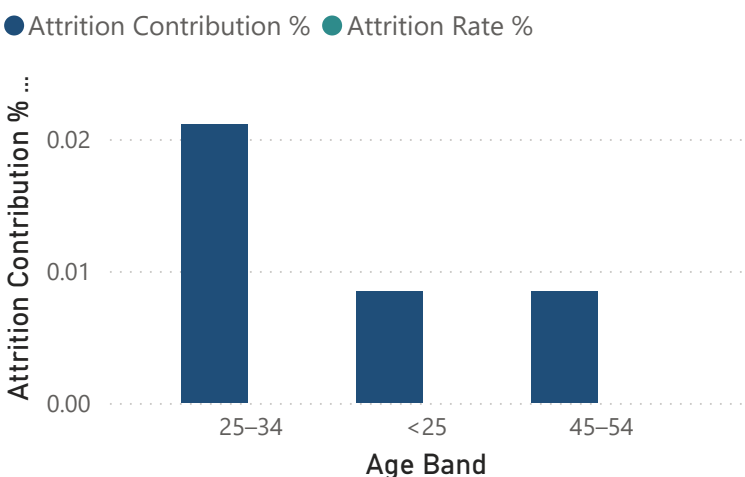
Attrition Contribution %

Avg Years At Company

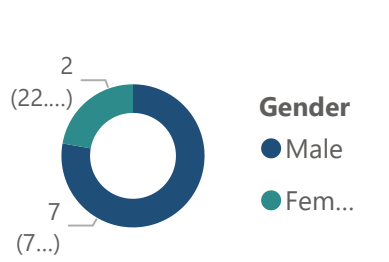
Attrition Count by JobRole



Attrition Contribution % and Attrition Rate % by Age Band

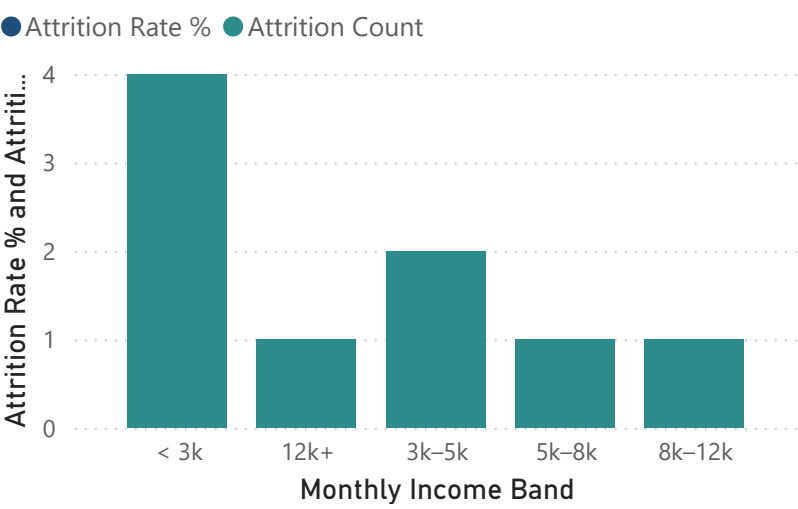


Attrition Count by Gender

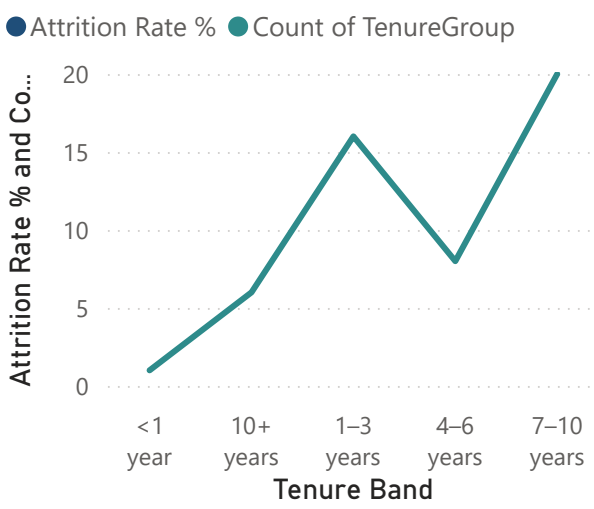


Next Page

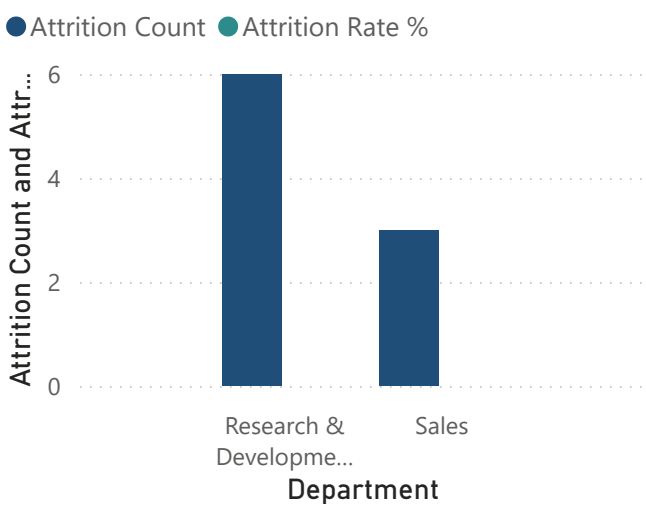
Attrition Rate % and Attrition Count by Monthly Income Band



Attrition Rate % and Count of TenureGroup by Tenure Band



Attrition Count and Attrition Rate % by Department





0.01

Attrition Rate by Context %

8.16

Avg Distance From Home

2.61

Avg Job Satisfaction

2.71

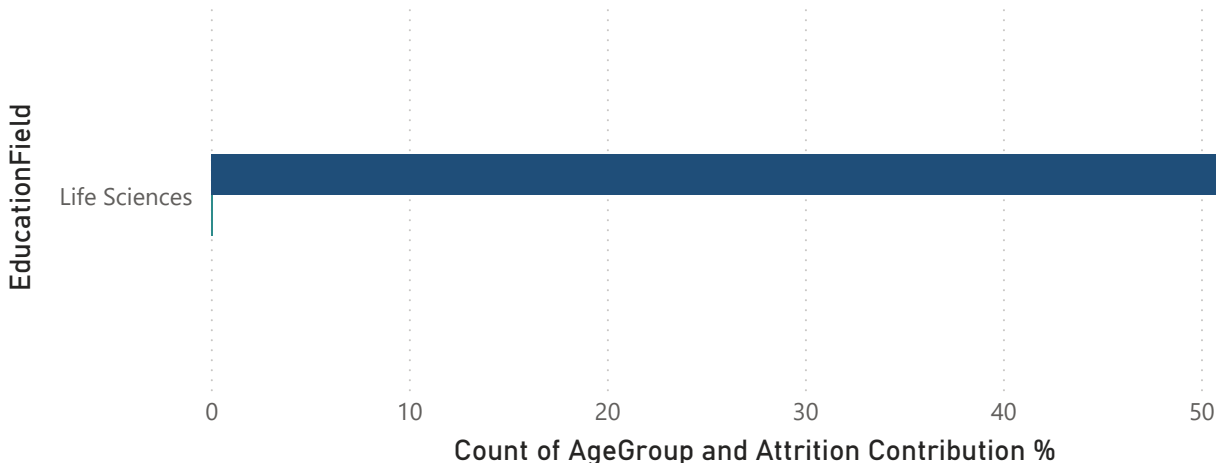
Avg Environment Satisfaction

2.78

Avg Work Life Balance

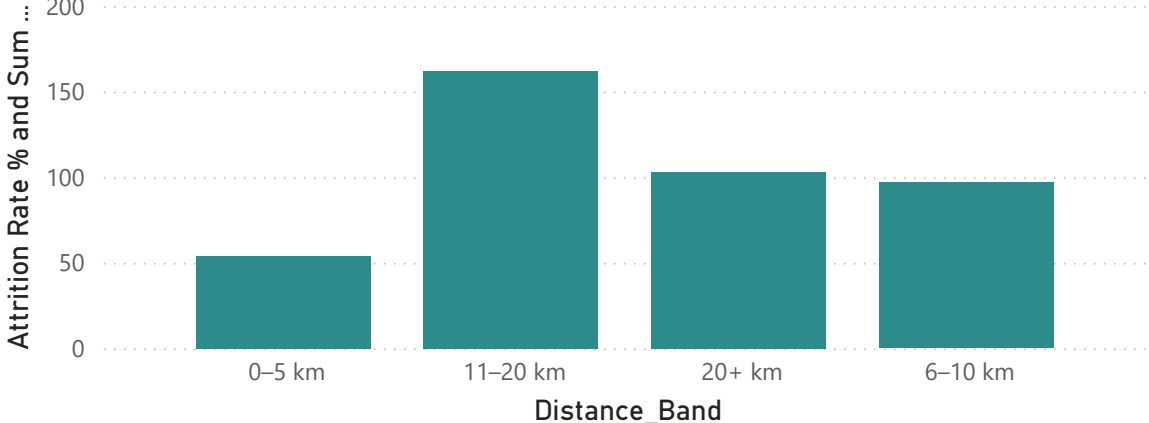
Count of AgeGroup and Attrition Contribution % by EducationField

● Count of AgeGroup ● Attrition Contribution %



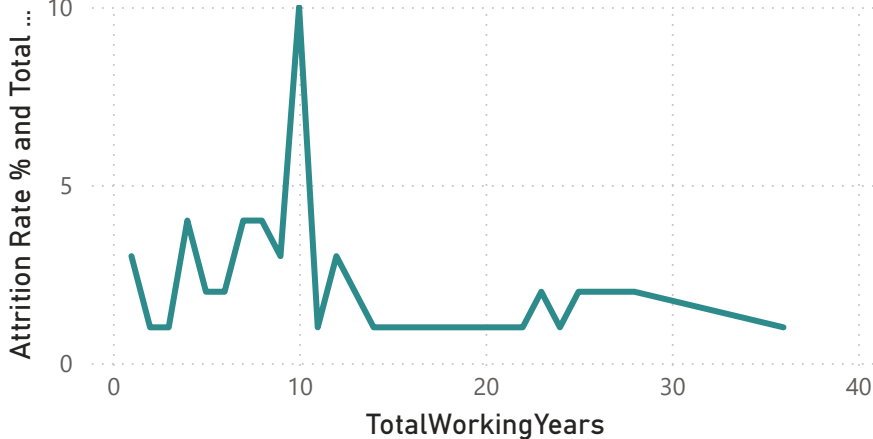
Attrition Rate % and Sum of DistanceFromHome by Distance\_Band

● Attrition Rate % ● Sum of DistanceFromHome



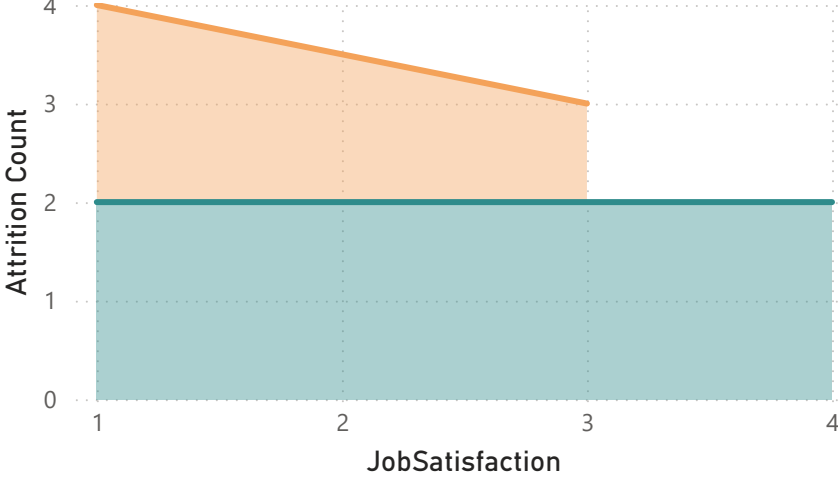
Attrition Rate % and Total Employees by TotalWorkingYears

● Attrition Rate % ● Total Employees



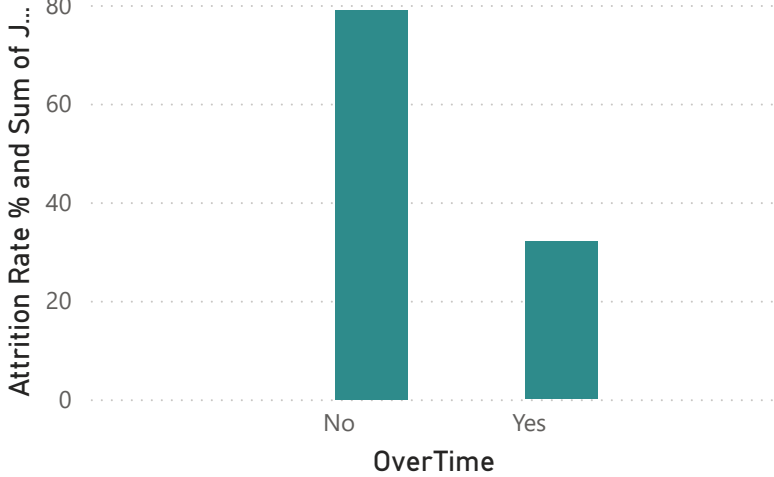
Attrition Count by JobSatisfaction and Department

Department ● Research & Development ● Sales



Attrition Rate % and Sum of JobLevel by OverTime

● Attrition Rate % ● Sum of JobLevel

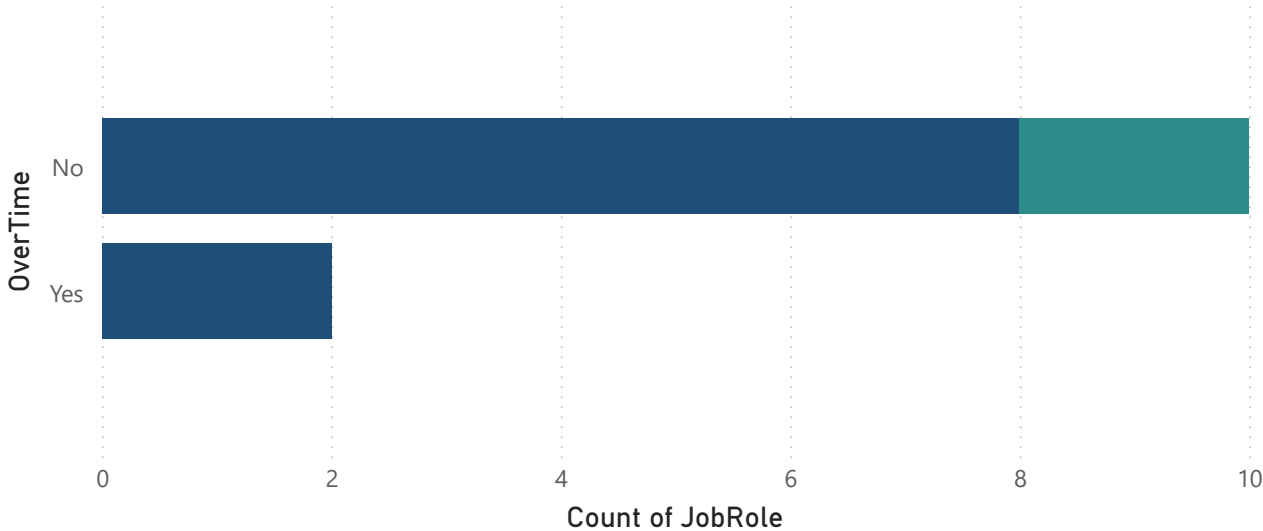




| Total Employees | Attrition | Sum of JobSatisfaction | Sum of EnvironmentSatisfaction | OverTime | Sum of DistanceFromHome | Sum of YearsAtCompany | Sum of MonthlyIncome | Gender | Department | 5 |
|-----------------|-----------|------------------------|--------------------------------|----------|-------------------------|-----------------------|----------------------|--------|------------|---|
| 1               | Yes       | 1                      | 1                              | No       | 26                      | 1                     | 4286                 | Female | Sales      |   |
| 1               | Yes       | 3                      | 3                              | No       | 9                       | 23                    | 12936                | Male   | Sales      |   |
| 3               | No        | 4                      | 10                             | No       | 14                      | 15                    | 22890                | Female | Sales      |   |
| 5               | No        | 15                     | 11                             | No       | 45                      | 33                    | 38070                | Male   | Sales      |   |
| 2               | No        | 5                      | 7                              | Yes      | 6                       | 25                    | 17309                | Male   | Sales      |   |
| 12              |           | 28                     | 32                             |          | 100                     | 97                    | 95491                |        |            |   |

Count of JobRole by OverTime and Attrition

Attrition ● No ● Yes



Total Employees by Attrition

