

Super Store Sales Dashboard


Central

East

South

West

Sales by Region



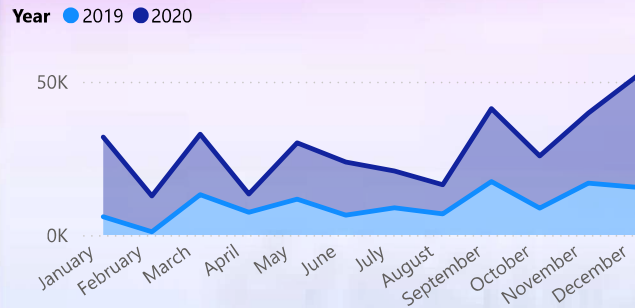
Sales
341.0K

Ship Date
8

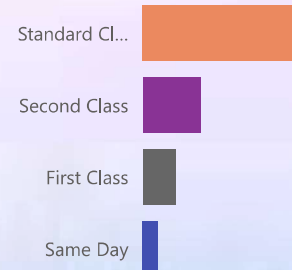
Quantity
5239

Profit
27.5K

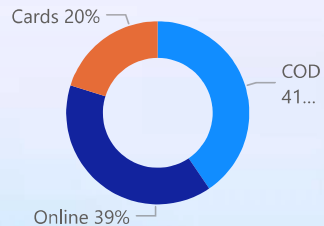
Sales by Month and Year



Sales by Ship Mode



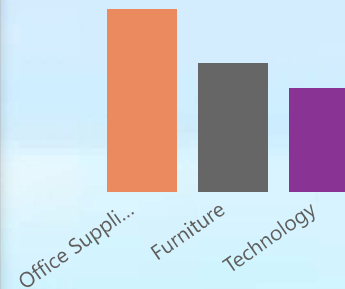
Sales by Payment Mode



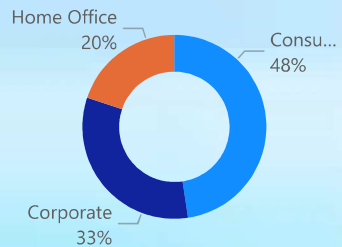
Profit by Month and Year



Sales by Category



Sales by Segment



Sum of Sales and Profit by State



Sales by Sub Category

