



http://



# Sam's Webpage

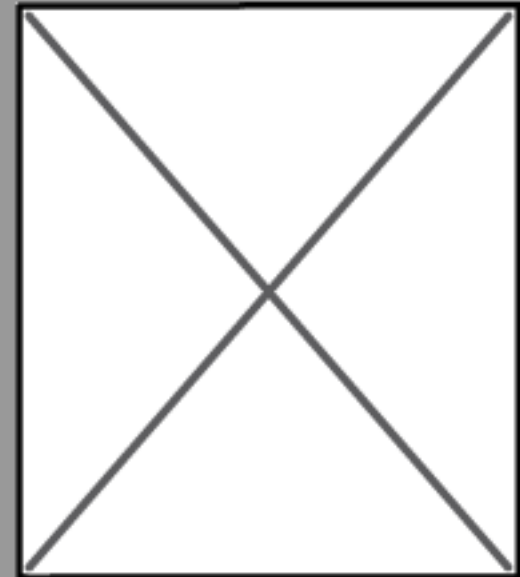
My work

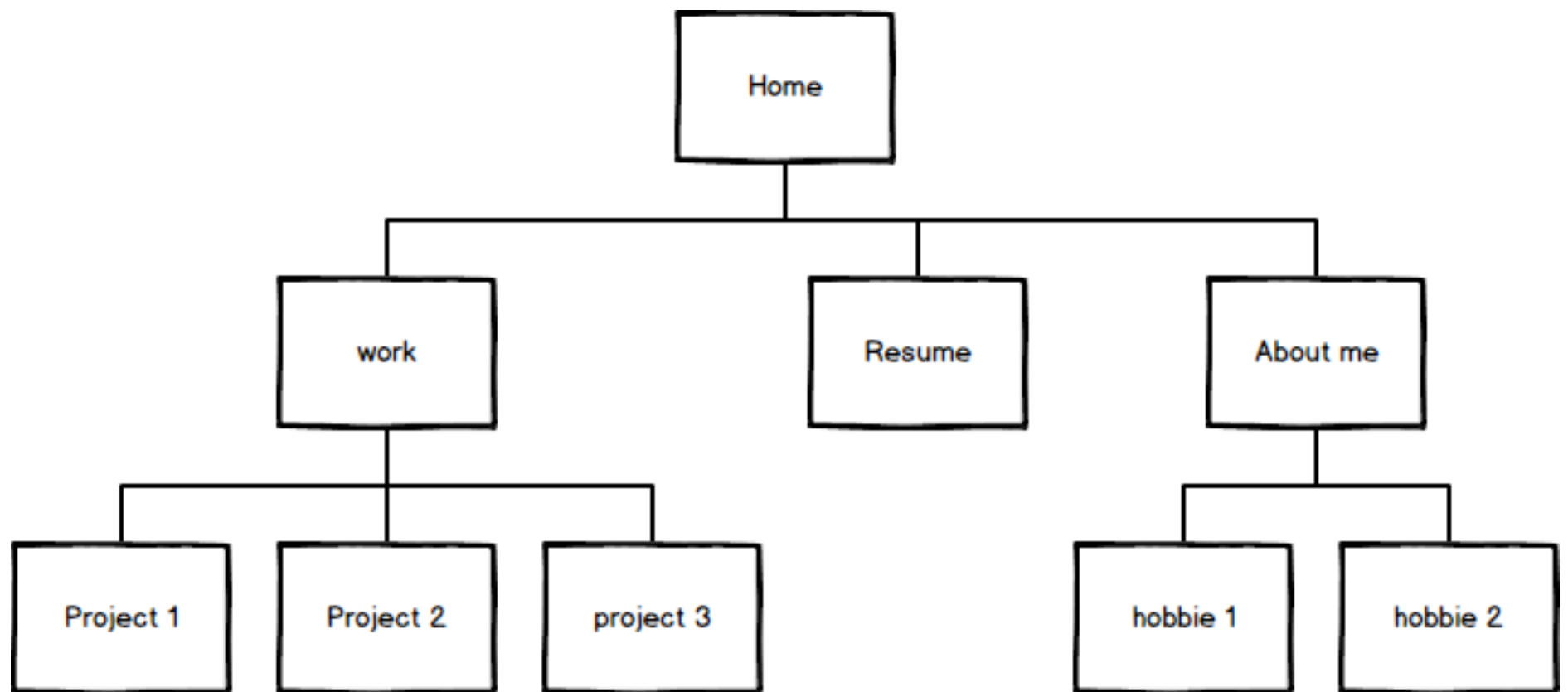
My resume

About me

## Who am I

My name is Sam and I am a student at the University of  
California, Berkeley. I am currently studying for my degree in  
Computer Science. I am also a member of the Student Government.  
I am a very hard worker and I am always looking for new  
challenges. I am also a very social person and I enjoy meeting  
new people. I am a very creative person and I enjoy  
drawing and painting. I am a very passionate person and I  
am always looking for ways to make a difference in the world.





## My work from NIU

## Project/assignment 1

## Project/assignment 2

### Project/assignment 3

## About my work

[illegible]



http://



Home page

Project/assignment 2

Project/assignment 3

Work


## Project 1

There are many ways to create a web page. One way is to use a web browser. Another way is to use a web editor. A web editor is a program that allows you to create and edit web pages. It is usually easier to use than a web browser. There are many different web editors. Some are free, and some are not. You should choose a web editor that is easy to use and that has the features you need. There are many different web editors. Some are free, and some are not. You should choose a web editor that is easy to use and that has the features you need.

Resume

About me

Download





http://



Home page

Project/assignment 1


Project/assignment 3

Work

## Project 2

There are many ways to use the internet. You can use it to find information, to communicate with others, to shop, to play games, to watch videos, to listen to music, to download files, to upload files, to create a website, to create a blog, to create a social media profile, to create a business, to create a career, to create a life.

Resume



About me

Download





http://



Home page

Project/assignment 1

Project/assignment 2

Work

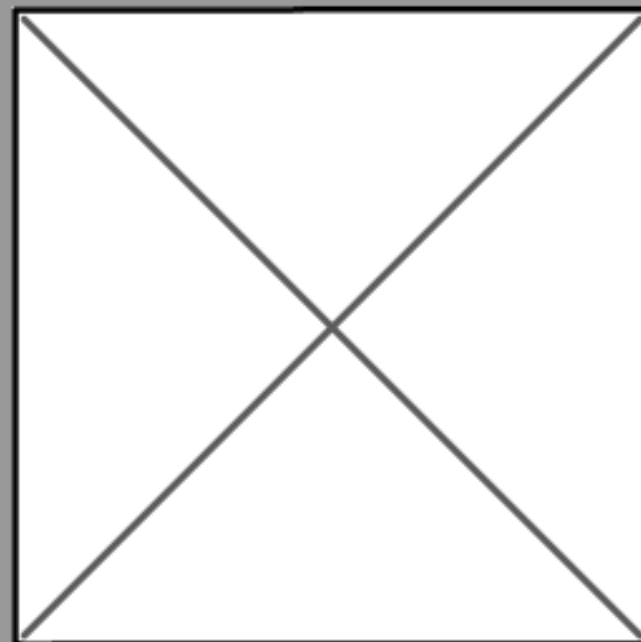
Resume

About me

## Project 3

There are many ways to create a web page. You can use a text editor to write HTML code, or you can use a web design tool. The first way is more flexible, but the second way is easier to use. You can also use a combination of the two. For example, you can use a text editor to write the HTML code for the structure of your page, and then use a web design tool to add the content and styling. This is a good way to get the best of both worlds.

Download



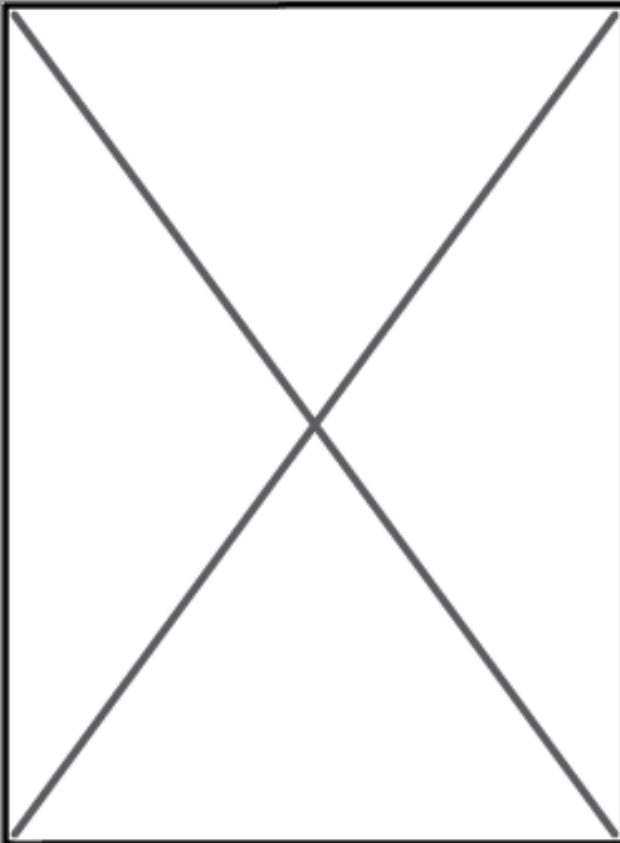
## Resume



## My Work

## Resume

## About me

[illegible]

[Home page](#)


My Work
---------

Resume

About me

# About me

...




Hobbie 1

Hobbie 2


# About me

이제부터 시작하는 나의 새로운  
생활을 위한 다양한 정보와  
팁을 제공하는 블로그입니다.  
여러분의 질문에 대한  
답변과 다양한 생활  
정보를 제공합니다.  
여러분의 생활을  
더욱 편리하게  
만들기 위해 노력  
하겠습니다.



Hobbie 1

Hobbie 2








Q

[Home page](#)

My Work

Resume

About me

[illegible]

Hobbie 2

About me





http://



Home page


My Work

Resume

About me

## Hobbie 2

117901 02761 00112 702 00102  
0011700170012 00010100101 00102 70001  
001 00171101 7001712 01000000112 12  
10001701 002 0011701 100101 001701 12  
0001 001 1001 100101 7002 10270101  
00107001701011 0100101 10001702 1011  
12 0017012 001 001 0011101 0017017012  
0002 00701 02701 00112 01  
7007000100102 01 0112701701 10012  
00701 00111 0011701 001 00102 10101  
7007012 010017012 7002  
1000000012 0070017012 111 72100012  
7002 01 001701 701 100101 001701012



Hobbie 1

About me

