

Cucumber Report

28 Aug 2024, 12:11:05 am

Start : Aug 28, 12:11:04.583 am

End : Aug 28, 12:11:04.604 am

Duration : 0.021 s

Features

Scenarios

Steps

PASSED - 1
FAILED - 0
SKIPPED - 0

PASSED - 1
FAILED - 0
SKIPPED - 0

PASSED - 5
FAILED - 0
SKIPPED - 0



Feature		Scenario				Step			
Name	Duration	T	P	F	S	T	P	F	S
<u>Create Post API and validate the response status</u>	0.021 s	1	1	0	0	5	5	0	0

<i>TAG</i>	<i>Scenario</i>				<i>Feature</i>			
<i>Name</i>	<i>T</i>	<i>P</i>	<i>F</i>	<i>S</i>	<i>T</i>	<i>P</i>	<i>F</i>	<i>S</i>
@Regression	1	1	0	0	1	1	0	0





#	Feature Name	T	P	F	S	Duration
1	Create Post API and validate the response status	1	1	0	0	0.021 s

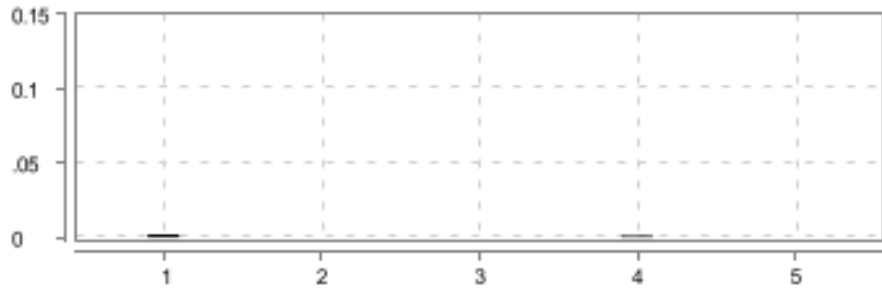



#	Feature Name	Scenario Name	T	P	F	S	Duration
1	Create Post API and validate the response status	Create Post API	5	5	0	0	0.018 s

Create Post API and validate the response status

PASSED	DURATION - 0.021 s	Scenarios		Steps	
/ 12:11:04.583 am // 12:11:04.604 am /		Total - 1		Total - 5	
		Pass - 1		Pass - 5	
		Fail - 0		Fail - 0	
		Skip - 0		Skip - 0	

Create Post API

<div>PASSED</div>	<div>DURATION - 0.018 s</div>		<div>Steps</div> <div>Total - 5</div> <div>Pass - 5</div> <div>Fail - 0</div> <div>Skip - 0</div>	
<div>/ 12:11:04.586 am // 12:11:04.604 am /</div>				
<div>Create Post API and validate the response status</div>				
<div>@Regression</div>				

#	Step / Hook Details	Status	Duration
1	Given pass the prerequest data in post api along with request	PASSED	0.002 s
2	When execute the POST API	PASSED	0.000 s
3	Then should return 201 response code	PASSED	0.000 s
4	And verify the "job" id is matching with exepected result	PASSED	0.001 s
5	And get the Job id from post api response	PASSED	0.000 s