

Receitas x Custos x Margem

R\$ 3.539.134

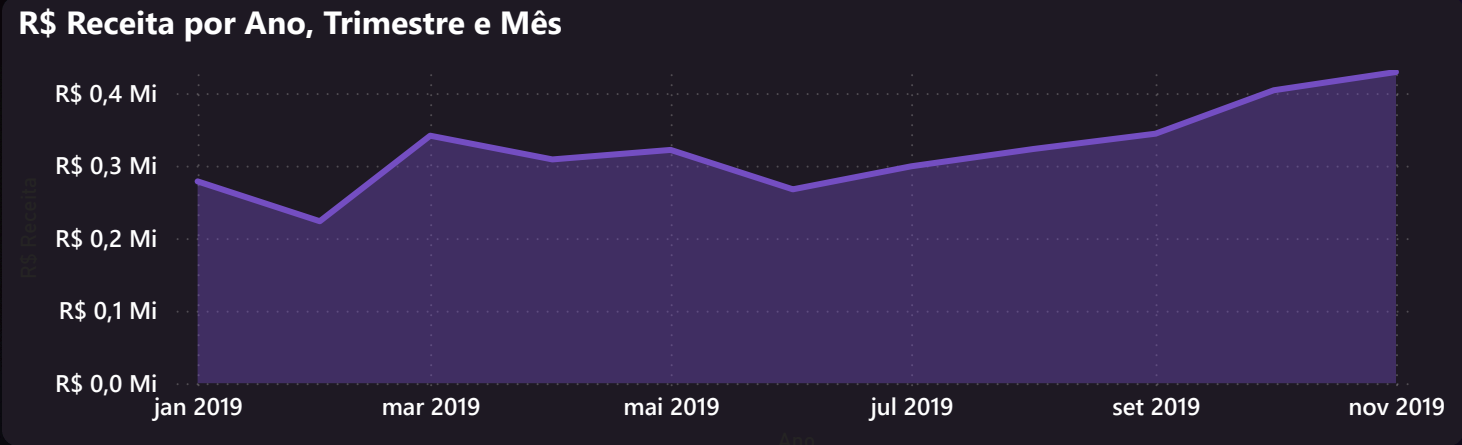
R\$ Receita

R\$ 1.996.644

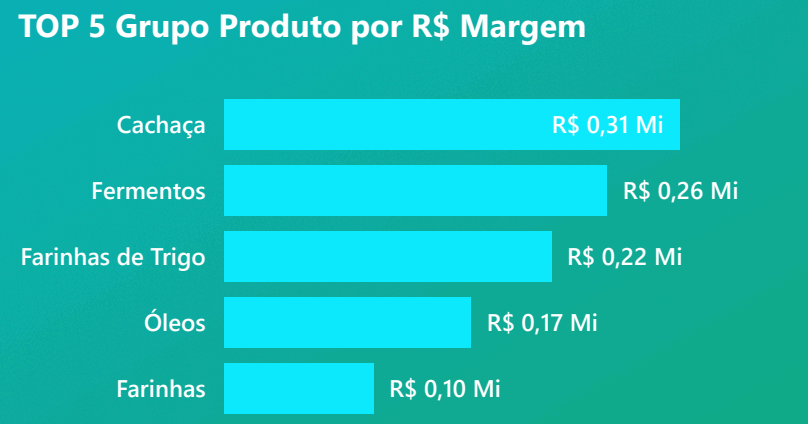
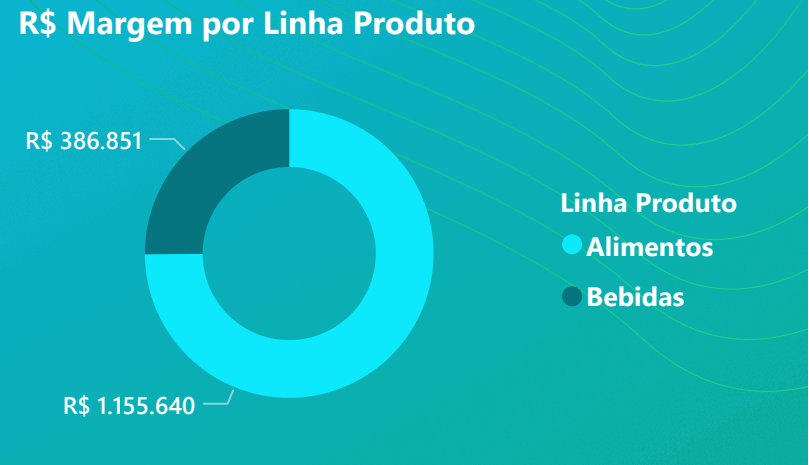
R\$ Custo

R\$ 1.542.491

R\$ Margem



Supervisor	R\$ Receita	R\$ Custo
Diogo Carvalho	R\$ 3.033.396	R\$ 1.772.763
Julio Lima	R\$ 1.661.230	R\$ 978.076
Gustavo Gomes	R\$ 1.178.760	R\$ 673.029
Estevan Souza	R\$ 193.406	R\$ 121.657
Fernando Silva	R\$ 505.738	R\$ 223.881
Kaua Araujo	R\$ 505.738	R\$ 223.881
Total	R\$ 3.539.134	R\$ 1.996.644



Receitas x Custos x Margem

R\$ 3.539.134

R\$ Receita

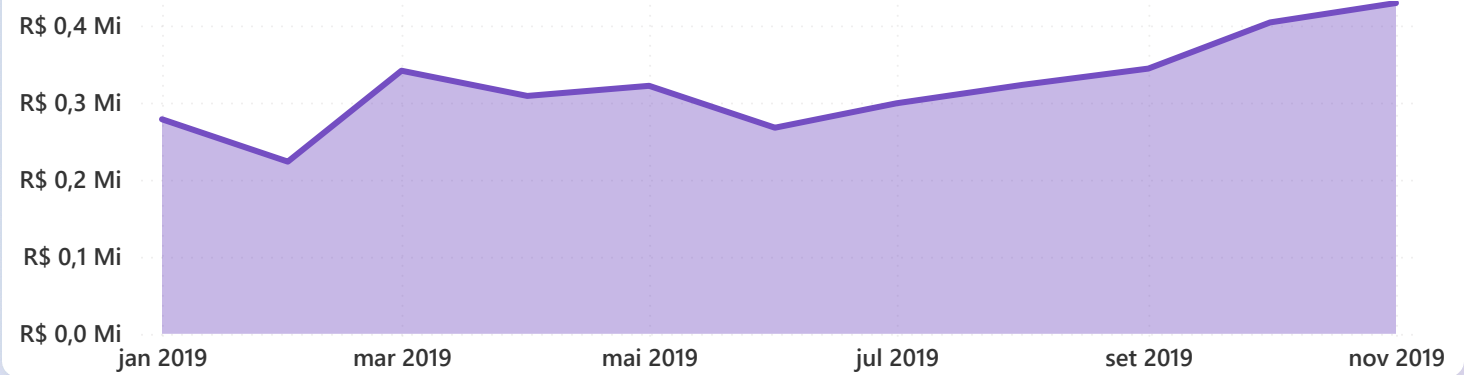
R\$ 1.996.644

R\$ Custo

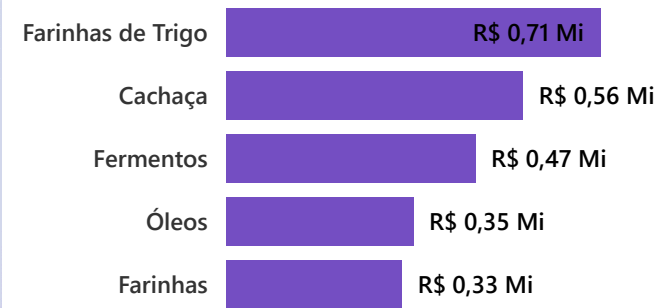
R\$ 1.542.491

R\$ Margem

R\$ Receita por Ano, Trimestre e Mês



TOP 5 Grupo Produto por R\$ Receita




Supervisor	R\$ Receita	R\$ Custo
Diogo Carvalho	R\$ 3.033.396	R\$ 1.772.763
Julio Lima	R\$ 1.661.230	R\$ 978.076
Gustavo Gomes	R\$ 1.178.760	R\$ 673.029
Estevan Souza	R\$ 193.406	R\$ 121.657
Fernando Silva	R\$ 505.738	R\$ 223.881
Kaua Araujo	R\$ 505.738	R\$ 223.881
Total	R\$ 3.539.134	R\$ 1.996.644

R\$ Margem por Linha Produto



TOP 5 Grupo Produto por R\$ Margem



R\$ Margem por Vendedor e Supervisor

