



Date

01/09/2013



01/12/2014



Country

Todos



Segment

Todos



Product

Todos



Venda Detalhado

Lucro Detalhado

Sales Report

Limpar todas as segmentações

Qtde Vendida

1,13 Mi

Faturamento

\$119 Mi

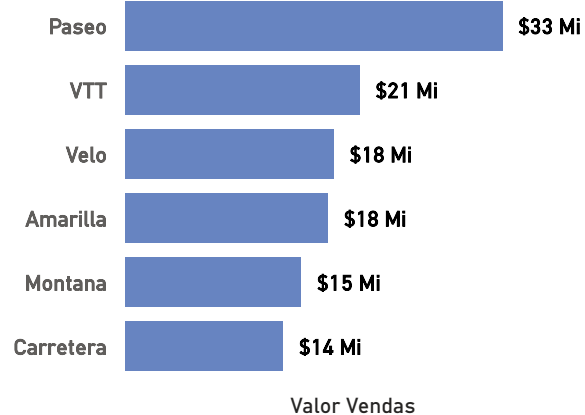
Custos Operação

\$102 Mi

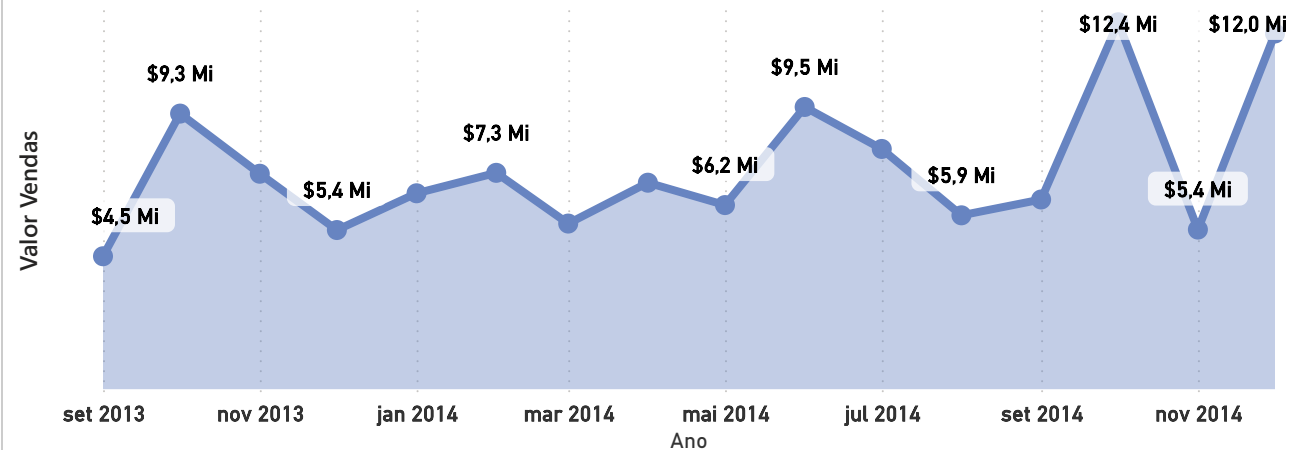
Lucro

\$17 Mi

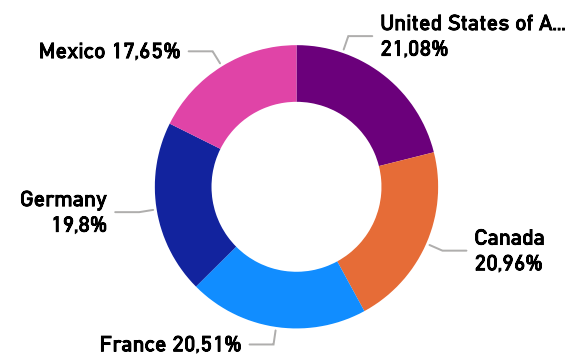
Faturamento por Product



Faturamento por Período



Faturamento por Country



Ano	Channel Partners	Enterprise	Government	Midmarket	Small Business	Total
2013	\$398.090	\$4.049.563	\$13.085.685	\$546.243	\$8.335.674	\$26.415.256
Trim 3	\$112.634	\$637.476	\$1.901.911	\$98.343	\$1.733.637	\$4.484.000
Trim 4	\$285.457	\$3.412.086	\$11.183.775	\$447.901	\$6.602.037	\$21.931.255
2014	\$1.402.503	\$15.562.132	\$39.418.575	\$1.835.640	\$34.092.245	\$92.311.095
Trim 1	\$291.905	\$2.896.166	\$7.929.892	\$343.144	\$8.031.047	\$19.492.153
Trim 2	\$406.834	\$3.884.904	\$9.353.795	\$569.592	\$8.478.755	\$22.693.880
Trim 3	\$303.223	\$3.616.230	\$8.361.680	\$386.472	\$7.698.635	\$20.366.240
Trim 4	\$400.541	\$5.164.831	\$13.773.208	\$536.432	\$9.883.809	\$29.758.822
Total	\$1.800.594	\$19.611.694	\$52.504.261	\$2.381.883	\$42.427.919	\$118.726.350



Date

01/09/2013



01/12/2014



Country

Todos



Segment

Todos



Product

Todos

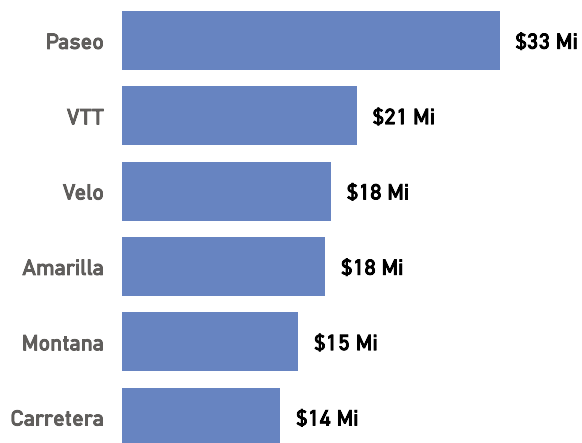


PÁGINA ANTERIOR

Sales Report - Vendas Detalhado

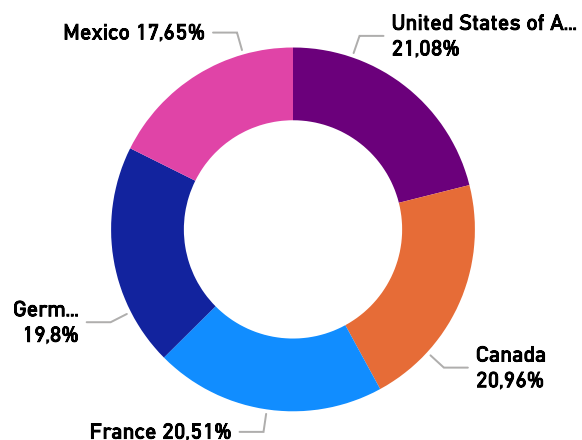
Limpar todas as segmentações

Vendas por Product

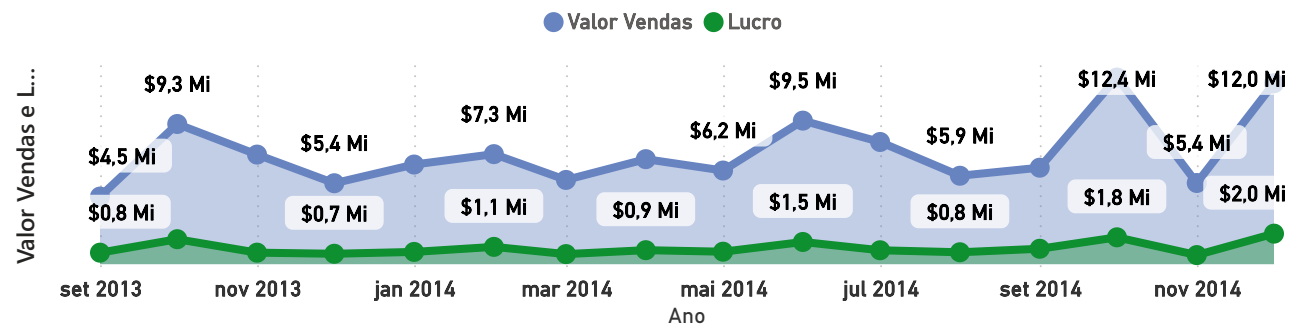


Valor Vendas

Vendas por Country



Vendas por Período



Vendas Detalhado

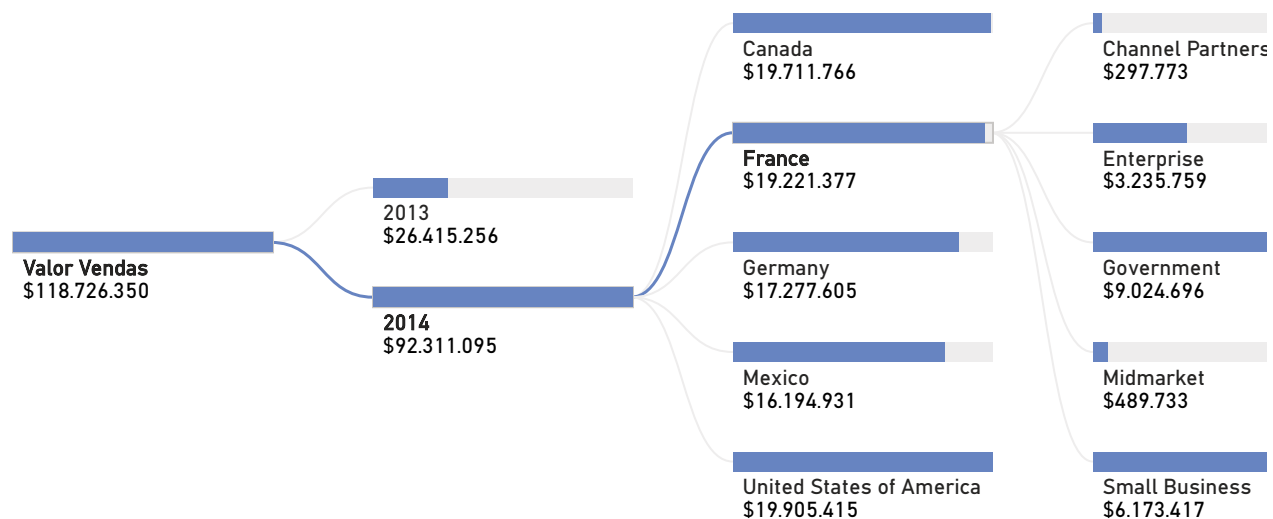
Ano

2014

Country

France

Segment





Date

01/09/2013



01/12/2014



Country

Todos



Segment

Todos



Product

Todos

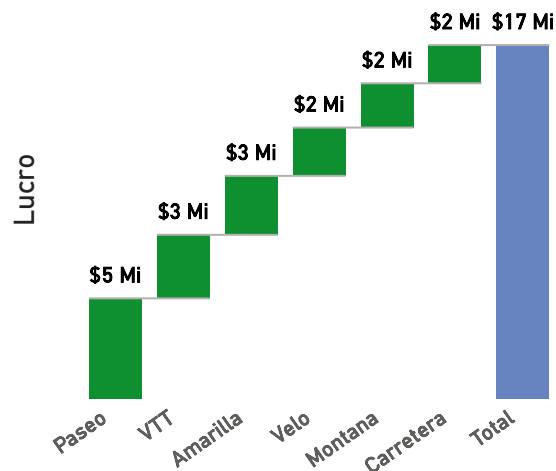


PÁGINA ANTERIOR

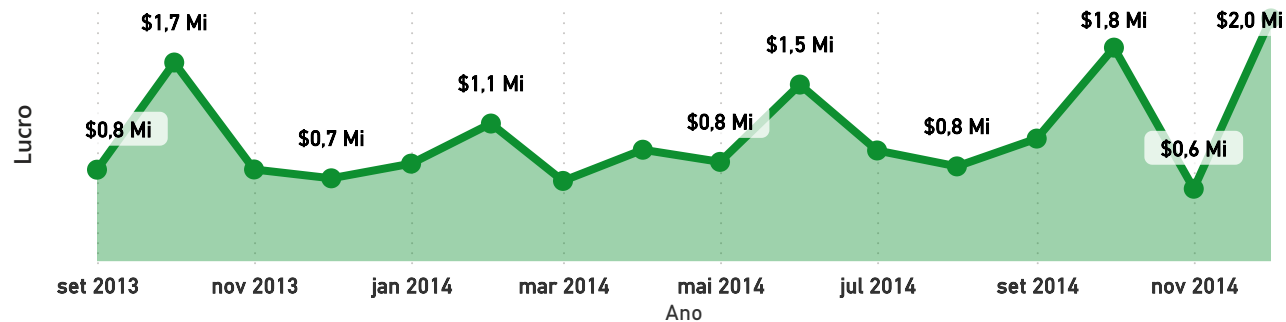
Sales Report - Lucro Detalhado

Limpar todas as segmentações

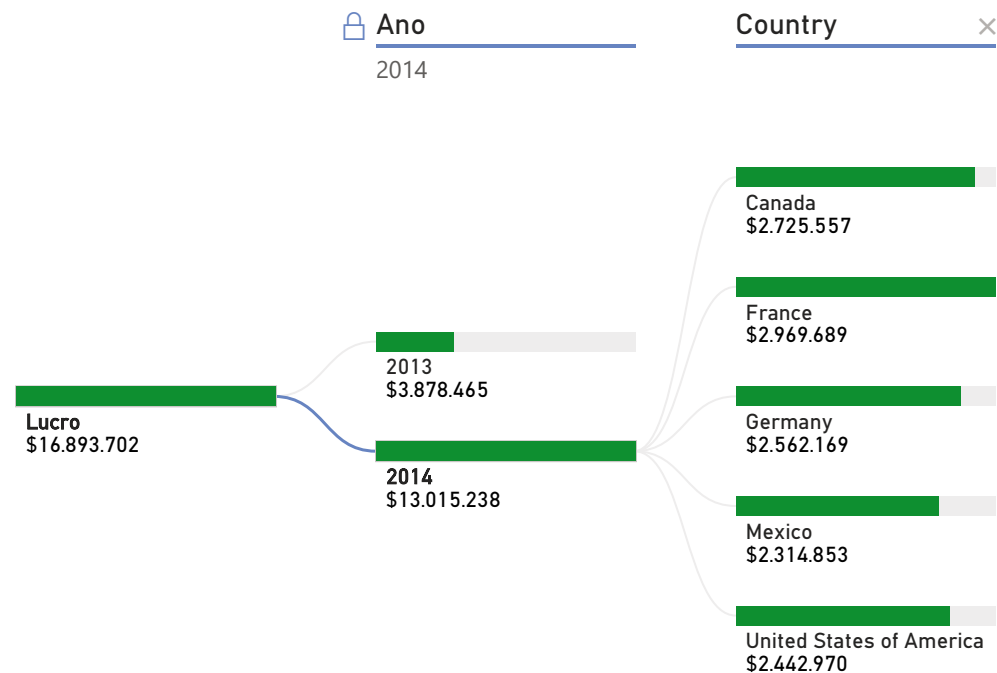
Lucro por Product



Lucro por Período



Lucro Detalhado



Lucro por Country

