

Credit Card Transaction Reports

Card_Category	Sum of Revenue	Sum of Total_Trans_Amt	Sum of Interest_Earned
Blue	46139398	36957875	64,95,887.74
Gold	2454072	2024078	3,73,784.16
Platinum	1135608	953314	1,61,629.05
Silver	5586332	4586746	8,12,081.28
Total	55315410	44522013	78,43,382.23

55M

Sum of Revenue

7.84M

Sum of Interest_Earned

45M

Sum of Total_Trans_Amt

Q4 Q3 Q2 Q1

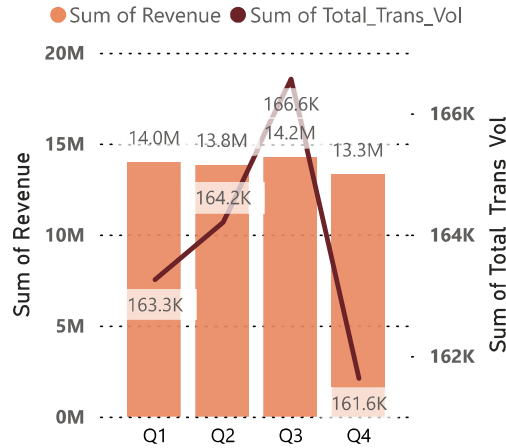
M

F

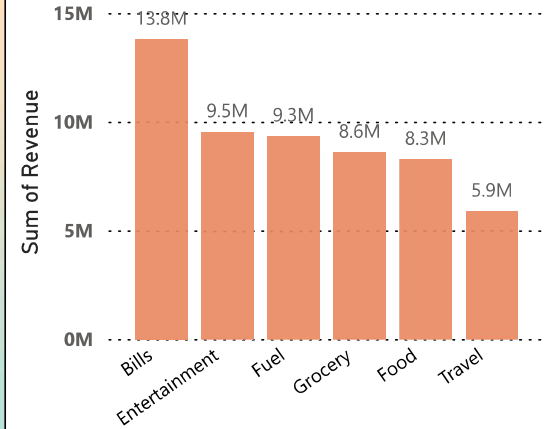
Week

All

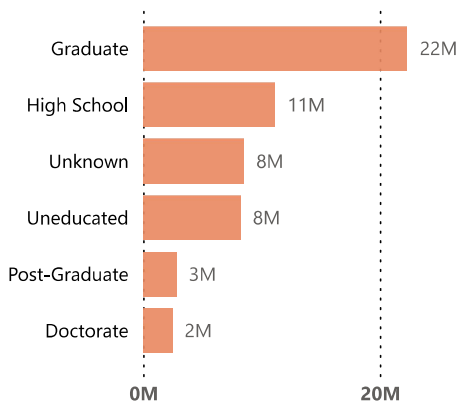
QTR Revenue and total trans count



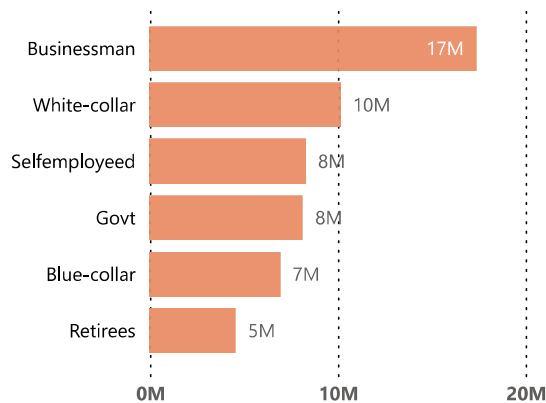
Revenue by Expenditure Type



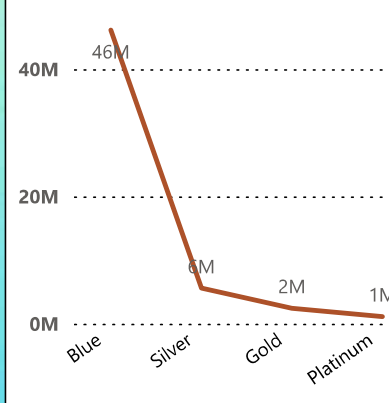
Revenue by Education level



Revenue by Customer Job



Revenue by Card Category



Revenue by Method

