

Credit Card Transaction Report

Revenue

55M

Total Interest

8M

Amount

45M

Count

656K

card_category	Sum of Revenue	Sum of total_trans_amt	Sum of interest_earned
Blue	46139398	36957875	6495888
Silver	5586332	4586746	812081
Gold	2454072	2024078	373784
Platinum	1135608	953314	161629
Total	55315410	44522013	7843382

Q4

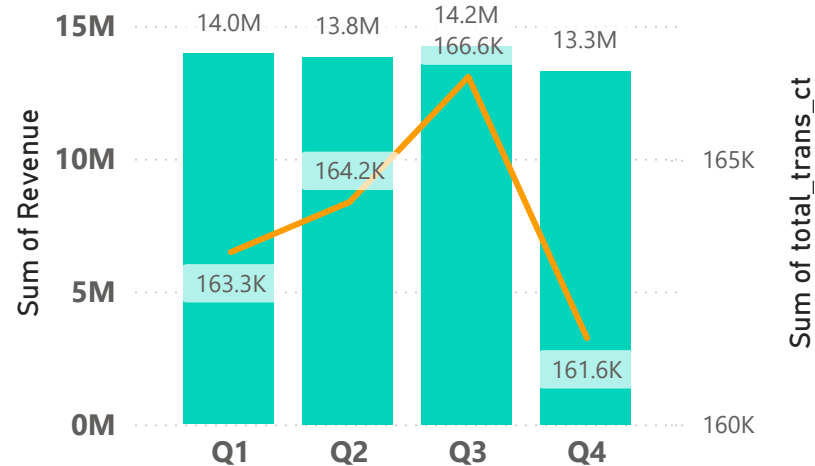
Q3

Q2

Q1

QRT Revenue and Total Transaction

Sum of Revenue Sum of total_trans_ct



Week Start Date

All

F

M

Silver

Blue

Gold

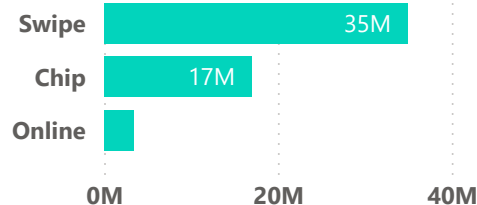
Platinum

Medium In...

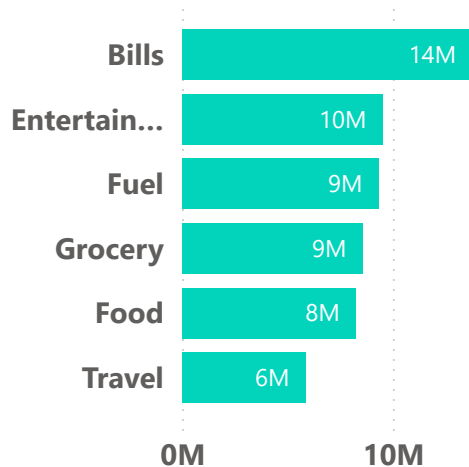
Low Income

High Inco...

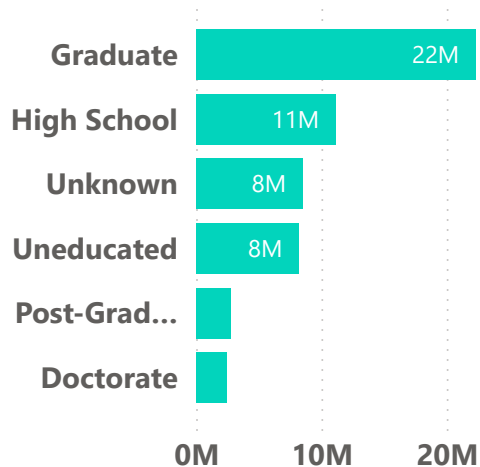
Revenue by Use



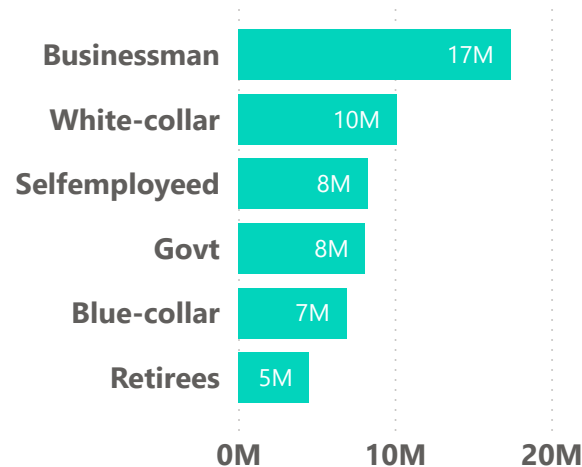
Revenue by Expenditure Type



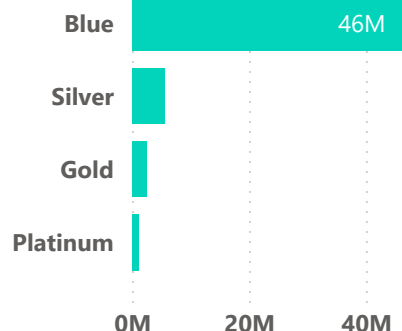
Revenue by Education Level



Revenue by Customer Job



Revenue by Card Type



Credit Card Customer Report

Revenue

55M

Total Interest

8M

Amount

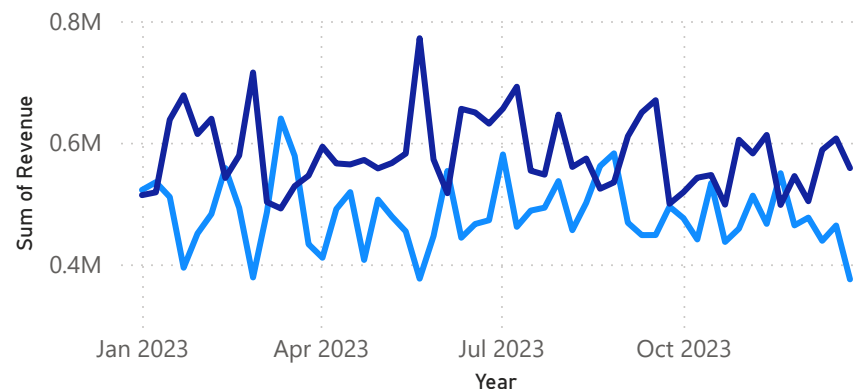
576M

CSS

3.19

Revenue by Week

gender ● F ● M



Q4

Q3

Q2

Q1

Week Start Date

All

Silver

Blue

Gold

Platinum

Swipe

Online

Chip

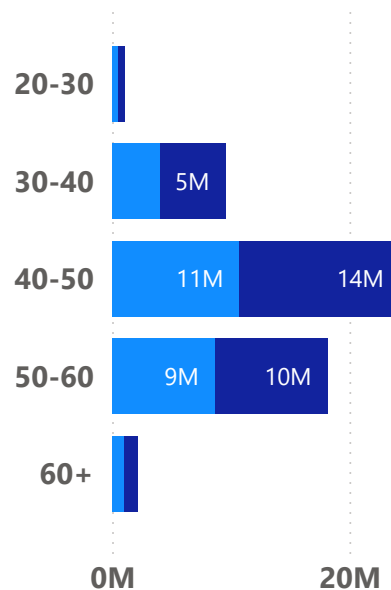
M

30M

F

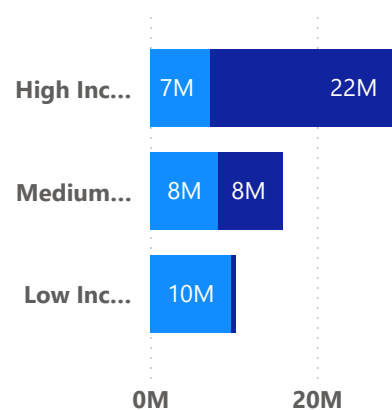
25M

Revenue by Age Group



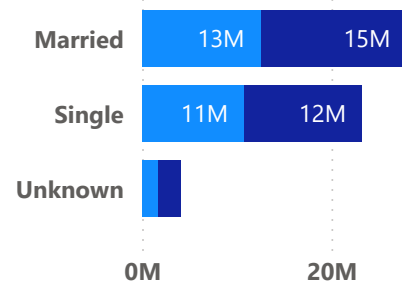
customer_job	Sum of Revenue	Sum of interest_earned	Sum of income
Retirees	4535184	630359	48675030
Blue-collar	6904279	952801	72262158
Selfemployeed	8261758	1119742	75313288
Govt	8111701	1160016	88773989
White-collar	10114656	1441074	103930055
Businessman	17387832	2539390	186959919
Total	55315410	7843382	575914439

Revenue by Income



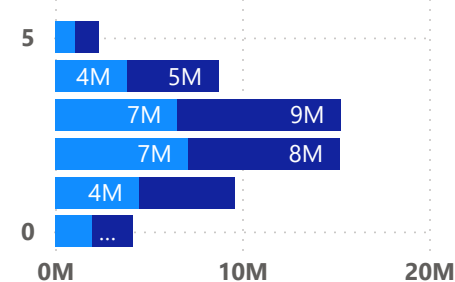
Revenue by Marrital Status

gender ● F ● M



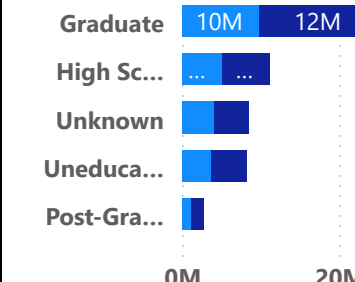
Revenue by Dependent Count

gender ● F ● M



Revenue by Education Level

gender ● F ● M



Top 5 States

gender ● F ● M

