

Transaction Analysis Dashboard

171K

Sum of Transaction Amount

14.00

Average of TransactionID

27

Count of TransactionID

Filters

TransactionType

☐ ATM

☐ Mobile

☐ Online

Region

☐ East

☐ North

☐ South

☐ West

Status

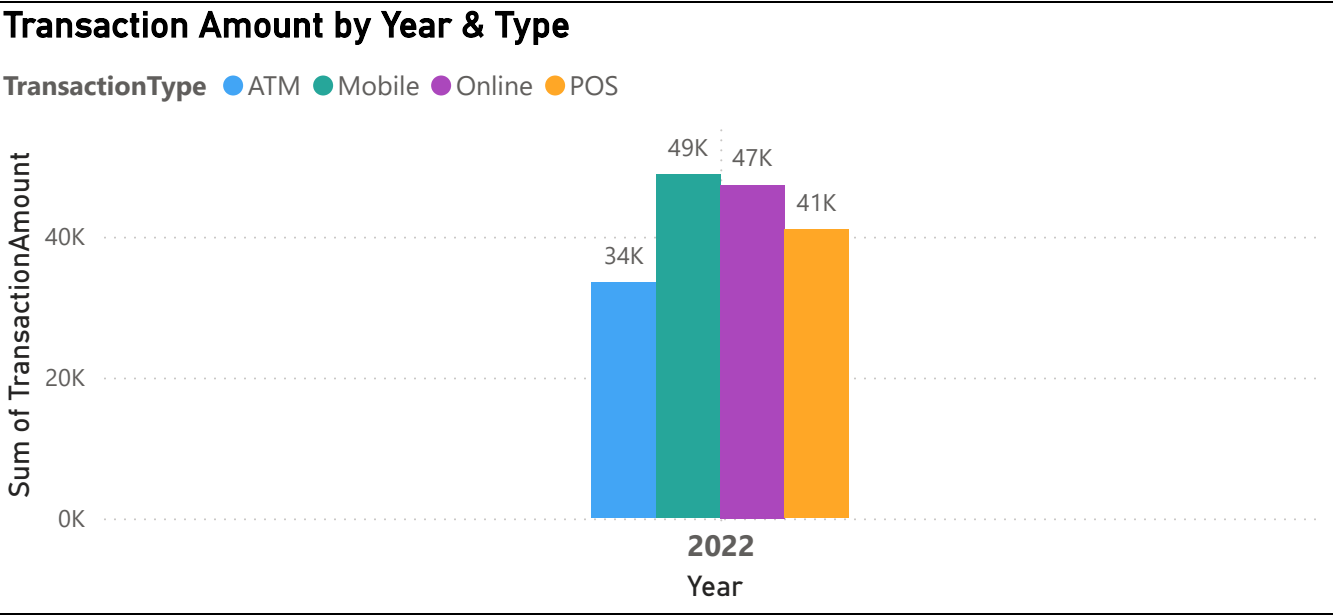
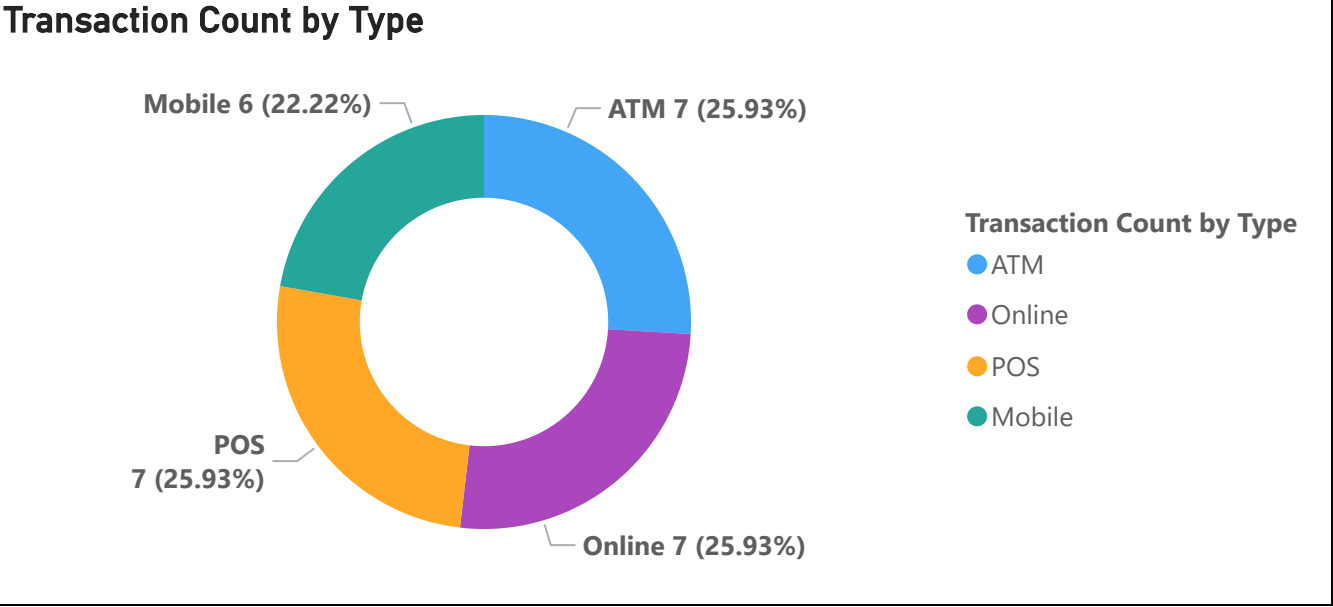
☐ Failed

☐ Success

Transaction Date

1/1/2022

4/16/2022



CustomerID	Sum of TransactionAmount	TransactionType	Region
1002	3000	ATM	South
1022	3100	ATM	South
1014	3500	ATM	South
1018	3900	ATM	South
1010	4000	ATM	South
1026	4000	ATM	South
1003	4500	POS	East
1007	5400	POS	East
1027	5500	POS	East
1015	5600	POS	East
1023	5800	POS	East
1017	6200	Online	North
1009	6300	Online	North
1021	6600	Online	North
1013	6800	Online	North
1005	6900	Online	North
1019	7000	POS	East
1025	7000	Online	North
1011	7200	POS	East
1001	7500	Online	North
1012	7500	Mobile	West
1024	7600	Mobile	West
1016	8000	Mobile	West
1004	8200	Mobile	West
1008	8700	Mobile	West
1020	8800	Mobile	West
1006	12000	ATM	South
Total	170600		

Loan Summary Dashboard

105M

Sum of Loan Amount

5

Count of Loan Tenure

100

Count of Customer ID

Filters

Loan Type

Auto	Education
Business	Home

Risk Category

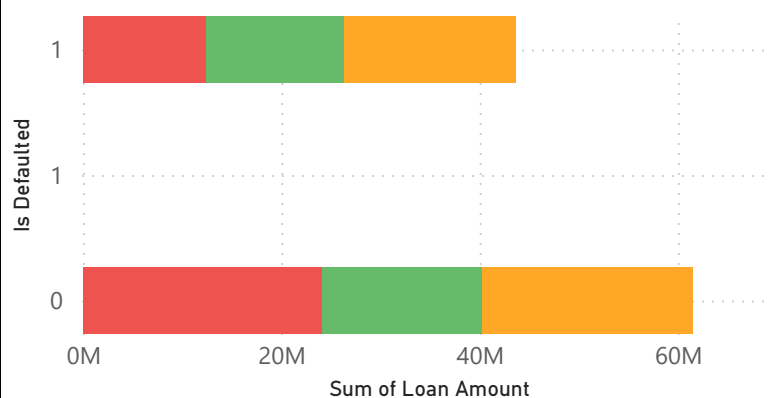
High	Medium
Low	

Is Defaulted

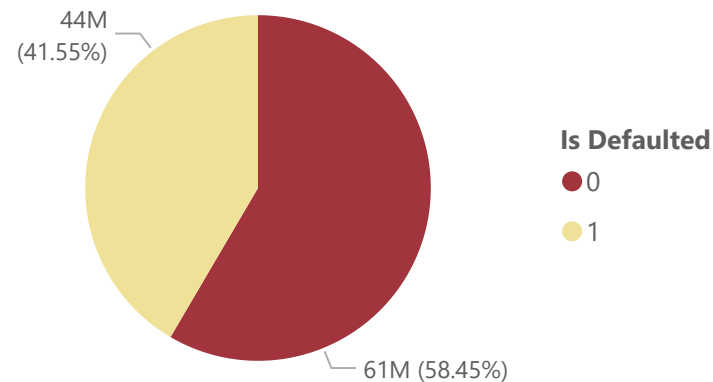
0
1

Sum of Loan Amount by Is Defaulted and Risk Category

Risk Category ● High ● Low ● Medium

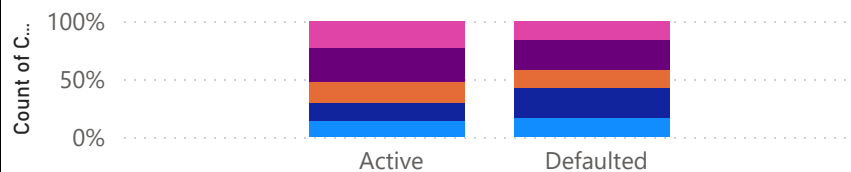


Sum of Loan Amount by Is Defaulted



Count of Customer ID by Loan Status and Loan Type

Loan Type ● Auto ● Business ● Education ● Home ● Personal



Count of Loan Type by Loan Status

