



SWIGGY LIVE DATA DASHBOARD



SUMMARY

DATA ANALYSIS

GEOGRAPHIC

RESTAURANT VS RATING...

PARTNER ANALYSIS

QA & DECOMPOSITION TREE

ORDER AMOUNT

1.58M

FINAL AMOUNT

1.45M

NUMBER OF ITEMS

11K

DELIVERY PARTNERS

50

DELIVERY STATUS



AVERAGE



FAST DELIVERY

Apply all slicers

Clear all slicers

Delivery Partner ID	Partner Name	Estimated Time (mins)	Actual Delivery Time (mins)	Status
DP0001	Amit	30	40	AVERAGE
DP0001	Amit	53	61	AVERAGE
DP0001	Amit	55	50	FAST DELIVERY
DP0001	Anil	43	40	FAST DELIVERY
DP0001	Anil	59	56	FAST DELIVERY
DP0001	Kavita	38	47	AVERAGE
DP0001	Kavita	51	59	AVERAGE
DP0001	Kavita	54	59	AVERAGE
DP0001	Kavita	39	34	FAST DELIVERY
DP0001	Kavita	47	44	FAST DELIVERY
DP0001	Neha	18	24	AVERAGE
DP0001	Neha	21	28	AVERAGE
DP0001	Neha	48	54	AVERAGE
DP0001	Neha	37	33	FAST DELIVERY
DP0001	Priya	18	15	FAST DELIVERY
DP0001	Rahul	24	33	AVERAGE

DELIVERY PARTNER NAME

Amit

Neha

Suresh

Anil

Priya

Kavita

Rahul

PARTNER ID



DP0001



DP0002



DP0003



DP0004



DP0005



DATA ANALYSIS




Order ID	Cuisine	Number of Items	Total Order Amount	Total Taxes	Total Final Amount	Discount percentage
c7716d82	Thai	6	1,497.44	74.87	1,569.90	0.16%
68cecf6e	Fast Food	10	1,494.65	74.73	1,564.06	0.36%
3eb8eac3	Indian	3	1,497.82	74.89	1,561.53	0.75%
4b52f91c	Thai	10	1,498.91	74.95	1,558.76	1.01%
c7a921fe	Italian	2	1,478.57	73.93	1,531.46	1.42%
8713cfef	Chinese	2	1,468.20	73.41	1,523.10	1.26%
afd460b5	Thai	10	1,484.16	74.21	1,520.00	2.59%
f601357a	Italian	10	1,473.25	73.66	1,516.62	2.06%
819b58cd	Thai	5	1,452.62	72.63	1,503.13	1.52%
e60ce7a4	Fast Food	5	1,458.92	72.95	1,500.50	2.15%
c7082222	Italian	2	1,471.07	73.55	1,499.48	3.07%
89250831	Indian	5	1,489.79	74.49	1,496.61	4.54%
19275afe	Indian	4	1,483.45	74.17	1,495.33	4.20%
0b75bf74	Indian	8	1,428.46	71.42	1,493.91	0.42%
5f36b853	Thai	5	1,458.27	72.91	1,488.52	2.93%
bafefca6	Dessert	7	1,415.44	70.77	1,486.07	0.01%
ce97a4ec	Mexican	8	1,441.79	72.09	1,485.41	1.97%
f22dc62e	Thai	3	1,418.94	70.95	1,483.68	0.44%
a60f20bf	Italian	8	1,425.78	71.29	1,483.23	0.97%
a4644160	Indian	4	1,450.25	72.51	1,482.78	2.76%
82dc1f23	Chinese	6	1,475.72	73.79	1,480.82	4.65%
Total		10839	15,77,354.35	78,867.73	14,54,782.05	39447.82%

CUISINE



DISTANCE(KM)



ITEMS



GEOGRAPHIC

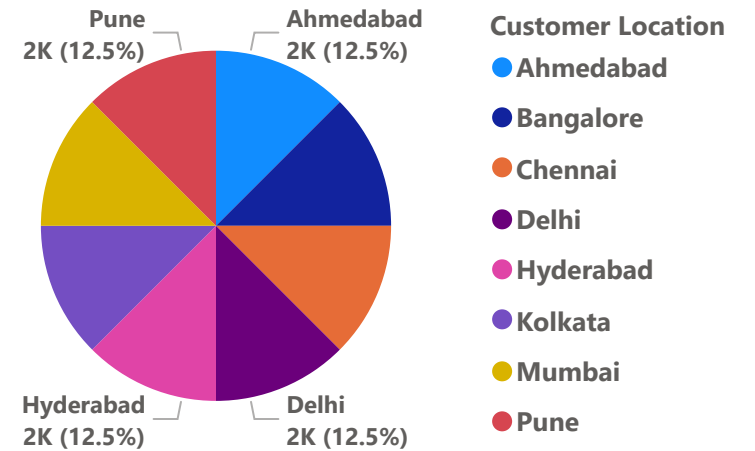
CUSTOMER COUNT BY CUSTOMER LOCATION



Customer Location

- Ahmedabad
- Bangalore
- Chennai
- Delhi
- Hyderabad
- Kolkata
- Mumbai
- Pune

DELIVERY PARTNER COUNT BY LOCATION

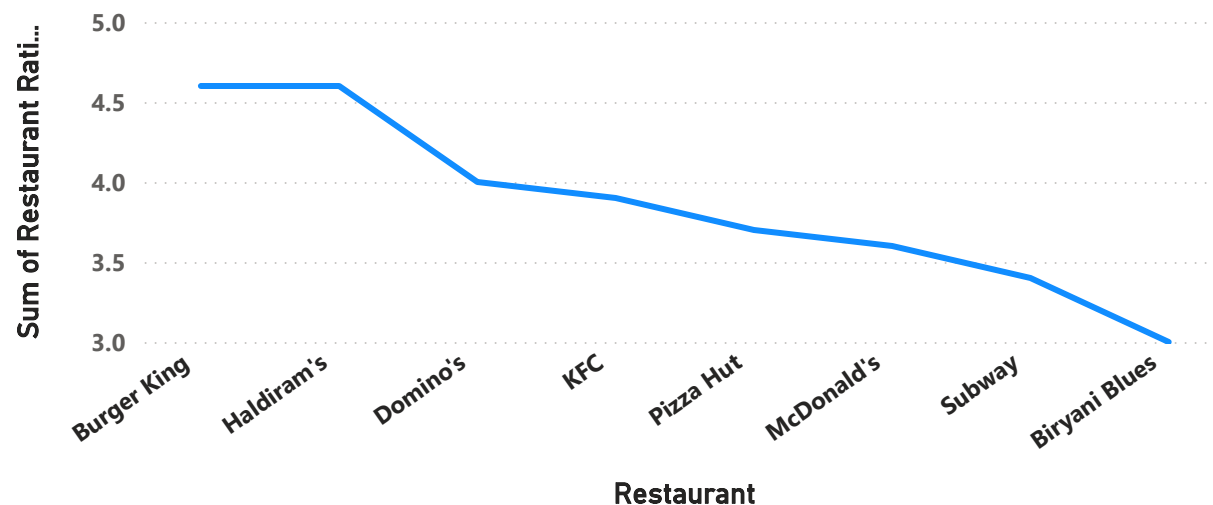


CUSTOMER LOCATION

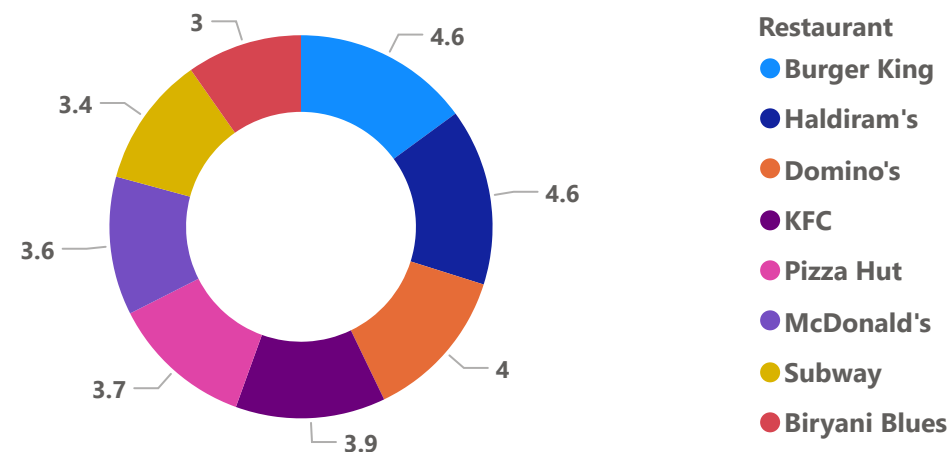
Ahmedabad	Delhi	Mumbai
Bangalore	Hyderabad	Pune
Chennai	Kolkata	

RESTAURANT VS RATING ANALYSIS

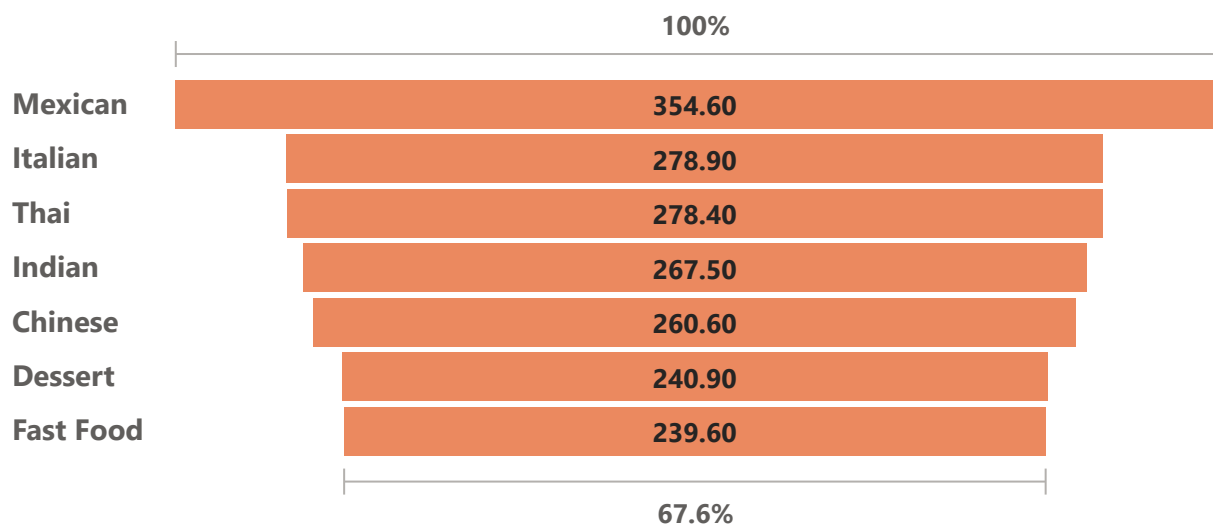
TOTAL RATING BY RESTAURANT



RESTAURANT RATING BY RESTAURANT



CUSTOMER RATING BY CUISINE



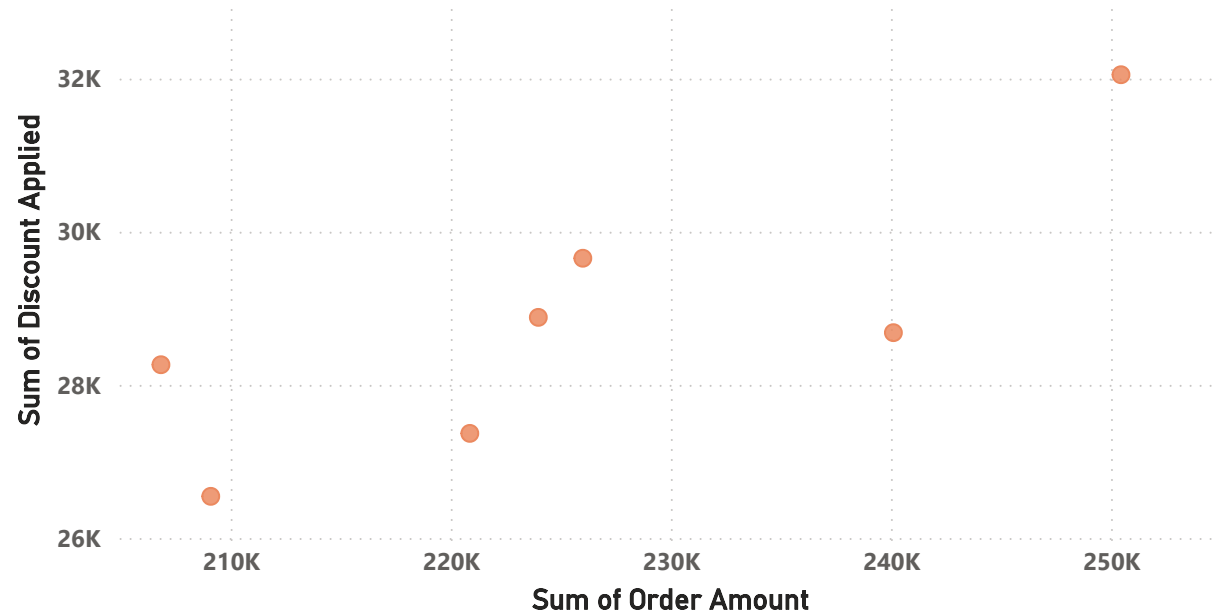
- ☐ Biryani Blues
- ☐ Burger King
- ☐ Domino's
- ☐ Haldiram's
- ☐ KFC
- ☐ McDonald's
- ☐ Pizza Hut
- ☐ Subway



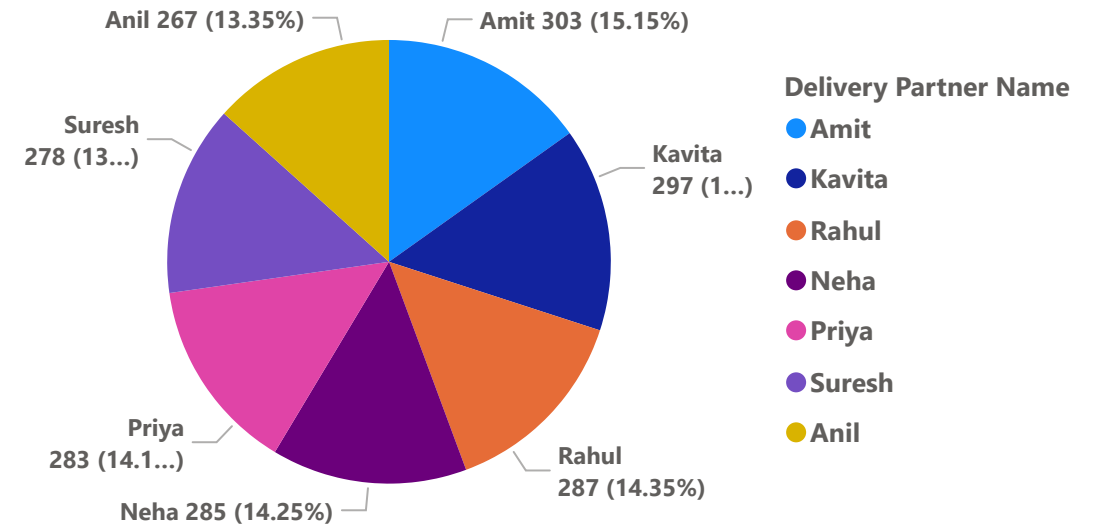
PARTNER ANALYSIS



DISCOUNT AMOUNT VS ORDER AMOUNT BY CUISINE



ORDER COUNT BY DELIVERY PARTNER



ESTIMATED TIME VS ACTUAL DELIVERY TIME BY PARTNER STATUS

24262✓
Goal: 22293 (+8.83%)

DELIVERY PARTNERS STATUS

- ☐ AVERAGE
- ☐ FAST DELIVERY



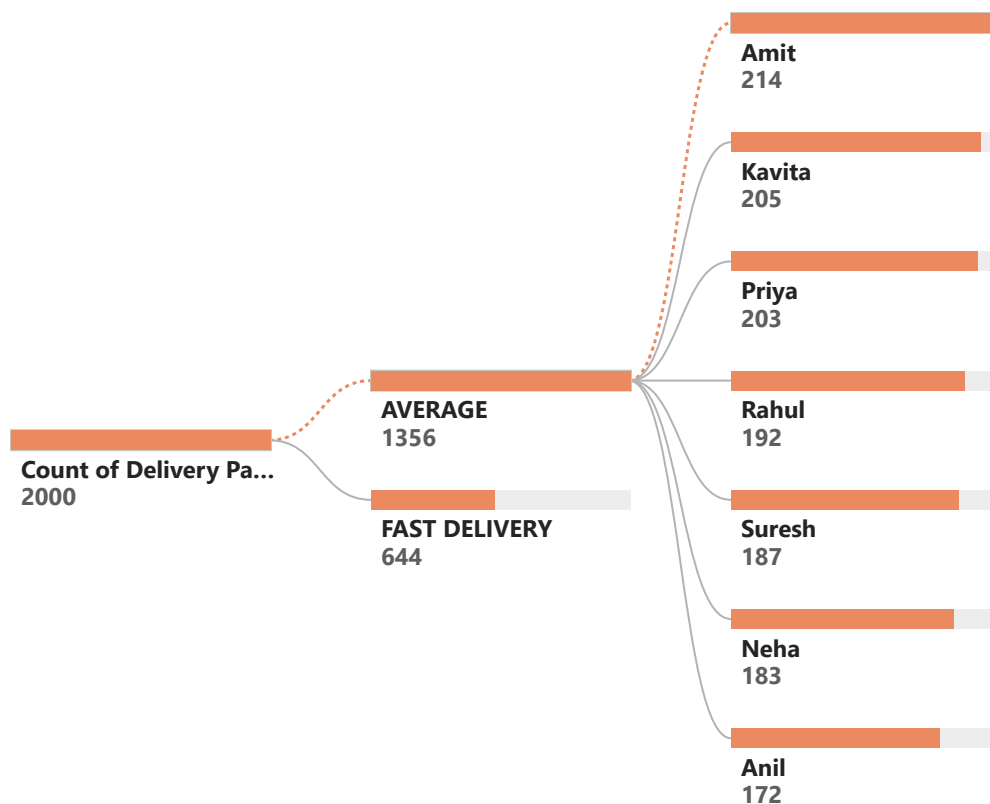
QA & DECOMPOSITION TREE



💡 delivery partn... ×

AVERAGE

💡 Delivery Partn... ×



Ask a question about your data



Try one of these to get started

show customers

count order statuses

Show all suggestions